2022

Grenada Parliamentary Elections Office

2022 General Elections Results Summary

This gives a summary of the 2022 Elections in all of the constituencies. The graphs and charts consolidate the data from the tables and the report is disaggregated by polling stations.

All data is checked and verified.





Grenada, Carriacou and Petite Martinique Statistical Report of the Parliamentary Elections Office on the

General Elections

held on Thursday, 23rd June, 2022

TABLE OF CONTENTS

Contents

| Abstract3 |
|---|
| Acknowledgement4 |
| Abbreviations5 |
| Mission6 |
| Vision6 |
| Functional Structure of the Parliamentary Elections Office6 |
| Introduction |
| Training8 |
| Legislative Amendments8 |
| Voter Education and Awareness9 |
| Polling Station Changes 10 |
| Notice of place and time of election11 |
| Nomination Day11 |
| Engagements with International Election Observers 12 |
| Special Polling Day12 |
| Court Matters |

| Election Day | 14 |
|---|------|
| Post-Election Day | 15 |
| Conclusion and Next Steps | 15 |
| Constituency of Carriacou & Petite Martinique [A] | 17 |
| Constituency of Saint Andrew South East [B] | 22 |
| Constituency of Saint Andrew South West [C] | 27 |
| Constituency of Saint Andrew North East [D] | 33 |
| Constituency of Saint Andrew North West [E] | 38 |
| Constituency of Saint David [F] | 43 |
| Constituency of Town of Saint George [G] | 51 |
| Constituency of Saint George North East (H) | |
| Constituency of Saint George North West [J] | |
| Constituency of Saint George South East [K] | 67 |
| Constituency of Saint George South [L] | |
| Constituency of Saint John [M] | 82 |
| Constituency of Saint Mark [N] | |
| Constituency of Saint Patrick East [P] | |
| Constituency of Saint Patrick West [R] | 96 |
| Appendix A | 102 |
| Returning Officers, Office Locations and Telephone Numbers | |
| Returning Officers, Office Locations and Telephone Numbers | 103 |
| Appendix B | |
| List of Polling Divisions, Polling Station, Presiding Officers and Poll Clerk | 104 |
| Appendix C | 11.4 |
| Nomination Day Report | = |
| Demographic Analysis | • |
| Demographic Analysis | 110 |
| Appendix E | |
| Expenditure Report for General Elections 2022 | 118 |

Abstract

This report seeks to provide a detailed understanding of Grenada's electoral process pursuant to the Grenada Constitution Order 1973 and the Representation of the People Act (RPA), Cap. 268A in the execution of the general election of June 23rd, 2022. The referenced legislations serve as the blueprint for ensuring free and fair elections, which is fundamental to our democratic process.

The Parliamentary Elections Office (PEO) usually consolidates its preparation for the holding of general elections approximately eighteen (18) months prior to the constitutionally due date for returning to the polls. The announcement of the June 23rd, 2022 general election meant that the referenced preparatory phase was slightly disrupted and as such the PEO had to expedite its preparation; thus averting any possible breaches of the legislation.

Many electors cited the early return to the polls as one that thwarted the electoral process. Despite the RPA allows for continuous registration, it was felt that some prospective electors were not allowed sufficient time to get registered, thus hindering their participation in the election. Advocates viewed this as unconstitutional and challenged its constitutionality in court. Moreover, the treatment of the expired voter identification card was another major issue as the RPA is void of a concise approach in addressing this concern.

During the electoral cycle under review the PEO attended to the concerns of major stakeholder groupings. There were limitations to adequately addressing some of the concerns, which require certain amendments to the RPA and Constitution. Subsequently, stakeholders sought redress through the court.

It is believed that the major concerns inhibiting the electoral process can be best addressed through constitution and electoral reform. These legislative changes will provide the regulatory framework for a seamless process of voter registration without compromising the integrity of the voters' register. However, the requisite changes desired for addressing our electoral concerns will require a high level of political maturity and quality investment.

Despite the concerns underscored, the 2022 general election was conducted well within the confines of the legislative framework governing our electoral process and was very peaceful.

Acknowledgement

The PEO owes much gratitude to a number of organizations and individuals for their selfless assistance in the execution of the June 23rd, 2022 general election. The successful execution of this process is inherent on the assimilation of individual integrity into a system that epitomizes professionalism and trust. The attainment of this feat requires coordination at the individual and organization levels as such garnering the requisite commitment is essential. Moreover, the PEO salutes the partnership exuded throughout the process, which embodied a people who value the democratic process. Consequently, the PEO is indebted to the following:

- Commissioner Edvin Martin and officers of the Royal Grenada Police Force (RGPF) for their unwavering commitment in ensuring the process was safe and secured.
- The staff at the Government Printery for the level of professionalism and commitment exhibited and the delivery of quality service.
- The International Observers from the Organization of American States (OAS) and the Caribbean Community (CARICOM) for their expert guidance and suggestions
- The political parties and candidates for their participation and observing the rule of law throughout the process.
- The members of the Grouping of Civil Society Organizations (CSOs) for their continued agitation toward the improvement of the electoral process.
- The members of the media for their role in sensitizing the public throughout the electoral cycle.
- The poll workers: Returning/Registration Officers, Election Clerks, Assistant Registration Officers, Presiding Officers, Poll Clerks and Marshals for their dedication and exemplary service.
- The electorate for adhering to the rule of law, thus ensuring a very peaceful process.

Special commendation is extended to the entire staff at the PEO, Central Office for your dedicated service throughout the process. Your level of professionalism, commitment, problem solving skills and quality service delivery were unmatched and augur well for garnering confidence and trust in the electoral process. You are saluted for a job well done.

Moreover, the office wishes to recognize God's continued guidance and protection on the nation especially during the electoral process.

Elvis Morain (Mr.) Supervisor of Elections

Abbreviations

Representation of the People Act – RPA

Parliamentary Elections Office - PEO

Supervisor of Elections - SOE

Assistant Supervisor of Elections - ASOE

Registration Officer – RO

Assistant Registration Officer – ARO

Organization of American States - OAS

The Caribbean Community- CARICOM

Caribbean Secondary Education Certificate - CSEC

Caribbean Advance Proficiency Examination - CAPE

The National Democratic Congress - NDC

The New National Party - NNP

The Grenada United Labour Party - GULP

The Independent Freedom Party – IFP

The Grenada Renaissance Party - GRP

Public Service Announcement - PSA

Grouping of Civil Society Organizations - CSOs

The Government Information Service - GIS

Information and Communication Technology - ICT

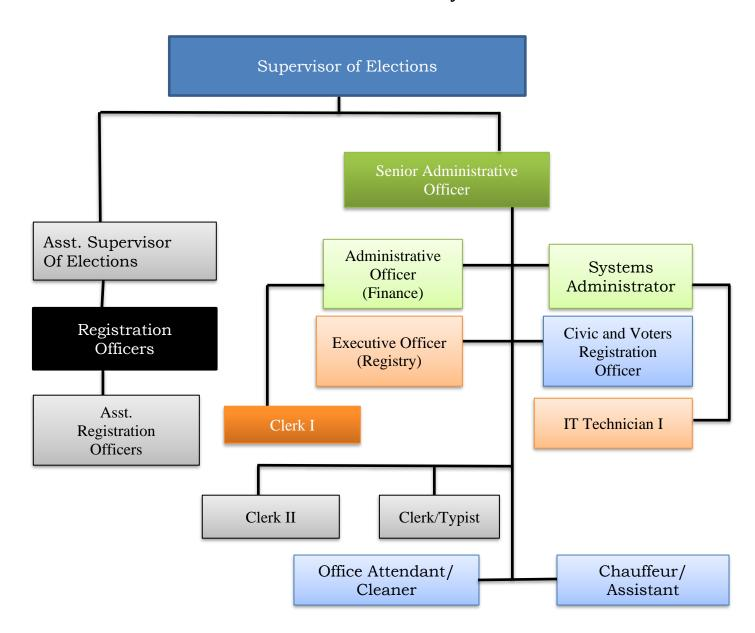
Mission

To continuously register all eligible persons to vote, produce voters' identification cards, publish the list of Electors and to conduct Elections in accordance with Legislation.

Vision

The Parliamentary Elections Office envisions a transparent and impartial electoral process in accordance with the Constitution Order of Grenada and the Representation of the People Act and Amendments.

Functional Structure of the Parliamentary Elections Office



Introduction

General election in Grenada was constitutionally due in 2023. As customary, the Parliamentary Elections Office (PEO) commences general preparation for elections approximately eighteen (18) months prior to this period. At the onset of the referenced period the PEO was challenged by the uncertainty brought on by the Covid-19 pandemic, which negatively impacted the replacement of expired voter identification cards. Given that the Representation of the People Act (RPA) Cap. 286A was silent in dealing with the expired voter identification card, the replacement of the expired cards was pursued as an administrative matter.

Subsequently, there was an attempt to address the issue of the expired voter identification cards by pursuing the appropriate amendments to the RPA. This process was aborted, citing insufficient time for achieving the necessary public awareness on the amendments. Hence the decision was taken to accept the expired voter identification card with the expiry date 31st January 2020 as part of the verification process for electors.

Within less than a month after the commencement of the replacement of the expired identification cards, the Assistant Supervisor of Elections (ASOE), Mrs. Venus Pierre resigned effective February 28th, 2020. Her resignation presented a major challenge for the timely processing and delivery of voter identification cards as the post remained vacant for over a year.

During this election cycle, the following officers were appointed, Supervisor of Elections, Assistant Supervisor of Elections, three Registration Officers and an Assistant Registration Officer. The PEO established a second Parliamentary Constituency Office at Perdmontemps, St. David to service the southern part of this constituency.

The management of the PEO developed a blueprint for the execution of the 2022 general elections. This plan of action incorporated the procurement of election materials and services, education and training, public relations, site visits and stakeholders' engagements. The level of preparation employed by the PEO was very instrumental in the smooth execution of the 2022 general election. Noteworthy of mention are the strategies pursued in the training of poll workers, the Public Service Announcements (PSA), and the unwavering commitment of the staff in the execution of their duties.

Overall, the PEO was very satisfied with the execution of the 2022 general election and wishes to commend the entire population for the attainment of this feat. However, the PEO's efforts to pursue genuine reform of the electoral system is to some extent constrained within the constitution.

Training

The PEO recognized that targeted training of each poll worker was instrumental in maintaining the consistency of practice in the execution of the election. The training material was developed through a PowerPoint presentation by staff at the Central Office. The initial training session was designed and delivered to poll workers of each constituency as a cohort.

The services of two (2) expert facilitators were procured, namely, Mrs. Meryl Lord and Mr. Cecil Johnson. Those facilitators were supported by dedicated officers from the Central Office. The training schedule facilitated two (2) sessions per day, which ran simultaneously led by the expert facilitators. The training sessions commenced on 3rd May, 2022 and concluded on 16th May, 2022. The initial training session for the Constituency of Carriacou and Petit Martinique was facilitated by Mr. Michael Millette, Systems Administrator attached to the Central Office.

Subsequently, each Returning Officer held training sessions to further hone the skills of their respective poll workers. There were many collaborative training sessions among the respective Returning Officers, where they utilized strategies of role play and quizzes. Mr. Glen Alexander, Returning Officer was very instrumental in facilitating training sessions for his colleagues. Additionally, many of the Returning Officers employed a training modality of train the trainers as a capacity building mechanism.

The culmination of the training exercise was delivered by Mr. Elvis Morain, Supervisor of Elections (SOE) and Mr. Michael Millette, Systems Administrator, who were ably assisted by officers from the Central Office. The facilitators made short presentations, which were followed by a question-and-answer session. These sessions were delivered from 13th June, 2022 through to 15th June, 2022 at three (3) different locations throughout the State of Grenada.

Legislative Amendments

The Representation of the People Act, Cap. 286A, was amended by the Representation of the People (Amendment) Act No. 13 of 2018. This amendment saw the insertion of the new rule "4A. Proof of ordinary residence". This amendment served to strengthen the verification process of applicants who are desirous of being electors; especially the ones requesting transfer to another constituency. The enforcement of the referenced amendment assisted in minimizing the incidence of voter padding.

Another notable amendment was sub-section (5) of section 39 of the principal act, which saw the change in nomination deposit from three hundred Eastern Caribbean Dollars (EC\$300.00) to five hundred Eastern Caribbean Dollars (EC\$500.00). The prospective candidates were also required to present to the Returning Officer an original official receipt from the treasury or revenue office

evidencing payment unlike the payment of such deposit in cash to the Returning Officer which was done previously.

Voter Education and Awareness

The issue of voter education and awareness is a critical component of the Parliamentary Elections Office's work. Consequently, the PEO's Human Resource construct underscores the need for the employment of a Civic and Voter Registration Officer to facilitate the referenced function. Mr. Ferdinand Phillip being the current holder of this position engaged the public through various media platforms. Mr. Phillip appeared on most of the popular current affairs' programmes featured on radio and television. His engagements focused on sensitization of the populace in areas of the electoral system, the amendments of the RPA, the replacement of expired voter identification cards and rights and responsibilities of stakeholders.

Mr. Phillip's work was ably supported by the Supervisor of Elections and the Systems Administrator, who appeared as panelists on many of the media conferences held by the PEO. Those media conferences dealt with concerns related to voter registration and the integrity of the process in ensuring free and fair general elections.

The website organized by the Parliamentary Elections Office www.peogrenada.org continued to be a repository for archiving documents governing Grenada's Electoral System. These documents include the RPA, Cap. 286A, and its suite of amendments, the publications of the voters list, electoral constituencies and polling divisions and Constituency Offices.

The PEO continued to employ the use of Information and Communication Technology (ICT) in its voter education and awareness efforts. The services of a digital media entity were procured in the production of a series of public service announcements for distribution on the electronic media platforms. These messages were well received, and the PEO was commended for its efforts.

Throughout the election cycle the PEO had many engagements with stakeholders. The engagements were very cordial and formed a basis for mutual exchanges on the way forward for an improved electoral system.

Moreover, the PEO through the desk of the Civic and Voter Registration Officer was instrumental in addressing the concerns of the public. Those exchanges also provided useful information for improving the office's image. Unfortunately, the onset of the Covid 19 pandemic inhibited the PEO's engagement with the schools.

Polling Station Changes

As is customary the PEO through its Registration/Returning Officers assessed the polling divisions and stations used in prior general elections to determine the suitability of these facilities for the upcoming election. The accommodation and access for people who are differently abled are key variables in asserting the suitability of these facilities.

Additionally, given that the general election was scheduled on a date, which coincided with the sitting of CAPE and CSEC examinations, alternate facilities were identified and designated as polling stations.

Having assessed all the polling stations used during the last election the following changes were facilitated for the June 23rd general election:

St. Andrew South East

- B01 St. Andrew Anglican Secondary School was replaced by Telescope Primary School
- B10 Hansel Japal's Residence was replaced by Mamma Cannes Community Centre

St. Andrew North East

• D03 – Pearl's Community Centre was replaced by Grenada Christian Academy

St. David

• F01 – Perdmontemps Health Centre was replaced by Communal Credit Union Building, Perdmontemps, St. David

Town of St. George

• G05 – St. Joseph's Convent on upper Church Street was replaced by Norton Hall, Church Street

St. George North West

• J02 - La Qua Building in Grand Mal was replaced by Pier 57 Restaurant, Grand Mal

St. George South

• L07 – Sandino Block Plant was replaced by Blessed Sacrament R. C. School

St. John

• M07 - Cocoa Grove Community Centre was replaced by Florida Government School

St. Mark

• N03 - Victoria Hotel was replaced by Victoria Child Development Centre

St. Patrick West

• R05 – Mc Donald College Secondary School was replaced by St. Patrick R. C. School.

Notice of place and time of election

Pursuant to the dissolution of Parliament on Monday 16th May 2022, Her Excellency the Governor General issued writs to fifteen (15) Returning Officers appointed under Section 29(3) of the Representation of the People Act Cap. 286A, to conduct General Elections in fifteen (15) constituencies on Thursday 23rd June 2022 in the State of Grenada. These writs were issued on Tuesday 17th May 2022 and notices of the issue of such writs were published on Wednesday 18th May 2022. Nomination day was set for Wednesday the 1st day of June 2022 at 9:00 a.m. The Special Polling Day was scheduled for Monday 20th, June 2022.

In accordance with RPA Rule 21, no registration of electors is allowed after the issuance of the writs by Her Excellency the Governor General until after the general election. Hence the final day for voter registration was Monday 16th May 2022.

Nomination Day

The process of nomination of candidates for the June 23rd, 2022 General Election was well executed in keeping with the provisions of the RPA. The Returning Officers, political parties and the independent candidate must be commended for their efforts in managing the process.

At the close of the nomination process, forty-one (41) candidates were nominated to contest the election. The National Democratic Congress (NDC) and the New National Party (NNP) nominated fifteen (15) candidates each. The Grenada United Labour Party (GULP) nominated four (4) candidates. The Grenada Renaissance Party (GRP) and the Independent Freedom Party (IFP) nominated three (3) candidates each. There was one (1) independent candidate.

The Grenada Renaissance Party (GRP) had nomination documents dropped through courier service at three (3) Parliamentary Constituency Elections Offices namely, St. John, Town of St. George and Carriacou and Petit Martinique. Unfortunately, those candidates did not satisfy the requirements for nomination.

Engagements with International Election Observers

The Caribbean Community (CARICOM) and the Organization of American States (OAS) mounted election observation missions for Grenada's General Election. The CARICOM team was headed by the Chief of Mission, Mr. John Javis, and comprised of (10) members. The OAS team was headed by the Chief of Mission, Dr. Rosina Wiltshire and comprised of fourteen (14) members, two of whom were engaged virtually.

Three (3) members of the CARICOM observation mission led by its Chief of Mission paid a courtesy call to the Supervisor of Elections, Saturday 18th June 2022. During the engagement, Mr. Javis provided a brief overview of the mission's expectations and provided expert guidance on the conduct of general elections.

Similarly, selected members of the OAS mission led by their Chief of Mission paid a courtesy call to the Supervisor of Elections. The engagement focused on the mission's expectations, and the implementation of recommendations from previous observation missions. The engagement culminated with the signing of a Memorandum of Understanding between the OAS and the PEO with respect to the mounting of the mission.

For the ensuing period, which culminated with the recounting of the ballots, both observer teams engaged with various officers involved in the electoral process. The teams commended the PEO for its preparation in the conduct of the June 23rd, 2022, general election.

Special Polling Day

In accordance with section 43 of the Representation of the People Act, Cap. 286A, Special Polling Day is the day designated for police officers to cast their ballot. Special polling stations were established in the fifteen (15) constituencies and nine hundred and fourteen (914) police officers were eligible to vote on that day. The PEO was very pleased with the execution of the special polling day.

The turnout was as follows:

| Constituency | # Registered | # Voted | % |
|-----------------------------------|--------------|---------|--------|
| Carriacou and Petit Martinique | 28 | 25 | 89.29 |
| St. Andrew South East | 55 | 48 | 87.27 |
| St. Andrew South West | 77 | 64 | 83.12 |
| St. Andrew North East | 91 | 83 | 91.21 |
| St. Andrew North West | 79 | 66 | 83.54 |
| St. David | 113 | 86 | 76.11 |
| Town of St. George | 29 | 22 | 75.86 |
| St. George North East | 75 | 61 | 81.33 |
| St. George North West | 37 | 36 | 97.30 |
| St. George South East | 35 | 31 | 88.57 |
| St. George South | 67 | 54 | 80.60 |
| St. John | 72 | 63 | 87.50 |
| St. Mark | 38 | 24 | 63.16 |
| St. Patrick East | 52 | 43 | 82.69 |
| St. Patrick West | 66 | 57 | 86.36 |
| Total | 914 | 763 | 83.48% |

Court Matters

The PEO through the Supervisor of Elections was named as one of the defendants in three (3) court matters filed in the Supreme Court of Grenada and the West Indies Associated States High Court of Justice (Civil). Those were constitutional matters brought before the court by Mr. Martin W. Edwards, Political Leader of Grenada Renaissance Party (GRP); Mr. John Rullow and Independent Caucus for Constitution Reform; Power Grenada and Grenada Empowerment Movement.

The matter filed by Mr. Edwards was heard by Her Ladyship, the Honorable Madame Justice Agnes Actie on June 21st, 2022. The matter was dismissed.

The matters filed by Mr. Rullow and the Independent Caucus for Constitution Reform, Power Grenada and Grenada Empowerment Movement were heard by His Lordship, Honorable Justice Raulston Glasgow June 22nd, 2022. Those matters were dismissed and withdrawn respectively.

Election Day

The commencement of the polls was in keeping with the provisions of the RPA. The number of eligible voters stood at eighty-seven thousand, five hundred and sixty-six (87,566). Ballots were cast throughout the State of Grenada in fifteen (15) constituencies subdivided into two hundred and eighty-five (285) polling stations and managed by six hundred and eighty-eight (688) poll workers.

The International Observation Mission teams were present throughout the State of Grenada, at random polling stations where they observed the electoral process unfolded as well as operations at the PEO, Central Office including the reporting of the results. As evident by the preliminary report of the OAS, generally there was a commendable level of satisfaction with the execution of the election.

As expected, scores of electors were present at all polling stations throughout the State to cast their ballots. Long queues were evident way into the midmorning period at most polling stations, which subsided as the day progressed. In some polling stations, electors expressed a degree of frustration with what appeared to be the tardiness of the voting process, which was in part attributed to physical and or other challenges experienced by the electors.

The PEO received calls indicating that some electors could not be found on the official register at the polling stations. Subsequently, it was determined that most of those electors showed up at the wrong polling stations, a few were omitted pursuant to the preparation for the publication of the official list and one of the individuals was not duly registered. The electors who were inadvertently omitted had their registration status rectified through the issuance of addenda to the voter register.

Throughout the day the process was relatively smooth, especially during the afternoon session. The closing of the polls was in keeping with the legislation, which allows for electors who are in line at 5 pm to cast their ballot. Nonetheless, most polling stations were not burdened with extensive queues nearing the closing of the polls, which made the process rather seamless.

The first set of preliminary election results were broadcasted at 5.39 pm and thereafter the public received the numbers seamlessly as the results of the various constituencies were delivered subject to the recount as per the legislation. Subsequently, the Supervisor of Elections was joined by the Civic and Voter Registration Officer, who communicated the preliminary results to

the Public via the Government Information Service (GIS). The preliminary results indicated that the National Democratic Congress (NDC) led by Mr. Dickon Mitchell won nine (9) of the fifteen (15) seats and the New National Party (NNP) led by Dr. Keith Mitchell won the remaining six (6) seats.

Post-Election Day

Although Friday 24th June 2022 was declared a public holiday the final count was taken on that day. The recount was conducted as per the legislation. There were a few minor changes in the preliminary numbers, which did not influence any changes in the overall outcome of the election.

A total of sixty thousand, eight hundred and fifty-three (60,853) individuals casted their ballot, which represented a voter turnout of sixty-nine point four nine percent (69.49%).

The PEO continued with its administrative processes relative to the election, the processing of all payments for goods and services, the issuance of certificates for refund of nomination deposit, communicating expression of thanks and congratulatory messages.

The PEO is also in receipt of a notice of appeal by the Appellant John Rullow, who is appealing against the judgment of the Honorable Justice Raulston Glasgow delivered on the 22nd of June 2022.

Conclusion and Next Steps

The June 23rd general election garnered much public interest from the onset of the political campaign as the main political parties engaged the populace. During this period the electorate was urged to get registered as well as to have their expired voter identification cards replaced. Consequently, the Parliamentary Constituency Elections Offices witnessed a significant increase in applications for voter registration.

The PEO sought to intensify its public awareness on the registration process as well as urged eligible voters to get registered. Through its many media engagements and Public Service Announcements (PSA), the PEO was able to assert a level of comfort among the populace as many of their queries were addressed in a timely manner.

One of the major issues that is a grave challenge to the PEO, is the lack of adequate time to process the claims and objections submitted within the timeframe provided for between the publications of the current and official lists of voters. The legislation provides for a very detailed process for adequately addressing claims and objections and given the time sensitive

processes leading up to a general election, it is practically impossible to deal with this issue as per the legislation.

Despite the challenges underscored, the PEO is satisfied that the 2022 general election was conducted within the confines of the legislation, which resulted in a seamless and peaceful process. However, the PEO believes that the following needs to be addressed within this election cycle to avert these issues before the next constitutionally due general election:

- 1. Genuine constitution and electoral reform
- 2. Procurement of an updated electronic voters' registration system
- 3. Consolidation of the amendments of the RPA
- 4. Reconstituting of the Constituency Boundaries Commission
- 5. Conduct of a national enumeration exercise
- 6. Strengthening of recruitment and selection process of poll workers
- 7. Develop a training manual for poll workers
- 8. Conduct a functional review of the Parliamentary Elections Office.

It is important that a concerted effort is made to address these issues within the first two and a half years of the election cycle to afford adequate public awareness of the changes.

Election Result Data

GRENADA GENERAL ELECTIONS 2022

Constituency of Carriacou & Petite Martinique [A]

| Polling Division A01 - Windward Medical Static Number of Registered Voters NAME OF CANDIDATES Tevin Camilloh Andrews Kindra Mathurine-Stewart Rejected Ballots Total Ballots Cast Spoilt Ballots | ON NDC NNP | PARTY | 14 | | 0 % Of Votes Cast 46.24 53.41 0.36 100.00 |
|--|------------------|-------|-----------------------|------------|--|
| Polling Division A02 - Bogles Community Cent | re | | | | |
| Number of Registered Voters | | | 393 Addendum Included | d | 1 |
| NAME OF CANDIDATES | | PARTY | VOTES | | % Of Votes Cast |
| Tevin Camilloh Andrews | NDC | | 1, | 54 | 58.11 |
| Kindra Mathurine-Stewart | NNP | | 1 | 111 | 41.89 |
| Rejected Ballots | | | | 0 | 0.00 |
| Total Ballots Cast | | | | 65 | 100.00 |
| Spoilt Ballots | | | 1 | | |
| Polling Division Ao3 (a) - Dover Government S | chool | | | | |
| Number of Registered Voters | | | 201 Addendum Included | d | 0 |
| NAME OF CANDIDATES | | PARTY | VOTES | | % Of Votes Cast |
| Tevin Camilloh Andrews | NDC | | | 55 | 39.29 |
| Kindra Mathurine-Stewart | NNP | | { | 85 | 60.71 |
| Rejected Ballots | | | | O | 0.00 |
| Total Ballots Cast | | | 14 | 10 | 100.00 |
| Spoilt Ballots | | | 0 | | |
| Polling Division | | | | | |
| Ao ₃ (b) - Dover Government S | chool | | | | |
| Number of Registered Voters | | | 211 Addendum Included | d | 0 |
| NAME OF CANDIDATES | | PARTY | VOTES | | % Of Votes Cast |
| Tevin Camilloh Andrews | NDC | | (| 95 | 62.09 |
| Kindra Mathurine-Stewart | NNP | | | 58 | 37.91 |
| Rejected Ballots | | | | O | 0.00 |
| Total Ballots Cast | | | 15 | 5 3 | 100.00 |
| Spoilt Ballots | | | 1 | | |

| - | 11. | T . | • | • | |
|-----------------|-------|--------------------|-------|--------------|----|
| ν_{Λ} | lling | 1 11 | X71 (| | n |
| 10 | шш | $\boldsymbol{\nu}$ | VI | \mathbf{n} | 11 |

| A04 - Mt. Pleasant | Government | Community | Centre |
|--------------------|------------|-----------|--------|
|--------------------|------------|-----------|--------|

| Number of Registered Voters | | 318 Addendum Included | 0 |
|-------------------------------|-------|-----------------------|-----------------|
| NAME OF CANDIDATES | PARTY | VOTES | % Of Votes Cast |
| Tevin Camilloh Andrews | NDC | 133 | 64.56 |
| Kindra Mathurine-Stewart | NNP | 73 | 35.44 |
| Rejected Ballots | | 0 | 0.00 |
| Total Ballots Cast | | 206 | 100.00 |
| Spoilt Ballots | | 1 | |

Ao5 - Top Hill Senior Citizens Home

| Number of Registered Voters | | 346 AddendumIncluded | 0 |
|-------------------------------|-------|----------------------|-----------------|
| NAME OF CANDIDATES | PARTY | VOTES | % Of Votes Cast |
| Tevin Camilloh Andrews | NDC | 115 | 48.94 |
| Kindra Mathurine-Stewart | NNP | 119 | 50.64 |
| Rejected Ballots | | 1 | 0.43 |
| Total Ballots Cast | | 235 | 100.00 |
| Spoilt Ballots | | 2 | |

Polling Division

Ao6 (a) - Hillsborough Government School

| Number of Registered Voters | | 273 AddendumIncluded | 0 |
|-------------------------------|-------|----------------------|-----------------|
| NAME OF CANDIDATES | PARTY | VOTES | % Of Votes Cast |
| Tevin Camilloh Andrews | NDC | 104 | 57.78 |
| Kindra Mathurine-Stewart | NNP | 76 | 42.22 |
| Rejected Ballots | | 0 | 0.00 |
| Total Ballots Cast | | 180 | 100.00 |
| Spoilt Ballots | | 2 | |

Polling Division

Ao6 (b) - Hillsborough Government School

| Number of Registered Voters | 27 | 73 Addendum Included | 0 |
|-------------------------------|-------|----------------------|-----------------|
| NAME OF CANDIDATES | PARTY | VOTES | % Of Votes Cast |
| Tevin Camilloh Andrews | NDC | 146 | 71.92 |
| Kindra Mathurine-Stewart | NNP | 57 | 28.08 |
| Rejected Ballots | | 0 | 0.00 |
| Total Ballots Cast | | 203 | 100.00 |

Spoilt Ballots O

| Polling Division A07 - Hillsborough Police Number of Registered Voters NAME OF CANDIDATES Tevin Camilloh Andrews Kindra Mathurine-Stewart Rejected Ballots Total Ballots Cast Spoilt Ballots | PARTY NDC NNP | Police Included 297 Addendum Included VOTES 94 103 2 199 | 28 0 % Of Votes Cast 47.24 51.76 1.01 100.00 |
|--|---------------------|--|---|
| Polling Division Ao8 (a) - TAMCC Campus, Bru Number of Registered Voters NAME OF CANDIDATES Tevin Camilloh Andrews Kindra Mathurine-Stewart Rejected Ballots Total Ballots Cast Spoilt Ballots | PARTY NDC NNP | 218 AddendumIncluded VOTES 71 73 2 146 | 0 % Of Votes Cast 48.63 50.00 1.37 100.00 |
| Polling Division Ao8 (b) - TAMCC Campus, Bru Number of Registered Voters NAME OF CANDIDATES Tevin Camilloh Andrews Kindra Mathurine-Stewart Rejected Ballots Total Ballots Cast Spoilt Ballots | PARTY NDC NNP | 282 AddendumIncluded VOTES 87 105 1 193 | 2 % Of Votes Cast 45.08 54.40 0.52 100.00 |
| Polling Division Ao9 (a) - L'Esterre R.C. School Number of Registered Voters NAME OF CANDIDATES Tevin Camilloh Andrews Kindra Mathurine-Stewart Rejected Ballots Total Ballots Cast Spoilt Ballots | PARTY NDC NNP | 422 AddendumIncluded VOTES 168 135 1 304 | 0 % Of Votes Cast 55.26 44.41 0.33 100.00 |

| Polling Division | | | |
|-------------------------------|--------------|-----------------------|-----------------|
| A09 (b) - L'Esterre R.C. Scho | ool | | |
| Number of Registered Voters | | 431 Addendum Included | 0 |
| NAME OF CANDIDATES | PARTY | VOTES | % Of Votes Cast |
| Tevin Camilloh Andrews | NDC | 156 | 50.98 |
| Kindra Mathurine-Stewart | NNP | 148 | 48.37 |
| Rejected Ballots | | 2 | 0.65 |
| Total Ballots Cast | | 306 | 100.00 |
| Spoilt Ballots | | 1 | |
| Polling Division | | | |
| A10 (a) - Harvey Vale Govern | nment School | | |
| Number of Registered Voters | | 395 Addendum Included | 0 |
| NAME OF CANDIDATES | PARTY | VOTES | % Of Votes Cast |
| Tevin Camilloh Andrews | NDC | 147 | 55.47 |
| Kindra Mathurine-Stewart | NNP | 118 | 44.53 |
| Rejected Ballots | | 0 | 0.00 |
| Total Ballots Cast | | 265 | 100.00 |
| Spoilt Ballots | | 0 | |
| Polling Division | | | |
| A10 (b) - Harvey Vale Govern | nment School | | |
| Number of Registered Voters | | 400 AddendumIncluded | 1 |
| NAME OF CANDIDATES | PARTY | VOTES | % Of Votes Cast |
| Tevin Camilloh Andrews | NDC | 107 | 40.68 |
| Kindra Mathurine-Stewart | NNP | 154 | 58.56 |
| Rejected Ballots | | 2 | 0.76 |
| Total Ballots Cast | | 263 | 100.00 |
| Spoilt Ballots | | 0 | |
| Polling Division | | | |
| A11 (a) - Petite Martinique R | .C. School | | |
| Number of Registered Voters | | 335 AddendumIncluded | 1 |

| Number of Registered Voters | | 335 AddendumIncluded | 1 |
|-------------------------------|-------|----------------------|-----------------|
| NAME OF CANDIDATES | PARTY | VOTES | % Of Votes Cast |
| Tevin Camilloh Andrews | NDC | 88 | 36.97 |
| Kindra Mathurine-Stewart | NNP | 146 | 61.34 |
| Rejected Ballots | | 4 | 1.68 |
| Total Ballots Cast | | 238 | 100.00 |
| Spoilt Rallots | | 2 | |

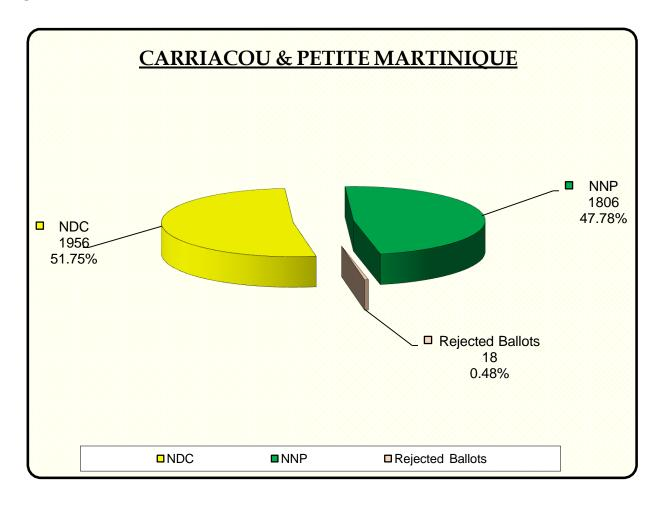
Spoilt Ballots

A11 (b) - Petite Martinique R.C. School

| Number of Registered Voters | 26 | 8 Addendum Included | 0 |
|-------------------------------|-------|---------------------|-----------------|
| NAME OF CANDIDATES | PARTY | VOTES | % Of Votes Cast |
| Tevin Camilloh Andrews | NDC | 107 | 52.20 |
| Kindra Mathurine-Stewart | NNP | 96 | 46.83 |
| Rejected Ballots | | 2 | 0.98 |
| Total Ballots Cast | | 205 | 100.00 |
| Spoilt Ballots | | 0 | |

Constituency of Carriacou & Petite Martinique [A]

| Polling Divisions A01 -A11 | | Police Included | 28 |
|-------------------------------|------------------|---------------------|-----------------|
| Number of Registered Voters | 5448 | 8 Addendum Included | 3 |
| NAME OF CANDIDATES | PARTY | VOTES | % Of Votes Cast |
| Tevin Camilloh Andrews | NDC | 1956 | 51.75 |
| Kindra Mathurine-Stewart | NNP | 1806 | 47.78 |
| | Rejected Ballots | 18 | 0.48 |
| Total Ballots Cast | | 3780 | 100.00 |
| Spoilt Ballots | 11 | 1 | |



GRENADA GENERAL ELECTIONS 2022

Constituency of Saint Andrew South East [B]

| - | 11. | • | • • |
|----|--------|-------|-------|
| UΛ | 11110 | 1 1 7 | ICION |
| ГО | 111112 | 1717 | ision |
| | | | |

| Bo1 (a) - St. Andrew's Anglican Secondary School | Bo1 (a) - St. | . Andrew's A | Anglican (| Secondar | v School |
|--|---------------|--------------|------------|----------|----------|
|--|---------------|--------------|------------|----------|----------|

| Number of Registered Voters | | 416 Addendum I | ncluded | 0 |
|-----------------------------|--------|----------------|---------|-----------------|
| NAME OF CANDIDATES | PARTY | VOTES | | % Of Votes Cast |
| David Andrew | N.D.C. | | 146 | 49.83 |
| Emmalin Pierre | N.N.P. | | 146 | 49.83 |
| Rejected Ballots | | | 1 | 0.34 |
| Total Ballots Cast | | | 293 | 100.00 |
| Spoilt Ballots | | 2 | | |

Polling Division

Bo1 (b) - St. Andrew's Anglican Secondary School

| ` ' | • | | | |
|-----------------------------|--------|-----------------|--------|-----------------|
| Number of Registered Voters | | 405 Addendum In | cluded | 1 |
| NAME OF CANDIDATES | PARTY | VOTES | 9 | 6 Of Votes Cast |
| David Andrew | N.D.C. | | 127 | 42.91 |
| Emmalin Pierre | N.N.P. | | 166 | 56.08 |
| Rejected Ballots | | | 3 | 1.01 |
| Total Ballots Cast | | | 296 | 100.00 |
| Spoilt Ballots | | 1 | | |

Polling Division

Bo1 (c) - St. Andrew's Anglican Secondary School

| Number of Registered Voters | · | 417 Addendum I | ncluded | 1 |
|-----------------------------|--------|----------------|---------|-----------------|
| NAME OF CANDIDATES | PARTY | VOTES | | % Of Votes Cast |
| David Andrew | N.D.C. | | 128 | 47.06 |
| Emmalin Pierre | N.N.P. | | 142 | 52.21 |
| Rejected Ballots | | | 2 | 0.74 |
| Total Ballots Cast | | | 272 | 100.00 |
| Spoilt Ballots | | 0 | | |

Polling Division

| Bo2 (a) - St. Andrew Anglican | Primary School | Police Included | | 55 |
|-------------------------------|----------------|-----------------------|-----|-----------------|
| Number of Registered Voters | | 325 Addendum Included | i | 0 |
| NAME OF CANDIDATES | PARTY | VOTES | | % Of Votes Cast |
| David Andrew | N.D.C. | | 117 | 50.87 |
| Emmalin Pierre | N.N.P. | 1 | 108 | 46.96 |
| Rejected Ballots | | | 5 | 2.17 |
| Total Ballots Cast | | 2 | 230 | 100.00 |
| Spoilt Ballots | | 1 | | |

| Polling Division | | | |
|--|---|-----------------------------|-----------------|
| B02 (b) - St. Andrew Anglican I | Primary School | | |
| Number of Registered Voters | | 276 Addendum Included | 0 |
| NAME OF CANDIDATES | PARTY | VOTES | % Of Votes Cast |
| David Andrew | N.D.C. | 101 | 54.59 |
| Emmalin Pierre | N.N.P. | 83 | 44.86 |
| Rejected Ballots | | 1 | 0.54 |
| Total Ballots Cast | | 185 | 100.00 |
| Spoilt Ballots | | 1 | |
| Polling Division | | | |
| Bo3 - R & J's Sports Bar, Soubi | se | | |
| Number of Registered Voters | | 341 Addendum Included | 1 |
| NAME OF CANDIDATES | PARTY | VOTES | % Of Votes Cast |
| David Andrew | N.D.C. | 110 | 46.22 |
| Emmalin Pierre | N.N.P. | 126 | 52.94 |
| Rejected Ballots | | 2 | 0.84 |
| Total Ballots Cast | | 238 | 100.00 |
| Spoilt Ballots | | 3 | |
| Polling Division | | | |
| Polling Division Bo4 - Post Royal Pre-School | | | |
| Number of Registered Voters | | 268 Addendum Included | 1 |
| NAME OF CANDIDATES | PARTY | VOTES | % Of Votes Cast |
| David Andrew | N.D.C. | 79 | 42.25 |
| Emmalin Pierre | N.N.P. | 107 | 57.22 |
| Rejected Ballots | - · · · · · · · · · · · · · · · · · · · | 1 | 0.53 |
| Total Ballots Cast | | 187 | 100.00 |
| Spoilt Ballots | | 0 | |
| Polling Division | | | |
| Polling Division | | | |
| Bo5 - Marquis Pre-School Number of Registered Voters | | 407 Addondum Included | 0 |
| NAME OF CANDIDATES | PARTY | 427 Addendum Included VOTES | % Of Votes Cast |
| David Andrew | N.D.C. | VOTES 154 | 47.53 |
| Emmalin Pierre | N.N.P. | 168 | 51.85 |
| | T401101 . | 100 | 31.00 |

Rejected Ballots

Spoilt Ballots

Total Ballots Cast

0.62

100.00

2

324

0

| Polling Division | Polling | g Div | ision |
|-------------------------|---------|-------|-------|
|-------------------------|---------|-------|-------|

| Bo6 (a) - St. | Giles Anglican | School |
|---------------|-----------------------|---------------|
|---------------|-----------------------|---------------|

| Number of Registered Voters | 31 | 3 Addendum Included | 0 |
|-----------------------------|--------|---------------------|-----------------|
| NAME OF CANDIDATES | PARTY | VOTES | % Of Votes Cast |
| David Andrew | N.D.C. | 122 | 52.81 |
| Emmalin Pierre | N.N.P. | 109 | 47.19 |
| Rejected Ballots | | 0 | 0.00 |
| Total Ballots Cast | | 231 | 100.00 |
| Spoilt Ballots | | 0 | |

Polling Division Bo6 (b) - St. Giles Anglican School

| Number of Registered Voters | 32 | 4 Addendum Included | 0 |
|-----------------------------|--------|---------------------|-----------------|
| NAME OF CANDIDATES | PARTY | VOTES | % Of Votes Cast |
| David Andrew | N.D.C. | 125 | 52.97 |
| Emmalin Pierre | N.N.P. | 111 | 47.03 |
| Rejected Ballots | | 0 | 0.00 |
| Total Ballots Cast | | 236 | 100.00 |
| C TIP II . | | | |

 $Spoilt\,Ballots$ o

Polling Division Bo7 (a) - Grenada Baptist Church

| Number of Registered Voters | 219 | Addendum Included | 0 |
|-----------------------------|--------|-------------------|-----------------|
| NAME OF CANDIDATES | PARTY | VOTES | % Of Votes Cast |
| David Andrew | N.D.C. | 59 | 38.31 |
| Emmalin Pierre | N.N.P. | 95 | 61.69 |
| Rejected Ballots | | 0 | 0.00 |
| Total Ballots Cast | | 154 | 100.00 |
| Cnoilt Pallota | 0 | • | |

Spoilt Ballots 0

Polling Division Bo7 (b) - Grenada Baptist Church Number of Registered Voters

| Number of Registered Voters | | 226 Addendum Included | 0 |
|-----------------------------|--------|-----------------------|-----------------|
| NAME OF CANDIDATES | PARTY | VOTES | % Of Votes Cast |
| David Andrew | N.D.C. | 61 | 34.86 |
| Emmalin Pierre | N.N.P. | 114 | 65.14 |
| Rejected Ballots | | 0 | 0.00 |
| Total Ballots Cast | | 175 | 100.00 |
| G 11 D 11 . | | | |

Spoilt Ballots 0

| T | | т. | | • |
|----------|-------|----------------|-------|-----|
| PAI | ling | I Dix | 71 C1 | nn |
| T OI | 21115 | $\nu_{\rm II}$ | | UII |

| Bo8 - Crochu | R.C. | School |
|--------------|------|--------|
|--------------|------|--------|

| Number of Registered Voters | | 232 Addendum Included | l | 0 |
|-----------------------------|--------|-----------------------|-----|-----------------|
| NAME OF CANDIDATES | PARTY | VOTES | | % Of Votes Cast |
| David Andrew | N.D.C. | | 63 | 35.20 |
| Emmalin Pierre | N.N.P. | 1 | 116 | 64.80 |
| Rejected Ballots | | | 0 | 0.00 |
| Total Ballots Cast | | • | 179 | 100.00 |
| Spoilt Ballots | | 0 | | |

Bo9 (a) - Crochu Skills Training Centre

| Number of Registered Voters | | 241 Addendum Included | 0 |
|-----------------------------|--------|-----------------------|-----------------|
| NAME OF CANDIDATES | PARTY | VOTES | % Of Votes Cast |
| David Andrew | N.D.C. | | 93 53.45 |
| Emmalin Pierre | N.N.P. | | 79 45.40 |
| Rejected Ballots | | | 2 1.15 |
| Total Ballots Cast | | 17 | 74 100.00 |
| Spoilt Ballots | | 0 | |

Polling Division

Bo9 (b) - Crochu Skills Training Centre

| Number of Registered Voters | | 242 Addendum Included | 1 |
|-----------------------------|--------|-----------------------|-----------------|
| NAME OF CANDIDATES | PARTY | VOTES | % Of Votes Cast |
| David Andrew | N.D.C. | 9 | 5 49.74 |
| Emmalin Pierre | N.N.P. | 9 | 6 50.26 |
| Rejected Ballots | | | 0.00 |
| Total Ballots Cast | | 19 | 1 100.00 |
| Spoilt Ballots | | 1 | |

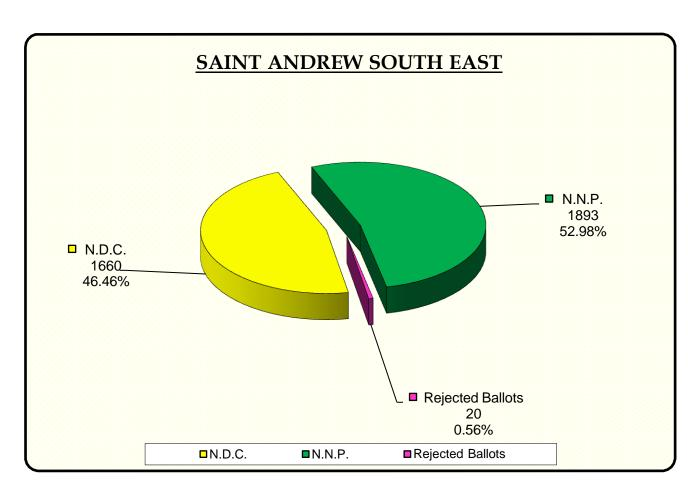
Polling Division

B10 - Hansel Japal's (Down Stairs), Mamma Cannes

| Number of Registered Voters | ,, | 256 Addendum Included | 0 |
|-----------------------------|--------|-----------------------|-----------------|
| NAME OF CANDIDATES | PARTY | VOTES | % Of Votes Cast |
| David Andrew | N.D.C. | 80 | 38.46 |
| Emmalin Pierre | N.N.P. | 127 | 61.06 |
| Rejected Ballots | | 1 | 0.48 |
| Total Ballots Cast | | 208 | 100.00 |
| Spoilt Ballots | | 1 | |

Constituency of Saint Andrew South East [B]

| Polling Divisions Bo1 - B10 | | Police Included | 55 |
|-----------------------------|------------------|------------------------|-----------------|
| Number of Registered Voters | | 4928 Addendum Included | 5 |
| NAME OF CANDIDATES | PARTY | VOTES | % Of Votes Cast |
| David Andrew | N.D.C. | 1660 | 46.46 |
| Emmalin Pierre | N.N.P. | 1893 | 52.98 |
| | Rejected Ballots | 20 | 0.56 |
| Total Ballots Cast | | 3573 | 100.00 |
| Spoilt Ballots | | 10 | |



GRENADA GENERAL ELECTIONS 2022

Constituency of Saint Andrew South West [C]

| Polling Division | |
|-------------------------|--|
|-------------------------|--|

| Number of Registered Voters | 223 A | Addendum Included | 0 |
|-----------------------------|--------|-------------------|-----------------|
| NAME OF CANDIDATES | PARTY | VOTES | % Of Votes Cast |
| Lennox John Andrews | N.D.C. | 76 | 56.30 |
| Yolande Bain-Horsford | N.N.P. | 58 | 42.96 |
| Rejected Ballots | | 1 | 0.74 |
| Total Ballots Cast | | 135 | 100.00 |
| Spoilt Ballots o | 0 | | |

Polling Division

Co2- Munich R.C. School (downstairs)

| Number of Registered Voters | 114 | Addendum Included | 0 |
|-----------------------------|--------|-------------------|-----------------|
| NAME OF CANDIDATES | PARTY | VOTES | % Of Votes Cast |
| Lennox John Andrews | N.D.C. | 46 | 55.42 |
| Yolande Bain-Horsford | N.N.P. | 37 | 44.58 |
| Rejected Ballots | | 0 | 0.00 |
| Total Ballots Cast | | 83 | 100.00 |
| Spoilt Ballots o | 0 | | |

Polling Division

Co₃- Mt. Carmel Medical Station

| Number of Registered Voters | 224 A | Addendum Included | 0 |
|------------------------------|--------------|-------------------|------------------|
| NAME OF CANDIDATES | PARTY | VOTES | % Of -Votes Cast |
| Lennox John Andrews | N.D.C. | 105 | 61.40 |
| Yolande Bain-Horsford | N.N.P. | 66 | 38.60 |
| Rejected Ballots | | 0 | 0.00 |
| Total Ballots Cast | | 171 | 100.00 |
| Spoilt Ballots o | 0 | | |

Polling Division

Co4-Walker Church of God

| Number of Registered Voters | 172 A | Addendum Included | 0 |
|------------------------------|--------|-------------------|-----------------|
| NAME OF CANDIDATES | PARTY | VOTES | % Of Votes Cast |
| Lennox John Andrews | N.D.C. | 57 | 40.43 |
| Yolande Bain-Horsford | N.N.P. | 83 | 58.87 |
| Rejected Ballots | | 1 | 0.71 |
| Total Ballots Cast | | 141 | 100.00 |
| Spoilt Ballots o | 0 | | |

Co₅- Mr. Cuthbert Alexis' Shop, Richmond

| Number of Registered Voters | 278 A | Addendum Included | 0 |
|------------------------------|--------|-------------------|-----------------|
| NAME OF CANDIDATES | PARTY | VOTES | % Of Votes Cast |
| Lennox John Andrews | N.D.C. | 109 | 52.91 |
| Yolande Bain-Horsford | N.N.P. | 95 | 46.12 |
| Rejected Ballots | | 2 | 0.97 |
| Total Ballots Cast | | 206 | 100.00 |
| Spoilt Ballots o | 0 | | |

Polling Division

Co6-Union Community Centre

| Number of Registered Voters | 267 A | Addendum Included | 0 |
|-----------------------------|--------|-------------------|-----------------|
| NAME OF CANDIDATES | PARTY | VOTES | % Of Votes Cast |
| Lennox John Andrews | N.D.C. | 85 | 45.45 |
| Yolande Bain-Horsford | N.N.P. | 102 | 54.55 |
| Rejected Ballots | | 0 | 0.00 |
| Total Ballots Cast | | 187 | 100.00 |
| Spoilt Ballots o | 0 | | |

Polling Division

Co7 (a)-Grenville Pre-Primary School, Cook Hill Road (upstairs) Police Included

| Number of Registered Voters | 458 A | Addendum Included | 0 |
|------------------------------|--------|-------------------|-----------------|
| NAME OF CANDIDATES | PARTY | VOTES | % Of Votes Cast |
| Lennox John Andrews | N.D.C. | 173 | 53.40 |
| Yolande Bain-Horsford | N.N.P. | 151 | 46.60 |
| Rejected Ballots | | 0 | 0.00 |
| Total Ballots Cast | | 324 | 100.00 |
| Spoilt Ballots o | 0 | | |

Polling Division

Co7 (b) Grenville Pre-Primary School, Cook Hill Road (upstairs)

| Number of Registered Voters | 386 | Addendum Included | 0 |
|-----------------------------|--------|-------------------|-----------------|
| NAME OF CANDIDATES | PARTY | VOTES | % Of Votes Cast |
| Lennox John Andrews | N.D.C. | 128 | 45.71 |
| Yolande Bain-Horsford | N.N.P. | 151 | 53.93 |
| Rejected Ballots | | 1 | 0.36 |
| Total Ballots Cast | | 280 | 100.00 |
| Spoilt Ballots o | 0 | | |

Co8 (a) Harford Village Community Centre (upstairs)

| Number of Registered Voters | 243 / | Addendum Included | 0 |
|------------------------------|--------|-------------------|-----------------|
| NAME OF CANDIDATES | PARTY | VOTES | % Of Votes Cast |
| Lennox John Andrews | N.D.C. | 109 | 64.88 |
| Yolande Bain-Horsford | N.N.P. | 59 | 35.12 |
| Rejected Ballots | | 0 | 0.00 |
| Total Ballots Cast | | 168 | 100.00 |
| Spoilt Ballots o | 0 | | |

Polling Division

Co8 (b)- Harford Village Community Centre (upstairs)

| Number of Registered Voters | 227 | Addendum Included | 0 |
|-----------------------------|--------|-------------------|-----------------|
| NAME OF CANDIDATES | PARTY | VOTES | % Of Votes Cast |
| Lennox John Andrews | N.D.C. | 97 | 60.63 |
| Yolande Bain-Horsford | N.N.P. | 61 | 38.13 |
| Rejected Ballots | | 2 | 1.25 |
| Total Ballots Cast | | 160 | 100.00 |
| Spoilt Ballots o | 0 | | |

Polling Division

Coo (a)- Grand Bras Health Centre

| Number of Registered Voters | 283 A | ddendum Included | 0 |
|-----------------------------|--------|------------------|-----------------|
| NAME OF CANDIDATES | PARTY | VOTES | % Of Votes Cast |
| Lennox John Andrews | N.D.C. | 131 | 64.53 |
| Yolande Bain-Horsford | N.N.P. | 69 | 33.99 |
| Rejected Ballots | | 3 | 1.48 |
| Total Ballots Cast | | 203 | 100.00 |
| Spoilt Ballots o | 0 | | |
| | | | |

Polling Division

Co₉ (b)- Grand Bras Health Centre

| 295 | Addendum Included | 0 |
|--------|---------------------|-------------------------------------|
| PARTY | VOTES | % Of Votes Cast |
| N.D.C. | 160 | 76.92 |
| N.N.P. | 48 | 23.08 |
| | 0 | 0.00 |
| | 208 | 100.00 |
| 0 | | |
| | PARTY N.D.C. N.N.P. | N.D.C. 160 N.N.P. 48 0 208 |

| Polling 1 | Division |
|-----------|----------|
|-----------|----------|

| C10 (a)- | Forde | Pre-Primary | School |
|----------|-------|--------------------|--------|
|----------|-------|--------------------|--------|

| Number of Registered Voters | 262 A | Addendum Included | 0 |
|------------------------------|--------|-------------------|-----------------|
| NAME OF CANDIDATES | PARTY | VOTES | % Of Votes Cast |
| Lennox John Andrews | N.D.C. | 105 | 56.45 |
| Yolande Bain-Horsford | N.N.P. | 77 | 41.40 |
| Rejected Ballots | | 4 | 2.15 |
| Total Ballots Cast | | 186 | 100.00 |
| Spoilt Ballots o | 0 | | |

C10 (b)- Forde Pre-Primary School

| Number of Registered Voters | 265 A | ddendum Included | 0 |
|------------------------------|--------|------------------|-----------------|
| NAME OF CANDIDATES | PARTY | VOTES | % Of Votes Cast |
| Lennox John Andrews | N.D.C. | 109 | 57.98 |
| Yolande Bain-Horsford | N.N.P. | 78 | 41.49 |
| Rejected Ballots | | 1 | 0.53 |
| Total Ballots Cast | | 188 | 100.00 |
| SpoiltBallots o | 0 | | |

Polling Division

C11 (a)- Grenville Secondary School

| Number of Registered Voters | 242 / | Addendum Included | 0 |
|-----------------------------|--------|-------------------|-----------------|
| NAME OF CANDIDATES | PARTY | VOTES | % Of Votes Cast |
| Lennox John Andrews | N.D.C. | 85 | 53.46 |
| Yolande Bain-Horsford | N.N.P. | 72 | 45.28 |
| Rejected Ballots | | 2 | 1.26 |
| Total Ballots Cast | | 159 | 100.00 |
| Spoilt Ballots o | 0 | | |

Polling Division

C11 (b)- Grenville Secondary School

| Number of Registered Voters | 249 A | Addendum Included | 0 |
|-----------------------------|--------|-------------------|-----------------|
| NAME OF CANDIDATES | PARTY | VOTES | % Of Votes Cast |
| Lennox John Andrews | N.D.C. | 90 | 53.25 |
| Yolande Bain-Horsford | N.N.P. | 79 | 46.75 |
| Rejected Ballots | | 0 | 0.00 |
| Total Ballots Cast | | 169 | 100.00 |
| Spoilt Ballots o | 0 | | |

30

| T 1 | | ъ. | • | • | |
|-----|------|--------------------|-----|--------|---|
| PΛI | ling | 1)17 | 71 | 21AT | ı |
| 1 0 | | $\boldsymbol{\nu}$ | V 1 | JI (JI | L |

| C12- Holy Innoces | ts Anglican | School |
|-------------------|-------------|--------|
|-------------------|-------------|--------|

| Number of Registered Voters | 342 / | Addendum Included | 0 |
|------------------------------|--------|-------------------|-----------------|
| NAME OF CANDIDATES | PARTY | VOTES | % Of Votes Cast |
| Lennox John Andrews | N.D.C. | 123 | 53.25 |
| Yolande Bain-Horsford | N.N.P. | 108 | 46.75 |
| Rejected Ballots | | 0 | 0.00 |
| Total Ballots Cast | | 231 | 100.00 |
| Spoilt Ballots o | 0 | | |

C13 (a)- St. James Community Centre

| Number of Registered Voters | 196 | 6 Addendum Included | 0 |
|-----------------------------|--------|---------------------|-----------------|
| NAME OF CANDIDATES | PARTY | VOTES | % Of Votes Cast |
| Lennox John Andrews | N.D.C. | 76 | 50.33 |
| Yolande Bain-Horsford | N.N.P. | 75 | 49.67 |
| Rejected Ballots | | 0 | 0.00 |
| Total Ballots Cast | | 151 | 100.00 |
| Spoilt Ballots o | (| 0 | |

Polling Division

C13 (b)- St. James Community Centre

| Number of Registered Voters | 210 / | Addendum Included | 0 |
|------------------------------|--------|-------------------|-----------------|
| NAME OF CANDIDATES | PARTY | VOTES | % Of Votes Cast |
| Lennox John Andrews | N.D.C. | 104 | 62.28 |
| Yolande Bain-Horsford | N.N.P. | 60 | 35.93 |
| Rejected Ballots | | 3 | 1.80 |
| Total Ballots Cast | | 167 | 100.00 |
| Spoilt Ballots o | 0 | | |

Polling Division

C14 (a) - Birchgrove Community Centre

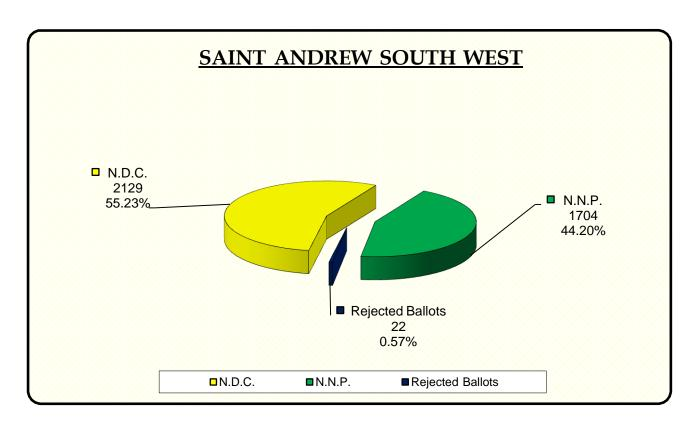
| Number of Registered Voters | 230 A | Addendum Included | 0 |
|-----------------------------|--------|-------------------|-----------------|
| NAME OF CANDIDATES | PARTY | VOTES | % Of Votes Cast |
| Lennox John Andrews | N.D.C. | 75 | 46.58 |
| Yolande Bain-Horsford | N.N.P. | 84 | 52.17 |
| Rejected Ballots | | 2 | 1.24 |
| Total Ballots Cast | | 161 | 100.00 |
| Spoilt Ballots o | 0 | | |

C14 (b) - Birchgrove Community Centre

| Number of Registered Voters | 238 A | Addendum Included | 0 |
|------------------------------|--------|-------------------|-----------------|
| NAME OF CANDIDATES | PARTY | VOTES | % Of Votes Cast |
| Lennox John Andrews | N.D.C. | 86 | 48.59 |
| Yolande Bain-Horsford | N.N.P. | 91 | 51.41 |
| Rejected Ballots | | 0 | 0.00 |
| Total Ballots Cast | | 177 | 100.00 |
| Spoilt Ballots o | 0 | | |

Constituency of Saint Andrew South West [C]

| Polling Divisions Co1 - C14 | Poli | ice Included | 77 |
|------------------------------|------------------|-----------------|--------|
| Number of Registered Voters | 5404 Add | 0 | |
| NAME OF CANDIDATES | PARTY | % Of Votes Cast | |
| Lennox John Andrews | N.D.C. | 2129 | 55.23 |
| Yolande Bain-Horsford | N.N.P. | 44.20 | |
| | Rejected Ballots | 22 | 0.57 |
| Total Ballots Cast | | 3855 | 100.00 |
| Spoilt Ballots o | 0 | | |



GRENADA GENERAL ELECTIONS 2022

Constituency of Saint Andrew North East [D]

| Polling Division Do1 (a)- The Orchid Lodge | | | | |
|---|------------|-----------------------|--------|------------|
| Number of Registered Voters | | 366 Addendum Included | | 0 |
| NAME OF CANDIDATES | PARTY | VOTES | | Votes Cast |
| Kate Lewis-Peters | N.N.P. | • | 48 | 55.22 |
| Jennel Karla Ramsee | I.F.P. | | 0 | |
| Tessa St.Cyr | N.D.C. | • | 20 | 44.78 |
| Rejected Ballots | | | 0 | 0.00 |
| Total Ballots Cast | | | :68 | 100.00 |
| Spoilt Ballots | | 0 | | |
| Polling Division | | | | |
| Do1 (b)- Paradise Pre-Primary S | School | | | |
| Number of Registered Voters | | 377 Addendum Included | | 3 |
| NAME OF CANDIDATES | PARTY | VOTES | % Of ' | Votes Cast |
| Kate Lewis-Peters | N.N.P. | • | 87 | 63.61 |
| Jennel Karla Ramsee | I.F.P. | | 1 | 0.34 |
| Tessa St.Cyr | N.D.C. | • | 06 | 36.05 |
| Rejected Ballots | | | 0 | 0.00 |
| Total Ballots Cast | | 2 | 94 | 100.00 |
| Spoilt Ballots | | 0 | | |
| Polling Division | ~ 1 1 | | | |
| Do1 (c)- Paradise Pre-Primary S | School | 0 | | _ |
| Number of Registered Voters | D A D/III/ | 385 Addendum Include | | 5 |
| NAME OF CANDIDATES | PARTY | VOTES | % Of ' | Votes Cast |
| Kate Lewis-Peters | N.N.P. | • | 68 | 60.87 |
| Jennel Karla Ramsee | I.F.P. | | 0 | |
| Tessa St.Cyr | N.D.C. | • | 07 | 38.77 |
| Rejected Ballots | | | 1 | 0.36 |
| Total Ballots Cast | | 2 | 76 | 100.00 |
| Spoilt Ballots | | 0 | | |
| Polling Division Do2 (a)- Belair Government Sc | hool | | | |
| Number of Registered Voters | 11001 | 363 Addendum Include | ı | 3 |
| NAME OF CANDIDATES | PARTY | VOTES | | Votes Cast |
| Kate Lewis-Peters | N.N.P. | | 41 | 53.41 |
| Jennel Karla Ramsee | I.F.P. | | 0 | 55.41 |
| Tessa St.Cyr | N.D.C. | , | 22 | 46.21 |
| Rejected Ballots | 11.1.0. | | 1 | 0.38 |
| Total Ballots Cast | | 2 | :64 | 100.00 |
| | | 4 | | . 30.00 |
| Spoilt Ballots | | o | | |

| T 111 | T |
|----------|----------|
| Palling | HIMEION |
| 1 UIIIII | Division |

| D02 | (b)- | Belair | Government | School |
|-----|------|--------|------------|--------|
|-----|------|--------|------------|--------|

| Number of Registered Voters | 370 | Addendum Included | 0 |
|-----------------------------|--------|-------------------|-----------------|
| NAME OF CANDIDATES | PARTY | VOTES | % Of Votes Cast |
| Kate Lewis-Peters | N.N.P. | 120 | 47.24 |
| Jennel Karla Ramsee | I.F.P. | 1 | 0.39 |
| Tessa St.Cyr | N.D.C. | 132 | 51.97 |
| Rejected Ballots | | 1 | 0.39 |
| Total Ballots Cast | | 254 | 100.00 |
| Spoilt Ballots | O | | |

Polling Division Do2 (c)- Belair Government School

| Number of Registered Voters | 35 | 5 Addendum Included | 0 |
|-----------------------------|--------|---------------------|-----------------|
| NAME OF CANDIDATES | PARTY | VOTES | % Of Votes Cast |
| Kate Lewis-Peters | N.N.P. | 107 | 41.47 |
| Jennel Karla Ramsee | I.F.P. | 3 | 1.16 |
| Tessa St.Cyr | N.D.C. | 148 | 57.36 |
| Rejected Ballots | | 0 | 0.00 |
| Total Ballots Cast | | 258 | 100.00 |
| Spoilt Ballots | | 0 | |

Polling Division Do3 (a)- Grenada Christian Academy

| Number of Registered Voters | 389 | Addendum Included | 0 |
|-----------------------------|--------|-------------------|-----------------|
| NAME OF CANDIDATES | PARTY | VOTES | % Of Votes Cast |
| Kate Lewis-Peters | N.N.P. | 151 | 51.54 |
| Jennel Karla Ramsee | I.F.P. | 0 | |
| Tessa St.Cyr | N.D.C. | 141 | 48.12 |
| Rejected Ballots | | 1 | 0.34 |
| Total Ballots Cast | | 293 | 100.00 |
| Spoilt Ballots | 0 | | |

Polling Division

| Do3 (b)- Grenada Christian Academy | | Police Included | | 91 |
|------------------------------------|--------|---------------------|-----|-----------------|
| Number of Registered Voters | | 477 Addendum Includ | ded | 0 |
| NAME OF CANDIDATES | PARTY | VOTES | | % Of Votes Cast |
| Kate Lewis-Peters | N.N.P. | | 224 | 61.88 |
| Jennel Karla Ramsee | I.F.P. | | 1 | 0.28 |
| Tessa St.Cyr | N.D.C. | | 137 | 37.85 |
| Rejected Ballots | | | 0 | 0.00 |
| Total Ballots Cast | | | 362 | 100.00 |
| Spoilt Ballots | | 0 | | |

34

| Polling Division Do4 (a)- Tivoli R.C. School Number of Registered Voters NAME OF CANDIDATES Kate Lewis-Peters Jennel Karla Ramsee Tessa St.Cyr Rejected Ballots Total Ballots Cast Spoilt Ballots | PARTY N.N.P. I.F.P. N.D.C. | 385 Addendum Included VOTES 140 143 1 285 | 0 % Of Votes Cast 49.12 0.35 50.18 0.35 100.00 |
|---|-------------------------------------|--|--|
| Polling Division Do4 (b)- Tivoli R.C. School Number of Registered Voters NAME OF CANDIDATES Kate Lewis-Peters Jennel Karla Ramsee Tessa St.Cyr Rejected Ballots Total Ballots Cast Spoilt Ballots | PARTY N.N.P. I.F.P. N.D.C. | 364 Addendum Included VOTES 118 2 148 0 268 | 0 % Of Votes Cast 44.03 0.75 55.22 0.00 100.00 |
| Polling Division Do4 (c)- Tivoli R.C. School Number of Registered Voters NAME OF CANDIDATES Kate Lewis-Peters Jennel Karla Ramsee Tessa St.Cyr Rejected Ballots Total Ballots Cast Spoilt Ballots | PARTY N.N.P. I.F.P. N.D.C. | 413 Addendum Included VOTES 144 0 147 1 292 | 0 % Of Votes Cast 49.32 50.34 0.34 100.00 |
| Polling Division Do5 (a)- La Poterie Community Number of Registered Voters NAME OF CANDIDATES Kate Lewis-Peters Jennel Karla Ramsee Tessa St.Cyr Rejected Ballots Total Ballots Cast | PARTY N.N.P. I.F.P. N.D.C. | 290 Addendum Included VOTES 159 0 71 0 230 | 0 % Of Votes Cast 69.13 30.87 0.00 100.00 |

Spoilt Ballots

| Number of Registered Voters | 3 | O2 Addendum Included | 0 |
|-----------------------------|--------|----------------------|-----------------|
| NAME OF CANDIDATES | PARTY | VOTES | % Of Votes Cast |
| Kate Lewis-Peters | N.N.P. | 146 | 65.47 |
| Jennel Karla Ramsee | I.F.P. | 0 | |
| Tessa St.Cyr | N.D.C. | 76 | 34.08 |
| Rejected Ballots | | 1 | 0.45 |
| Total Ballots Cast | | 223 | 100.00 |
| Spoilt Ballots | | 0 | |

Polling Division

Do6- Upper St. John Community Centre

| Number of Registered Voters | 368 | Addendum Included | 0 |
|-----------------------------|--------|-------------------|-----------------|
| NAME OF CANDIDATES | PARTY | VOTES | % Of Votes Cast |
| Kate Lewis-Peters | N.N.P. | 151 | 51.01 |
| Jennel Karla Ramsee | I.F.P. | 1 | 0.34 |
| Tessa St.Cyr | N.D.C. | 144 | 48.65 |
| Rejected Ballots | | 0 | 0.00 |
| Total Ballots Cast | | 296 | 100.00 |
| Spoilt Ballots | 0 | | |

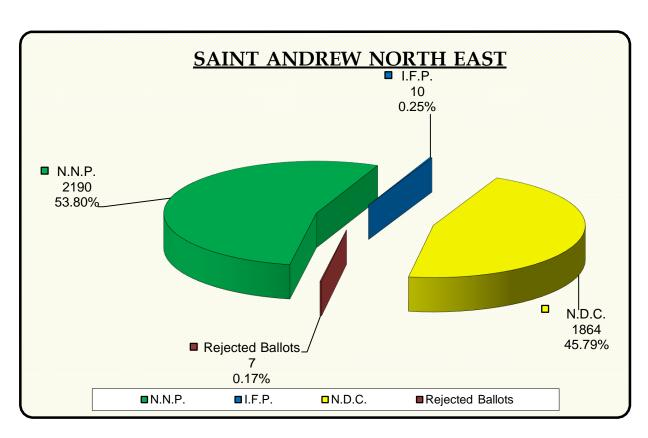
Spoilt Ballots

Polling Division Do7- Paraclete Medical Station

| Number of Registered Voters | 26 | O Addendum Included | 0 |
|-----------------------------|--------|---------------------|-----------------|
| NAME OF CANDIDATES | PARTY | VOTES | % Of Votes Cast |
| Kate Lewis-Peters | N.N.P. | 86 | 41.35 |
| Jennel Karla Ramsee | I.F.P. | 0 | |
| Tessa St.Cyr | N.D.C. | 122 | 58.65 |
| Rejected Ballots | | 0 | 0.00 |
| Total Ballots Cast | | 208 | 100.00 |
| Spoilt Ballots | | 0 | |

Constituency of Saint Andrew North East [D]

| Polling Divisions Do1 - Do7 | | 91 | |
|-----------------------------|------------------|-----------------------|--------|
| Number of Registered Voters | 54 | 464 Addendum Included | 11 |
| NAME OF CANDIDATES | PARTY | % Of Votes Cast | |
| Kate Lewis-Peters | N.N.P. | 2190 | 53.80 |
| Jennel Karla Ramsee | I.F.P. | 10 | 0.25 |
| Tessa St.Cyr | N.D.C. | 1864 | 45.79 |
| | Rejected Ballots | 7 | 0.17 |
| Total Ballots Cast | | 4071 | 100.00 |
| Spoilt Ballots | | 0 | |



GRENADA GENERAL ELECTIONS 2022

Constituency of Saint Andrew North West [E]

| Constituenc | y of Same mid | new North West | [12] |
|--|---------------|-----------------------|-----------------|
| Polling Division | | | |
| E01- Paraclete Government S | chool | | |
| Number of Registered Voters | | 230 Addendum Included | 0 |
| NAME OF CANDIDATES | PARTY | VOTES | % Of Votes Cast |
| Delma Thomas | N.N.P. | | 12 65.88 |
| Gloria Ann Thomas | N.D.C. | | 57 33.53 |
| Rejected Ballots | | | 1 0.59 |
| Total Ballots Cast | | 17 | 70 100.00 |
| Spoilt Ballots | | 0 | |
| Polling Division | | | |
| E02 (a)- La Fillette R.C. Scho | ol | | |
| Number of Registered Voters | | 357 Addendum Included | 0 |
| NAME OF CANDIDATES | PARTY | VOTES | % Of Votes Cast |
| Delma Thomas | N.N.P. | 1 | 61 56.10 |
| Gloria Ann Thomas | N.D.C. | 1 | 24 43.21 |
| Rejected Ballots | | | 2 0.70 |
| Total Ballots Cast | | 2 | 287 100.00 |
| Spoilt Ballots | | 1 | |
| Polling Division | | | |
| Eo ₂ (b) - La Fillette R.C. Sch | ool | | |
| Number of Registered Voters | | 354 Addendum Included | 0 |
| NAME OF CANDIDATES | PARTY | VOTES | % Of Votes Cast |
| Delma Thomas | N.N.P. | 1 | 74 60.63 |
| Gloria Ann Thomas | N.D.C. | 1 | 13 39.37 |
| Rejected Ballots | | | 0.00 |
| Total Ballots Cast | | 2 | 287 100.00 |
| Spoilt Ballots | | 1 | |
| Polling Division | | | |
| Eo2 (c)- La Fillette R.C. Scho | ol | | |
| Number of Registered Voters | | 345 Addendum Included | 0 |
| NAME OF CANDIDATES | PARTY | VOTES | % Of Votes Cast |
| Delma Thomas | N.N.P. | 1 | 39 52.65 |
| Gloria Ann Thomas | N.D.C. | 1 | 24 46.97 |
| Rejected Ballots | | | 1 0.38 |
| Total Ballots Cast | | 20 | 64 100.00 |

0

Spoilt Ballots

| T 1 | 11. | \mathbf{r} | | | |
|-----|-------|--------------|-----|----|----|
| Pol | lling | I) | IVI | SI | on |
| | | _ | | | |

| Number of Registered Voters | | 377 Addendum Included | 0 |
|-----------------------------|--------|-----------------------|-----------------|
| NAME OF CANDIDATES | PARTY | VOTES | % Of Votes Cast |
| Delma Thomas | N.N.P. | 150 | 52.82 |
| Gloria Ann Thomas | N.D.C. | 132 | 46.48 |
| Rejected Ballots | | 2 | 0.70 |
| Total Ballots Cast | | 284 | 100.00 |
| Spoilt Ballots | | 1 | |

Eo3 (a)- Byelands R. C. School

| Number of Registered Voters | | 288 Addendum Included | 0 |
|-----------------------------|--------|-----------------------|-----------------|
| NAME OF CANDIDATES | PARTY | VOTES | % Of Votes Cast |
| Delma Thomas | N.N.P. | 108 | 50.47 |
| Gloria Ann Thomas | N.D.C. | 106 | 49.53 |
| Rejected Ballots | | 0 | 0.00 |
| Total Ballots Cast | | 214 | 100.00 |
| Spoilt Ballots | | 0 | |

Polling Division Eo3 (b)- Byelands R. C. School

| Number of Registered Voters | | 278 Addendum Included | 0 |
|-----------------------------|--------|-----------------------|-----------------|
| NAME OF CANDIDATES | PARTY | VOTES | % Of Votes Cast |
| Delma Thomas | N.N.P. | 100 | 48.54 |
| Gloria Ann Thomas | N.D.C. | 106 | 51.46 |
| Rejected Ballots | | 0 | 0.00 |
| Total Ballots Cast | | 206 | 100.00 |
| Spoilt Ballots | | 0 | |

Polling Division

E04 (a)- Paradise Medical Station

| Number of Registered Voters | | 359 Addendum Included | 0 |
|-----------------------------|--------|-----------------------|-----------------|
| NAME OF CANDIDATES | PARTY | VOTES | % Of Votes Cast |
| Delma Thomas | N.N.P. | 118 | 43.22 |
| Gloria Ann Thomas | N.D.C. | 153 | 56.04 |
| Rejected Ballots | | 2 | 0.73 |
| Total Ballots Cast | | 273 | 100.00 |
| Spoilt Ballots | | 0 | |

| Polling Division | _ | | | |
|------------------------------|--------------|-----------------------|-----|-----------------|
| E04 (b)- Paradise Medical S | tation | | | |
| Number of Registered Voters | | 360 Addendum Included | t | 0 |
| NAME OF CANDIDATES | PARTY | VOTES | | % Of Votes Cast |
| Delma Thomas | N.N.P. | | 119 | 43.12 |
| Gloria Ann Thomas | N.D.C. | : | 156 | 56.52 |
| Rejected Ballots | | | 1 | 0.36 |
| Total Ballots Cast | | 2 | 276 | 100.00 |
| Spoilt Ballots | | 1 | | |
| Polling Division | | | | |
| Eo5 (a) - Mirabeau Agricultu | ıral Station | | | |
| Number of Registered Voters | | 348 Addendum Included | d | 0 |
| NAME OF CANDIDATES | PARTY | VOTES | | % Of Votes Cast |
| Delma Thomas | N.N.P. | : | 129 | 52.65 |
| Gloria Ann Thomas | N.D.C. | | 116 | 47.35 |
| Rejected Ballots | | | 0 | 0.00 |
| Total Ballots Cast | | | 245 | 100.00 |
| Spoilt Ballots | | 0 | | |
| Polling Division | | | | |
| Eo5 (b) - Mirabeau Agricult | ıral Station | | | |
| Number of Registered Voters | | 354 Addendum Included | d | 0 |
| NAME OF CANDIDATES | PARTY | VOTES | | % Of Votes Cast |
| Delma Thomas | N.N.P. | | 143 | 53.96 |
| Gloria Ann Thomas | N.D.C. | | 121 | 45.66 |
| Rejected Ballots | | | 1 | 0.38 |
| Total Ballots Cast | | 2 | 65 | 100.00 |
| Spoilt Ballots | | 0 | • | |
| | | - | | 70 |
| | | | | 79 |

| Polling Division | | | | |
|------------------------------|--------------|----------------------|-----|-----------------|
| Eo5 (c) - Mirabeau Agricultu | ıral Station | Police Included | | |
| Number of Registered Voters | | 412 Addendum Include | ed | 0 |
| NAME OF CANDIDATES | PARTY | VOTES | | % Of Votes Cast |
| Delma Thomas | N.N.P. | | 146 | 48.99 |
| Gloria Ann Thomas | N.D.C. | | 149 | 50.00 |
| Rejected Ballots | | | 3 | 1.01 |
| Total Ballots Cast | | : | 298 | 100.00 |
| Spoilt Ballots | | o | | |

| Number of Registered Voters | | 206 Addendum Included | 0 |
|-----------------------------|--------|-----------------------|-----------------|
| NAME OF CANDIDATES | PARTY | VOTES | % Of Votes Cast |
| Delma Thomas | N.N.P. | 79 | 51.09 |
| Gloria Ann Thomas | N.D.C. | 6 | 6 48.18 |
| Rejected Ballots | | | 1 0.73 |
| Total Ballots Cast | | 13 | 7 100.00 |
| Spoilt Ballots | | 0 | |

Spoilt Ballots

Polling Division

Eo6 (b) Sio's Bar,

| Number of Registered Voters | | 204 Addendum Included | t | 0 |
|-----------------------------|--------|-----------------------|-----|-----------------|
| NAME OF CANDIDATES | PARTY | VOTES | | % Of Votes Cast |
| Delma Thomas | N.N.P. | | 86 | 52.76 |
| Gloria Ann Thomas | N.D.C. | | 76 | 46.63 |
| Rejected Ballots | | | 1 | 0.61 |
| Total Ballots Cast | | | 163 | 100.00 |
| Spoilt Ballots | | 0 | | |

Polling Division

E07 (a) – Paul's Bakery, Birchgrove Bamboo Bar, Birchgrove

| Number of Registered Voters | | 215 Addendum Included | 0 |
|-----------------------------|--------|-----------------------|-----------------|
| NAME OF CANDIDATES | PARTY | VOTES | % Of Votes Cast |
| Delma Thomas | N.N.P. | 75 | 45.18 |
| Gloria Ann Thomas | N.D.C. | 91 | 54.82 |
| Rejected Ballots | | 0 | 0.00 |
| Total Ballots Cast | | 166 | 100.00 |
| Spoilt Ballots | | 2 | |

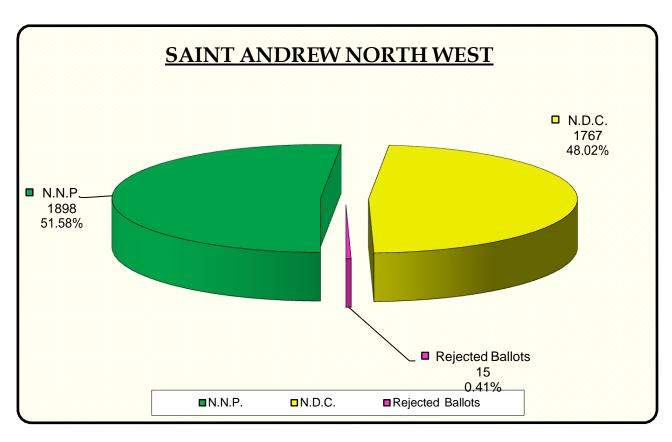
Polling Division

E07 (b)- Paul's Bakery, Birchgrove Bamboo Bar, Birchgrove

| , , , | | , 0 | |
|-----------------------------|--------|-----------------------|-----------------|
| Number of Registered Voters | | 190 Addendum Included | 0 |
| NAME OF CANDIDATES | PARTY | VOTES | % Of Votes Cast |
| Delma Thomas | N.N.P. | 68 | 46.90 |
| Gloria Ann Thomas | N.D.C. | 77 | 53.10 |
| Rejected Ballots | | 0 | 0.00 |
| Total Ballots Cast | | 145 | 100.00 |
| Spoilt Ballots | | 0 | |

Constituency of Saint Andrew North West [E]

| Polling Divisions Eo1 - Eo7 Number of Registered Voters | | Police Included 4877 Addendum Included | 79 0 |
|---|-------------------------|--|-----------------|
| NAME OF CANDIDATES | PARTY | VOTES | % Of Votes Cast |
| Delma Thomas | N.N.P. | 1898 | 51.58 |
| Gloria Ann Thomas | N.D.C. | 1767 | 48.02 |
| | Rejected Ballots | 15 | 0.41 |
| Total Ballots Cast | | 3680 | 100.00 |
| Spoilt Ballots | | 6 | |



GRENADA GENERAL ELECTIONS 2022

Constituency of Saint David [F]

| Polling Division Fo1- Communal Credit Union B | uilding Dordr | nontomne | |
|--|---------------|-----------------------------|-------------------------|
| Number of Registered Voters | unung rerun | - | 0 |
| NAME OF CANDIDATES | PARTY | 437 Addendum Included VOTES | % Of Votes Cast |
| Junior Francis | I.F.P. | 0 | 0.00 |
| Oliver Thomas Joseph | N.N.P. | | 37.05 |
| Dickon Amiss Thomas Mitchell | | 113 | 62.62 |
| Rejected Ballots | N.D.C. | 191 | |
| Total Ballots Cast | | 1 | 0.33 |
| | | 305 | 100.00 |
| Spoilt Ballots | | 0 | |
| Polling Division | | | |
| Fo2 (a) St. Dominic's R.C. Chu | rch Centre | | |
| Number of Registered Voters | | 508 Addendum Included | 0 |
| NAME OF CANDIDATES | PARTY | VOTES | % Of Votes Cast |
| Junior Francis | I.F.P. | 2 | 0.55 |
| Oliver Thomas Joseph | N.N.P. | 137 | 37.74 |
| Dickon Amiss Thomas Mitchell | N.D.C. | 224 | 61.71 |
| Rejected Ballots | | 0 | 0.00 |
| Total Ballots Cast | | 363 | 100.00 |
| Spoilt Ballots | | 0 | |
| Polling Division Fo2 (b) St. Dominic's R.C. Chu | ırch Centre | | |
| Number of Registered Voters | | 489 Addendum Included | 1 |
| NAME OF CANDIDATES | PARTY | VOTES | % Of Votes Cast |
| Junior Francis | I.F.P. | 1 | 0.28 |
| Oliver Thomas Joseph | N.N.P. | 125 | 34.92 |
| Dickon Amiss Thomas Mitchell | N.D.C. | 231 | 64.53 |
| Rejected Ballots | | 1 | 0.28 |
| Total Ballots Cast | | 358 | 100.00 |
| Spoilt Ballots | | 0 | |
| Dolling Division | | | |
| Polling Division Fo3 (a) St. Dominic's R.C. Sch | nool | | |
| Number of Registered Voters | 1001 | 260 Addendum Included | 0 |
| NAME OF CANDIDATES | PARTY | 269 AddendumIncluded VOTES | % Of Votes Cast |
| Junior Francis | I.F.P. | | % Of votes Cast 0.00 |
| Oliver Thomas Joseph | N.N.P. | o 85 | 44.27 |
| Dickon Amiss Thomas Mitchell | N.D.C. | 107 | |
| Rejected Ballots | 11.1.0. | 10/ | |
| Total Ballots Cast | | 1 92 | |
| | | 192 | 100.00 |
| Spoilt Ballots | | 0 | |

Fo₃ (b) St. Dominic's R.C. School

| Number of Registered Voters | | 254 Addendum Included | 0 |
|-------------------------------------|--------|-----------------------|-----------------|
| NAME OF CANDIDATES | PARTY | VOTES | % Of Votes Cast |
| Junior Francis | I.F.P. | 0 | 0.00 |
| Oliver Thomas Joseph | N.N.P. | 64 | 34.22 |
| Dickon Amiss Thomas Mitchell | N.D.C. | 123 | 65.78 |
| Rejected Ballots | | 0 | 0.00 |
| Total Ballots Cast | | 187 | 100.00 |
| Spoilt Ballots | | 0 | |

Polling Division

Fo4 (a) Minorca Pre School, Windsor Forest

| Number of Registered Voters | | 323 Adde | ndum Included | 0 |
|-------------------------------------|--------|----------|---------------|-----------------|
| NAME OF CANDIDATES | PARTY | | VOTES | % Of Votes Cast |
| Junior Francis | I.F.P. | | 3 | 1.18 |
| Oliver Thomas Joseph | N.N.P. | | 97 | 38.04 |
| Dickon Amiss Thomas Mitchell | N.D.C. | | 154 | 60.39 |
| Rejected Ballots | | | 1 | 0.39 |
| Total Ballots Cast | | | 255 | 100.00 |
| Spoilt Ballots | | 0 | | |

Polling Division

Fo4 (b) Minorca Pre School, Windsor Forest

| Number of Registered Voters | | 320 Addendum Included | 0 |
|-------------------------------------|--------|-----------------------|-----------------|
| NAME OF CANDIDATES | PARTY | VOTES | % Of Votes Cast |
| Junior Francis | I.F.P. | 1 | 0.43 |
| Oliver Thomas Joseph | N.N.P. | 92 | 39.48 |
| Dickon Amiss Thomas Mitchell | N.D.C. | 140 | 60.09 |
| Rejected Ballots | | 0 | 0.00 |
| Total Ballots Cast | | 233 | 100.00 |
| Spoilt Ballots | | 0 | |

Polling Division

Fo4 (c) Minorca Pre School, Windsor Forest

| Number of Registered Voters | 32 | 26 Addendum Included | 0 |
|-------------------------------------|--------|----------------------|-----------------|
| NAME OF CANDIDATES | PARTY | VOTES | % Of Votes Cast |
| Junior Francis | I.F.P. | 1 | 0.38 |
| Oliver Thomas Joseph | N.N.P. | 101 | 38.55 |
| Dickon Amiss Thomas Mitchell | N.D.C. | 159 | 60.69 |
| Rejected Ballots | | 1 | 0.38 |
| Total Ballots Cast | | 262 | 100.00 |
| Spoilt Ballots | | 0 | |

Spoilt Ballots O

| - | 11. | т. | | • |
|----------------|-------|--------------------|--------|-----|
| ν α | lling | 1 117 | 71 (21 | nn |
| 10 | шше | $\boldsymbol{\nu}$ | 131 | wii |

| Fos (a) - | St. Theresa's | R.C. School. | Vincennes |
|-----------|---------------|---------------|---------------|
| TUN (a) - | Dt. HILLOUS | IX.C. DUHUUI. | V IIICCIIIICS |

| Number of Registered Voters | · | 379 Addendum Included | 0 |
|-------------------------------------|--------|-----------------------|-----------------|
| NAME OF CANDIDATES | PARTY | VOTES | % Of Votes Cast |
| Junior Francis | I.F.P. | 0 | 0.00 |
| Oliver Thomas Joseph | N.N.P. | 110 | 38.87 |
| Dickon Amiss Thomas Mitchell | N.D.C. | 172 | 60.78 |
| Rejected Ballots | | 1 | 0.35 |
| Total Ballots Cast | | 283 | 100.00 |
| Spoilt Ballots | | 0 | |

Polling Division Fo5 (b) - St. Theresa's R.C. School, Vincennes

| Number of Registered Voters | · | 369 Addendum Included | 0 |
|-------------------------------------|--------|-----------------------|-----------------|
| NAME OF CANDIDATES | PARTY | VOTES | % Of Votes Cast |
| Junior Francis | I.F.P. | 1 | 0.36 |
| Oliver Thomas Joseph | N.N.P. | 92 | 32.74 |
| Dickon Amiss Thomas Mitchell | N.D.C. | 187 | 66.55 |
| Rejected Ballots | | 1 | 0.36 |
| Total Ballots Cast | | 281 | 100.00 |
| Spoilt Ballots | | 0 | |

Polling Division Fo6 (a) Corinth Government School

| Number of Registered Voters | | 363 Addendum Included | 0 |
|-------------------------------------|--------|-----------------------|-----------------|
| NAME OF CANDIDATES | PARTY | VOTES | % Of Votes Cast |
| Junior Francis | I.F.P. | 0 | 0.00 |
| Oliver Thomas Joseph | N.N.P. | 95 | 33.45 |
| Dickon Amiss Thomas Mitchell | N.D.C. | 187 | 65.85 |
| Rejected Ballots | | 2 | 0.70 |
| Total Ballots Cast | | 284 | 100.00 |
| Spoilt Ballots | | 0 | |

Polling Division Fo6 (b)- Corinth Government School

| | JU11001 | | | |
|-------------------------------------|---------|----------------|---------|-----------------|
| Number of Registered Voters | | 363 Addendum I | ncluded | 0 |
| NAME OF CANDIDATES | PARTY | VOT | ΓES | % Of Votes Cast |
| Junior Francis | I.F.P. | | 0 | 0.00 |
| Oliver Thomas Joseph | N.N.P. | | 101 | 40.40 |
| Dickon Amiss Thomas Mitchell | N.D.C. | | 149 | 59.60 |
| Rejected Ballots | | | 0 | 0.00 |
| Total Ballots Cast | | | 250 | 100.00 |
| Spoilt Ballots | | 0 | | |

| Polli | ng I |)ivisi | on |
|--------------|------|--------|-----|
| F06 | (c)- | Corii | 1th |

| \mathbf{E}_{α} | · -) | O | Government | α_{-1} |
|-----------------------|-------|---------|-------------|---------------|
| HODI | (· 1- | CAPININ | (+AWernment | Senon |
| 100(| · • • | | OUVERIMENT | |

| Number of Registered Voters | | 372 Adder | ndum Included | 0 |
|-------------------------------------|--------|-----------|---------------|-----------------|
| NAME OF CANDIDATES | PARTY | | VOTES | % Of Votes Cast |
| Junior Francis | I.F.P. | | 1 | 0.38 |
| Oliver Thomas Joseph | N.N.P. | | 77 | 29.17 |
| Dickon Amiss Thomas Mitchell | N.D.C. | | 186 | 70.45 |
| Rejected Ballots | | | 0 | 0.00 |
| Total Ballots Cast | | | 264 | 100.00 |
| Spoilt Ballots | | o | | |

Polling Division Fo6 (d)- Corinth Government School

| Number of Registered Voters | | 355 Adde | ndum Included | 0 |
|-------------------------------------|--------|----------|---------------|-----------------|
| NAME OF CANDIDATES | PARTY | | VOTES | % Of Votes Cast |
| Junior Francis | I.F.P. | | 0 | 0.00 |
| Oliver Thomas Joseph | N.N.P. | | 111 | 45.49 |
| Dickon Amiss Thomas Mitchell | N.D.C. | | 133 | 54.51 |
| Rejected Ballots | | | 0 | 0.00 |
| Total Ballots Cast | | | 244 | 100.00 |
| Spoilt Ballots | | o | | |

Polling Division Fo7- St. David's R.C. School

| Number of Registered Voters | | 419 Addendum Includ | led | 0 |
|-------------------------------------|--------|---------------------|-----|-----------------|
| NAME OF CANDIDATES | PARTY | VOTES | | % Of Votes Cast |
| Junior Francis | I.F.P. | | 2 | 0.68 |
| Oliver Thomas Joseph | N.N.P. | | 82 | 28.08 |
| Dickon Amiss Thomas Mitchell | N.D.C. | | 205 | 70.21 |
| Rejected Ballots | | | 3 | 1.03 |
| Total Ballots Cast | | | 292 | 100.00 |
| Spoilt Ballots | | 0 | | |

Polling Division

| Fo8 (a)- Magistrate's Court, St | . David's | Police Included | |
|-------------------------------------|-----------|-----------------------|------------------|
| Number of Registered Voters | | 503 Addendum Included | 113 ₂ |
| NAME OF CANDIDATES | PARTY | VOTES | % Of Votes Cast |
| Junior Francis | I.F.P. | 0 | 0.00 |
| Oliver Thomas Joseph | N.N.P. | 136 | 37.88 |
| Dickon Amiss Thomas Mitchell | N.D.C. | 221 | 61.56 |
| Rejected Ballots | | 2 | 0.56 |
| Total Ballots Cast | | 359 | 100.00 |
| Spoilt Ballots | | 0 | |

| Poll | ing I | Division | |
|-------------------------------|-------|----------|-----|
| $\mathbf{E} \circ \mathbf{O}$ | (L) | N/ | 9 - |

| EnQ (| ۲) - | Magistr | oto's C | ATTME C | 2+ D | ovid'a |
|-------|-------------|---------|----------|---------|-------|--------|
| ruo (| D) - | Magisu | rate s C | ourt, s | วน. ม | aviu s |

| Number of Registered Voters | | 383 Addendum Inclu | ıded | 1 |
|-------------------------------------|--------|--------------------|-------------|-----------------|
| NAME OF CANDIDATES | PARTY | VOTES | 3 | % Of Votes Cast |
| Junior Francis | I.F.P. | | 1 | 0.37 |
| Oliver Thomas Joseph | N.N.P. | | 92 | 33.70 |
| Dickon Amiss Thomas Mitchell | N.D.C. | | 180 | 65.93 |
| Rejected Ballots | | | 0 | 0.00 |
| Total Ballots Cast | | | 2 73 | 100.00 |
| Spoilt Ballots | | o | | |

Polling Division Fo9 (a)- Berean Pre-School, Marlmount

| Number of Registered Voters | | 297 Addendum Included | 0 |
|-------------------------------------|--------|-----------------------|-----------------|
| NAME OF CANDIDATES | PARTY | VOTES | % Of Votes Cast |
| Junior Francis | I.F.P. | C | 0.00 |
| Oliver Thomas Joseph | N.N.P. | 103 | 49.76 |
| Dickon Amiss Thomas Mitchell | N.D.C. | 103 | 49.76 |
| Rejected Ballots | | 1 | 0.48 |
| Total Ballots Cast | | 207 | 100.00 |
| Spoilt Ballots | | 0 | |

Polling Division

Fo9 (b) Berean Pre-School, Marlmount

| Number of Registered Voters | | 292 Addendum Included | 0 |
|-------------------------------------|--------|-----------------------|-----------------|
| NAME OF CANDIDATES | PARTY | VOTES | % Of Votes Cast |
| Junior Francis | I.F.P. | 1 | 0.47 |
| Oliver Thomas Joseph | N.N.P. | 104 | 49.29 |
| Dickon Amiss Thomas Mitchell | N.D.C. | 106 | 50.24 |
| Rejected Ballots | | (| 0.00 |
| Total Ballots Cast | | 211 | 100.00 |
| Spoilt Ballots | | 0 | |

Polling Division F10 (a) - Pomme Rose R. C. School

| Number of Registered Voters | | 381 Adder | ndum Included | 0 |
|-------------------------------------|--------|-----------|---------------|-----------------|
| NAME OF CANDIDATES | PARTY | | VOTES | % Of Votes Cast |
| Junior Francis | I.F.P. | | 1 | 0.36 |
| Oliver Thomas Joseph | N.N.P. | | 137 | 48.93 |
| Dickon Amiss Thomas Mitchell | N.D.C. | | 142 | 50.71 |
| Rejected Ballots | | | 0 | 0.00 |
| Total Ballots Cast | | | 280 | 100.00 |
| Spoilt Ballots | | 0 | | |

| P | olling | Division |
|---|--------|-----------------|
| | | |

Rejected Ballots

Spoilt Ballots

Total Ballots Cast

| F10 (| h) | - Pomme | Rose R. | C. | School |
|-------|----|---------|------------|--------|--------|
| 1101 | | 1 Ommi | TYOUGH IV. | \sim | |

| Number of Degistered Vetors | | | |
|---|--|---|---|
| Number of Registered Voters | | 376 Addendum Included | 0 |
| NAME OF CANDIDATES | PARTY | VOTES | % Of Votes Cast |
| Junior Francis | I.F.P. | 1 | 0.33 |
| Oliver Thomas Joseph | N.N.P. | 136 | 45.03 |
| Dickon Amiss Thomas Mitchell | N.D.C. | 164 | 54.30 |
| Rejected Ballots | | 1 | 0.33 |
| Total Ballots Cast | | 302 | 100.00 |
| Spoilt Ballots | | 0 | |
| Polling Division | | | |
| F11 (a) Melting Pot, La Tante | | | |
| Number of Registered Voters | | 360 Addendum Included | 0 |
| NAME OF CANDIDATES | PARTY | VOTES | % Of Votes Cast |
| Junior Francis | I.F.P. | 0 | 0.00 |
| Oliver Thomas Joseph | N.N.P. | 113 | 46.31 |
| Dickon Amiss Thomas Mitchell | N.D.C. | 131 | 53.69 |
| Rejected Ballots | | 0 | 0.00 |
| Total Ballots Cast | | 244 | 100.00 |
| Spoilt Ballots | | 0 | |
| Polling Division | | | |
| F11 (b)- Melting Pot, La Tante | | | |
| Number of Registered Voters | | 368 Addendum Included | 0 |
| Number of Registered Voters NAME OF CANDIDATES | PARTY | 368 AddendumIncluded VOTES | % Of Votes Cast |
| Number of Registered Voters NAME OF CANDIDATES Junior Francis | I.F.P. | VOTES 1 | % Of Votes Cast 0.39 |
| Number of Registered Voters NAME OF CANDIDATES Junior Francis Oliver Thomas Joseph | I.F.P. N.N.P. | VOTES 1 103 | % Of Votes Cast 0.39 40.23 |
| Number of Registered Voters NAME OF CANDIDATES Junior Francis Oliver Thomas Joseph Dickon Amiss Thomas Mitchell | I.F.P. | VOTES 1 103 152 | % Of Votes Cast 0.39 40.23 59.38 |
| Number of Registered Voters NAME OF CANDIDATES Junior Francis Oliver Thomas Joseph Dickon Amiss Thomas Mitchell Rejected Ballots | I.F.P. N.N.P. | VOTES 1 103 152 | % Of Votes Cast 0.39 40.23 59.38 0.00 |
| Number of Registered Voters NAME OF CANDIDATES Junior Francis Oliver Thomas Joseph Dickon Amiss Thomas Mitchell Rejected Ballots Total Ballots Cast | I.F.P. N.N.P. | VOTES 1 103 152 0 256 | % Of Votes Cast 0.39 40.23 59.38 0.00 |
| Number of Registered Voters NAME OF CANDIDATES Junior Francis Oliver Thomas Joseph Dickon Amiss Thomas Mitchell Rejected Ballots | I.F.P. N.N.P. | VOTES 1 103 152 | % Of Votes Cast 0.39 40.23 59.38 0.00 |
| Number of Registered Voters NAME OF CANDIDATES Junior Francis Oliver Thomas Joseph Dickon Amiss Thomas Mitchell Rejected Ballots Total Ballots Cast Spoilt Ballots Polling Division | I.F.P. N.N.P. N.D.C. | VOTES 1 103 152 0 256 | % Of Votes Cast 0.39 40.23 59.38 0.00 |
| Number of Registered Voters NAME OF CANDIDATES Junior Francis Oliver Thomas Joseph Dickon Amiss Thomas Mitchell Rejected Ballots Total Ballots Cast Spoilt Ballots Polling Division F12 (a) Westerhall Secondary | I.F.P. N.N.P. N.D.C. | VOTES 1 103 152 0 256 | % Of Votes Cast 0.39 40.23 59.38 0.00 |
| Number of Registered Voters NAME OF CANDIDATES Junior Francis Oliver Thomas Joseph Dickon Amiss Thomas Mitchell Rejected Ballots Total Ballots Cast Spoilt Ballots Polling Division | I.F.P. N.N.P. N.D.C. | VOTES 1 103 152 0 256 0 | % Of Votes Cast 0.39 40.23 59.38 0.00 100.00 |
| Number of Registered Voters NAME OF CANDIDATES Junior Francis Oliver Thomas Joseph Dickon Amiss Thomas Mitchell Rejected Ballots Total Ballots Cast Spoilt Ballots Polling Division F12 (a) Westerhall Secondary Number of Registered Voters NAME OF CANDIDATES | I.F.P. N.N.P. N.D.C. School PARTY | VOTES 1 103 152 0 256 | % Of Votes Cast 0.39 40.23 59.38 0.00 100.00 |
| Number of Registered Voters NAME OF CANDIDATES Junior Francis Oliver Thomas Joseph Dickon Amiss Thomas Mitchell Rejected Ballots Total Ballots Cast Spoilt Ballots Polling Division F12 (a) Westerhall Secondary Number of Registered Voters NAME OF CANDIDATES Junior Francis | I.F.P. N.N.P. N.D.C. School PARTY I.F.P. | VOTES 1 103 152 0 256 0 371 Addendum Included VOTES 0 | % Of Votes Cast 0.39 40.23 59.38 0.00 100.00 1 0 0 0 0 0 0 0 0 0 0 0 0 0 0 0 0 0 |
| Number of Registered Voters NAME OF CANDIDATES Junior Francis Oliver Thomas Joseph Dickon Amiss Thomas Mitchell Rejected Ballots Total Ballots Cast Spoilt Ballots Polling Division F12 (a) Westerhall Secondary Number of Registered Voters NAME OF CANDIDATES | I.F.P. N.N.P. N.D.C. School PARTY | VOTES 1 103 152 0 256 0 371 Addendum Included VOTES | % Of Votes Cast 0.39 40.23 59.38 0.00 100.00 1 0 0 0 0 0 0 0 0 0 0 0 0 0 0 0 0 0 |

48

100.00

0.00

254

o

0

| F12 (b) - | Westerhall Secondary School |
|-----------|-----------------------------|
|-----------|-----------------------------|

| Number of Registered Voters | | 370 Addendum Included | 0 |
|-------------------------------------|--------|-----------------------|-----------------|
| NAME OF CANDIDATES | PARTY | VOTES | % Of Votes Cast |
| Junior Francis | I.F.P. | 0 | 0.00 |
| Oliver Thomas Joseph | N.N.P. | 77 | 29.17 |
| Dickon Amiss Thomas Mitchell | N.D.C. | 187 | 70.83 |
| Rejected Ballots | | 0 | 0.00 |
| Total Ballots Cast | | 264 | 100.00 |
| Spoilt Ballots | | 0 | |

Polling Division F12 (c)- Westerhall Secondary School

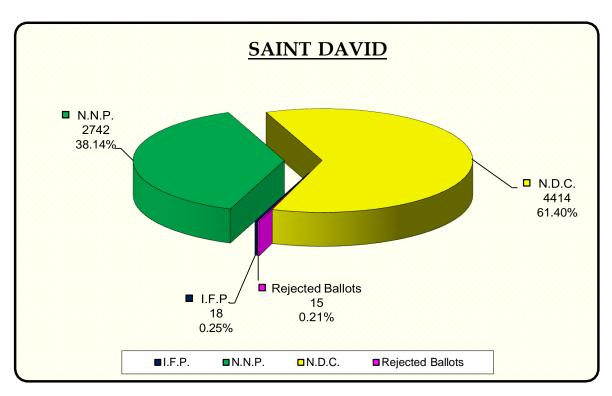
| Number of Registered Voters | | 372 Addendum Included | 0 |
|-------------------------------------|--------|-----------------------|-----------------|
| NAME OF CANDIDATES | PARTY | VOTES | % Of Votes Cast |
| Junior Francis | I.F.P. | 1 | 0.40 |
| Oliver Thomas Joseph | N.N.P. | 88 | 35.34 |
| Dickon Amiss Thomas Mitchell | N.D.C. | 160 | 64.26 |
| Rejected Ballots | | 0 | 0.00 |
| Total Ballots Cast | | 249 | 100.00 |
| Spoilt Ballots | | 0 | |

Polling Division F12 (d)- Westerhall Secondary School

| Number of Registered Voters | | 365 Addendum Included | 0 |
|-------------------------------------|--------|-----------------------|-----------------|
| NAME OF CANDIDATES | PARTY | VOTES | % Of Votes Cast |
| Junior Francis | I.F.P. | 0 | 0.00 |
| Oliver Thomas Joseph | N.N.P. | 85 | 35.86 |
| Dickon Amiss Thomas Mitchell | N.D.C. | 152 | 64.14 |
| Rejected Ballots | | 0 | 0.00 |
| Total Ballots Cast | | 237 | 100.00 |
| Spoilt Ballots | | 0 | |

Constituency of Saint David [F]

| Polling Divisions Fo1 - F12 | | Police Included | 113 |
|-------------------------------------|------------------|------------------------|-----------------|
| Number of Registered Voters | | 9984 Addendum Included | 5 |
| NAME OF CANDIDATES | PARTY | VOTES | % Of Votes Cast |
| Junior Francis | I.F.P. | 18 | 0.25 |
| Oliver Thomas Joseph | N.N.P. | 2742 | 38.14 |
| Dickon Amiss Thomas Mitchell | N.D.C. | 4414 | 61.40 |
| | Rejected Ballots | 15 | 0.21 |
| Total Ballots Cast | | 7189 | 100.00 |
| Spoilt Ballots | | 0 | |



GRENADA GENERAL ELECTIONS 2022

Constituency of Town of Saint George [G]

| Polling Division Go1- Magistrate's Court #1 Number of Registered Voters NAME OF CANDIDATES Peter David Claudette Joseph Rejected Ballots Total Ballots Cast Spoilt Ballots | PARTY N.N.P. N.D.C. | 130 AddendumIncluded VOTES 34 38 0 72 | 52.78 |
|---|----------------------------------|--|---------------|
| Polling Division Go2 (a) - St. George's Anglican Senior School Number of Registered Voters NAME OF CANDIDATES Peter David Claudette Joseph Rejected Ballots Total Ballots Cast Spoilt Ballots | PARTY N.N.P. N.D.C. | 254 AddendumIncluded VOTES 82 71 2 155 | 45.81 1.29 |
| Polling Division Go2 (b) - St. George's Anglican Senior Number of Registered Voters NAME OF CANDIDATES Peter David Claudette Joseph Rejected Ballots Total Ballots Cast Spoilt Ballots | PARTY N.N.P. N.D.C. | 249 Addendum Included VOTES 84 79 1 164 | 48.17 0.61 |
| Polling Division Go3 (a) National Stadium, River Roa Number of Registered Voters NAME OF CANDIDATES Peter David Claudette Joseph Rejected Ballots Total Ballots Cast Spoilt Ballots | d End PARTY N.N.P. N.D.C. | 363 AddendumIncluded VOTES 150 91 0 241 σ | 37.76 |

| - | 11. | T | • | • |
|----------|-------|--------------------|-----|------|
| $P \cap$ | lling | 716 | 710 | inn |
| I U | шшқ | $\boldsymbol{\nu}$ | | 1011 |

| Go ₃ (b)- | National | Stadium. | River | Road End |
|----------------------|-----------------|----------|-------|-----------------|
|----------------------|-----------------|----------|-------|-----------------|

| Number of Registered Voters | 384 | Addendum Included | 0 |
|-----------------------------|--------|-------------------|-----------------|
| NAME OF CANDIDATES | PARTY | VOTES | % Of Votes Cast |
| Peter David | N.N.P. | 156 | 62.90 |
| Claudette Joseph | N.D.C. | 91 | 36.69 |
| Rejected Ballots | | 1 | 0.40 |
| Total Ballots Cast | | 248 | 100.00 |
| Spoilt Ballots | 0 | | |

Go3 (c) -National Stadium, River Road End

| Number of Registered Voters | 388 | Addendum Included | 0 |
|-----------------------------|--------|-------------------|-----------------|
| NAME OF CANDIDATES | PARTY | VOTES | % Of Votes Cast |
| Peter David | N.N.P. | 158 | 58.96 |
| Claudette Joseph | N.D.C. | 109 | 40.67 |
| Rejected Ballots | | 1 | 0.37 |
| Total Ballots Cast | | 268 | 100.00 |
| Spoilt Rallots | 0 | | |

Spoilt Ballots

Polling Division

Go3 (d) National Stadium, River Road End

| Number of Registered Voters | 389 A | ddendum Included | 1 |
|-----------------------------|--------|------------------|-----------------|
| NAME OF CANDIDATES | PARTY | VOTES | % Of Votes Cast |
| Peter David | N.N.P. | 150 | 54.35 |
| Claudette Joseph | N.D.C. | 125 | 45.29 |
| Rejected Ballots | | 1 | 0.36 |
| Total Ballots Cast | | 276 | 100.00 |
| Spoilt Ballots | o | | |

Polling Division

Go₃ (e) National Stadium, River Road End Number of Registered Voters

| Number of Registered Voters | 385 | Addendum Included | 0 |
|-----------------------------|--------|-------------------|-----------------|
| NAME OF CANDIDATES | PARTY | VOTES | % Of Votes Cast |
| Peter David | N.N.P. | 155 | 59.16 |
| Claudette Joseph | N.D.C. | 105 | 40.08 |
| Rejected Ballots | | 2 | 0.76 |
| Total Ballots Cast | | 262 | 100.00 |

 $Spoilt\,Ballots$ o

| Polling Division GO4 Marryshow House Number of Registered Voters NAME OF CANDIDATES Peter David Claudette Joseph Rejected Ballots Total Ballots Cast Spoilt Ballots | PARTY N.N.P. N.D.C. | Police Included 208 Addendum Included VOTES 83 56 0 138 | 40.29 0 0.00 |
|--|---------------------------------|---|-----------------|
| Polling Division Go5 - Norton's Hall, Church Street Number of Registered Voters NAME OF CANDIDATES Peter David Claudette Joseph Rejected Ballots Total Ballots Cast Spoilt Ballots | PARTY N.N.P. N.D.C. | 252 AddendumIncluded VOTES 7: 93 3: 16: | 55.69 3 1.80 |
| Polling Division Go6 Berean Christian Academy, Lucas Stre Number of Registered Voters NAME OF CANDIDATES Peter David Claudette Joseph Rejected Ballots Total Ballots Cast Spoilt Ballots | et PARTY N.N.P. N.D.C. | 389 Addendum Included VOTES 79 137 0 216 | 63.43 |
| Polling Division Go7- St. George's SDA School, Archib Number of Registered Voters NAME OF CANDIDATES Peter David Claudette Joseph Rejected Ballots | ald Avenue PARTY N.N.P. N.D.C. | 419 Addendum Included VOTES 127 | |

Total Ballots Cast

Spoilt Ballots

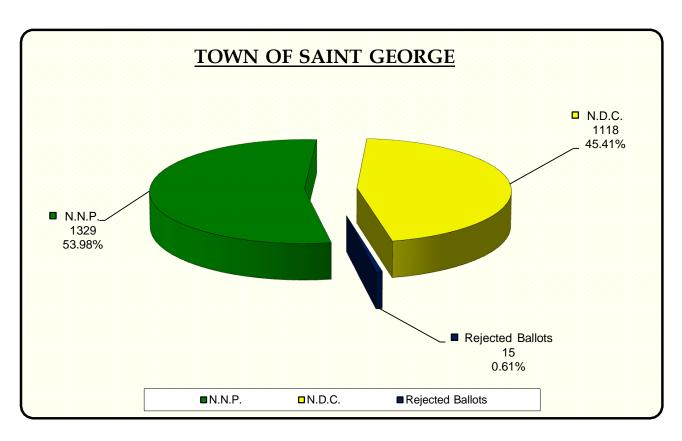
100.00

254

0

Constituency of Town of Saint George [G]

| Polling Divisions Go1 - G10 | P | olice Included | 29 |
|-----------------------------|------------------|------------------|-----------------|
| Number of Registered Voters | 3810 A | ddendum Included | 0 |
| NAME OF CANDIDATES | PARTY | VOTES | % Of Votes Cast |
| Peter David | N.N.P. | 1329 | 53.98 |
| Claudette Joseph | N.D.C. | 1118 | 45.41 |
| - | Rejected Ballots | 15 | 0.61 |
| Total Ballots Cast | | 2462 | 100.00 |
| Spoilt Ballots | 0 | | |



GRENADA GENERAL ELECTIONS 2022

Constituency of Saint George North East (H)

| Polling Division Ho1 (a)- Vendome R.C. School | | | |
|--|---------------|-----------------------|-----------------|
| Number of Registered Voters | | 219 Addendum Included | 0 |
| NAME OF CANDIDATES | PARTY | VOTES | % Of Votes Cast |
| Martin Washington Edwards | G.R.P. | 1 | 0.65 |
| Nimrod Oliver Ollivierre | N.N.P. | 82 | 53.25 |
| Ron Livingston Redhead | N.D.C. | 71 | 46.10 |
| Rejected Ballots | | 0 | 0.00 |
| Total Ballots Cast | | 154 | 100.00 |
| Spoilt Ballots | | 0 | |
| Polling Division | | | |
| Ho1 (b) - Vendome R.C. School | ol | | |
| Number of Registered Voters | | 220 Addendum Included | 0 |
| NAME OF CANDIDATES | PARTY | VOTES | % Of Votes Cast |
| Martin Washington Edwards | G.R.P. | 0 | 0.00 |
| Nimrod Oliver Ollivierre | N.N.P. | 75 | 45.73 |
| Ron Livingston Redhead | N.D.C. | 88 | 53.66 |
| Rejected Ballots | | 1 | 0.61 |
| Total Ballots Cast | | 164 | 100.00 |
| Spoilt Ballots | | 0 | |
| Polling Division | | | |
| Ho2 (a) - New Hampshire Med | dical Station | | |
| Number of Registered Voters | | 405 Addendum Included | 0 |
| NAME OF CANDIDATES | PARTY | VOTES | % Of Votes Cast |
| Martin Washington Edwards | G.R.P. | 1 | 0.35 |
| Nimrod Oliver Ollivierre | N.N.P. | 129 | 45.26 |
| Ron Livingston Redhead | N.D.C. | 154 | 54.04 |
| Rejected Ballots | | 1 | 0.35 |
| Total Ballots Cast | | 285 | 100.00 |
| Spoilt Ballots | | 1 | |
| Polling Division | | | |
| Ho2 (b) - New Hampshire Med | lical Station | | |
| Number of Registered Voters | | 404 Addendum Included | 0 |
| NAME OF CANDIDATES | PARTY | VOTES | % Of Votes Cast |
| Martin Washington Edwards | G.R.P. | 3 | 1.06 |
| Nimrod Oliver Ollivierre | N.N.P. | 123 | 43.62 |
| Ron Livingston Redhead | | | |
| _ | N.D.C. | 154 | 54.61 |
| Rejected Ballots | N.D.C. | 2 | 0.71 |
| _ | N.D.C. | | |

| Polling Division | | | |
|-------------------------------------|--------|-----------------------|-----------------|
| Ho3 Constantine Methodist So | chool | | |
| Number of Registered Voters | | 167 Addendum Included | 0 |
| NAME OF CANDIDATES | PARTY | VOTES | % Of Votes Cast |
| Martin Washington Edwards | G.R.P. | 1 | 0.78 |
| Nimrod Oliver Ollivierre | N.N.P. | 67 | 52.34 |
| Ron Livingston Redhead | N.D.C. | 59 | 46.09 |
| Rejected Ballots | | 1 | 0.78 |
| Total Ballots Cast | | 128 | 100.00 |
| Spoilt Ballots | | 0 | |
| Polling Division | | | |
| Ho4 (a) Boca Secondary School | ol | | |
| Number of Registered Voters | | 337 Addendum Included | 0 |
| NAME OF CANDIDATES | PARTY | VOTES | % Of Votes Cast |
| Martin Washington Edwards | G.R.P. | 1 | 0.40 |
| Nimrod Oliver Ollivierre | N.N.P. | 78 | 31.08 |
| Ron Livingston Redhead | N.D.C. | 172 | 68.53 |
| Rejected Ballots | | 0 | 0.00 |
| Total Ballots Cast | | 251 | 100.00 |
| Spoilt Ballots | | 0 | |
| Polling Division | | | |
| Ho4 (b) Boca Secondary Scho | ol | | |
| Number of Registered Voters | | 364 Addendum Included | 0 |
| NAME OF CANDIDATES | PARTY | VOTES | % Of Votes Cast |
| Martin Washington Edwards | G.R.P. | 3 | |
| Nimrod Oliver Ollivierre | N.N.P. | 87 | |
| Ron Livingston Redhead | N.D.C. | 157 | 63.56 |
| Rejected Ballots | | 0 | 0.00 |
| Total Ballots Cast | | 24 7 | 100.00 |
| Spoilt Ballots | | 1 | |
| Polling Division | | | |
| Ho5 (a) Beaulieu R.C. School | | | |
| Number of Registered Voters | | 386 Addendum Included | 0 |
| NAME OF CANDIDATES | PARTY | VOTES | % Of Votes Cast |

| 1105 (a) Deaulieu K.C. School | | | |
|----------------------------------|--------|-----------------------|-----------------|
| Number of Registered Voters | | 386 Addendum Included | 0 |
| NAME OF CANDIDATES | PARTY | VOTES | % Of Votes Cast |
| Martin Washington Edwards | G.R.P. | 1 | 0.38 |
| Nimrod Oliver Ollivierre | N.N.P. | 100 | 38.17 |
| Ron Livingston Redhead | N.D.C. | 158 | 60.31 |
| Rejected Ballots | | 3 | 1.15 |
| Total Ballots Cast | | 262 | 100.00 |
| Spoilt Ballots | | 0 | |

| - | 11. | т. | • | • |
|----------|-------|--------------------|------|--------------|
| $P \cap$ | lling | 1117 | TIC' | ION |
| I U | mms | $\boldsymbol{\nu}$ | LO. | \mathbf{u} |

| Ho ₅ (b) | Beaulieu | R.C. | School, | Pre S | School De | partment |
|---------------------|----------|------|---------|-------|-----------|----------|
|---------------------|----------|------|---------|-------|-----------|----------|

| Number of Registered Voters | | 366 Addendum Includ | ed | 0 |
|----------------------------------|--------|---------------------|-------------|-----------------|
| NAME OF CANDIDATES | PARTY | VOTES | | % Of Votes Cast |
| Martin Washington Edwards | G.R.P. | | 0 | 0.00 |
| Nimrod Oliver Ollivierre | N.N.P. | | 127 | 45.52 |
| Ron Livingston Redhead | N.D.C. | | 151 | 54.12 |
| Rejected Ballots | | | 1 | 0.36 |
| Total Ballots Cast | | | 2 79 | 100.00 |
| Spoilt Ballots | | 1 | | |

Ho5 (c) Beaulieu R.C. School, Pre School Department

| Number of Registered Voters | | 407 Addei | ndum Included | 0 |
|----------------------------------|--------|-----------|---------------|-----------------|
| NAME OF CANDIDATES | PARTY | | VOTES | % Of Votes Cast |
| Martin Washington Edwards | G.R.P. | | 0 | 0.00 |
| Nimrod Oliver Ollivierre | N.N.P. | | 121 | 42.31 |
| Ron Livingston Redhead | N.D.C. | | 165 | 57.69 |
| Rejected Ballots | | | 0 | 0.00 |
| Total Ballots Cast | | | 286 | 100.00 |
| Spoilt Ballots | | 0 | | |

Polling Division

Ho6 (a) L.A. Purcell's Building, La Mode

| Number of Registered Voters | | 358 Addendum Included | 2 |
|----------------------------------|--------|-----------------------|-----------------|
| NAME OF CANDIDATES | PARTY | VOTES | % Of Votes Cast |
| Martin Washington Edwards | G.R.P. | 0 | 0.00 |
| Nimrod Oliver Ollivierre | N.N.P. | 116 | 44.11 |
| Ron Livingston Redhead | N.D.C. | 146 | 55.51 |
| Rejected Ballots | | 1 | 0.38 |
| Total Ballots Cast | | 263 | 100.00 |
| Spoilt Ballots | | 1 | |

Polling Division

Ho6 (b) - L.A. Purcell's Building, La Mode

| Number of Registered Voters | | 344 Addendum Included | 1 |
|----------------------------------|--------|-----------------------|-----------------|
| NAME OF CANDIDATES | PARTY | VOTES | % Of Votes Cast |
| Martin Washington Edwards | G.R.P. | 0 | 0.00 |
| Nimrod Oliver Ollivierre | N.N.P. | 63 | 27.16 |
| Ron Livingston Redhead | N.D.C. | 169 | 72.84 |
| Rejected Ballots | | 0 | 0.00 |
| Total Ballots Cast | | 232 | 100.00 |
| Spoilt Ballots | | 1 | |

| Polling Division Ho7 (a) St. Mary's R. C. School Number of Registered Voters | l, Tempe | 338 Addendum Includ | led | 1 |
|--|----------------------------|------------------------------|-----------------|--|
| NAME OF CANDIDATES | PARTY | VOTES | | % Of Votes Cast |
| Martin Washington Edwards | G.R.P. | | 0 | 0.00 |
| Nimrod Oliver Ollivierre | N.N.P. | | 94 | 42.34 |
| Ron Livingston Redhead | N.D.C. | | 126 | 56.76 |
| Rejected Ballots | | | 2 | 0.90 |
| Total Ballots Cast | | | 222 | 100.00 |
| Spoilt Ballots | | 0 | | |
| Spont Landt | | · · | | |
| Polling Division | | | | |
| Ho7 (b) St. Mary's R. C. School | , Tempe | | | |
| Number of Registered Voters | · • | 359 Addendum Includ | led | 0 |
| NAME OF CANDIDATES | PARTY | VOTES | | % Of Votes Cast |
| Martin Washington Edwards | G.R.P. | | 0 | 0.00 |
| Nimrod Oliver Ollivierre | N.N.P. | | 88 | 39.64 |
| Ron Livingston Redhead | N.D.C. | | 132 | 59.46 |
| Rejected Ballots | | | 2 | 0.90 |
| Total Ballots Cast | | | 222 | 100.00 |
| Spoilt Ballots | | 3 | | |
| Polling Division Ho7 (c) St. Mary's R. C. School | l, Tempe | | | |
| Number of Registered Voters | | 348 Addendum Includ | led | 1 |
| NAME OF CANDIDATES | PARTY | VOTES | | % Of Votes Cast |
| Martin Washington Edwards | G.R.P. | | 0 | 0.00 |
| Nimrod Oliver Ollivierre | N.N.P. | | 94 | 42.73 |
| Ron Livingston Redhead | N.D.C. | | 126 | 57.27 |
| Rejected Ballots | | | 0 | 0.00 |
| Total Ballots Cast | | : | 220 | 100.00 |
| Spoilt Ballots | | 2 | | |
| Dalling District | | | | |
| Palling Divisian | | | | |
| Polling Division Ho7 (d) St. Mary's R. C. School | Temne | Police Included | | 75 |
| Ho7 (d) St. Mary's R. C. School | , Tempe | Police Included | led | 75 0 |
| Ho7 (d) St. Mary's R. C. School Number of Registered Voters | | 363 Addendum Includ | led | 0 |
| Ho7 (d) St. Mary's R. C. School Number of Registered Voters NAME OF CANDIDATES | PARTY | | | |
| Ho7 (d) St. Mary's R. C. School Number of Registered Voters NAME OF CANDIDATES Martin Washington Edwards | | 363 Addendum Includ | 1 | 0 % Of Votes Cast 0.34 |
| Ho7 (d) St. Mary's R. C. School Number of Registered Voters NAME OF CANDIDATES Martin Washington Edwards Nimrod Oliver Ollivierre | PARTY G.R.P. | 363 Addendum Includ | | 0 % Of Votes Cast |
| Ho7 (d) St. Mary's R. C. School Number of Registered Voters NAME OF CANDIDATES Martin Washington Edwards | PARTY G.R.P. N.N.P. | 363 Addendum Includ | 1 131 | 0 % Of Votes Cast 0.34 44.86 |
| Ho7 (d) St. Mary's R. C. School Number of Registered Voters NAME OF CANDIDATES Martin Washington Edwards Nimrod Oliver Ollivierre Ron Livingston Redhead | PARTY G.R.P. N.N.P. | 363 Addendum Includ VOTES | 1 131 158 | 0 % Of Votes Cast 0.34 44.86 54.11 |

Spoilt Ballots

| Polling Division | | | | | |
|---|--|----------|------------------|---|---|
| Ho7 (e) St. Mary's R. C. School | l, Tempe | | Police Included | | 72 |
| Number of Registered Voters | | 434 | Addendum Include | ed | 0 |
| NAME OF CANDIDATES | PARTY | | VOTES | | % Of Votes Cast |
| Martin Washington Edwards | G.R.P. | | | 2 | 0.84 |
| Nimrod Oliver Ollivierre | N.N.P. | | | 77 | 32.49 |
| Ron Livingston Redhead | N.D.C. | | | 158 | 66.67 |
| Rejected Ballots | | | | 0 | 0.00 |
| Total Ballots Cast | | | : | 23 7 | 100.00 |
| Spoilt Ballots | | 0 | | | |
| Polling Division | | | | | |
| Ho8 (a) Alpha Junior School, | Mt. Parnassus | | | | |
| Number of Registered Voters | | 330 | Addendum Includ | ed | 0 |
| NAME OF CANDIDATES | PARTY | 007 | VOTES | | % Of Votes Cast |
| Martin Washington Edwards | G.R.P. | | , 3123 | 0 | 0.00 |
| Nimrod Oliver Ollivierre | N.N.P. | | | 64 | 27.23 |
| Ron Livingston Redhead | N.D.C. | | | 171 | 72.77 |
| Rejected Ballots | 1112101 | | | 0 | 0.00 |
| Total Ballots Cast | | | | 235 | 100.00 |
| Spoilt Ballots | | 0 | | 200 | 100.00 |
| Spoul Bullots | | U | | | |
| | | | | | |
| Polling Division | | | | | |
| Ho8 (b) Alpha Junior School, | Mt. Parnassus | | | | |
| | | 339 | Addendum Includ | ed | 0 |
| Ho8 (b) Alpha Junior School, Number of Registered Voters NAME OF CANDIDATES | PARTY | 339 | Addendum Includ | ed | 0 % Of Votes Cast |
| Ho8 (b) Alpha Junior School, Number of Registered Voters NAME OF CANDIDATES Martin Washington Edwards | PARTY G.R.P. | 339 | | ed 0 | - |
| Ho8 (b) Alpha Junior School, Number of Registered Voters NAME OF CANDIDATES Martin Washington Edwards Nimrod Oliver Ollivierre | PARTY G.R.P. N.N.P. | 339 | | | % Of Votes Cast |
| Ho8 (b) Alpha Junior School, Number of Registered Voters NAME OF CANDIDATES Martin Washington Edwards Nimrod Oliver Ollivierre Ron Livingston Redhead | PARTY G.R.P. | 339 | | 0 | % Of Votes Cast 0.00 |
| Ho8 (b) Alpha Junior School, Number of Registered Voters NAME OF CANDIDATES Martin Washington Edwards Nimrod Oliver Ollivierre | PARTY G.R.P. N.N.P. | 339 | | 0 66 | % Of Votes Cast 0.00 29.46 |
| Ho8 (b) Alpha Junior School, Number of Registered Voters NAME OF CANDIDATES Martin Washington Edwards Nimrod Oliver Ollivierre Ron Livingston Redhead | PARTY G.R.P. N.N.P. | 339 | | 0 66 158 | % Of Votes Cast 0.00 29.46 70.54 |
| Ho8 (b) Alpha Junior School, Number of Registered Voters NAME OF CANDIDATES Martin Washington Edwards Nimrod Oliver Ollivierre Ron Livingston Redhead Rejected Ballots | PARTY G.R.P. N.N.P. | 339 0 | | 0 66 158 0 | % Of Votes Cast 0.00 29.46 70.54 0.00 |
| Ho8 (b) Alpha Junior School, Number of Registered Voters NAME OF CANDIDATES Martin Washington Edwards Nimrod Oliver Ollivierre Ron Livingston Redhead Rejected Ballots Total Ballots Cast Spoilt Ballots | PARTY G.R.P. N.N.P. | | | 0 66 158 0 | % Of Votes Cast 0.00 29.46 70.54 0.00 |
| Ho8 (b) Alpha Junior School, Number of Registered Voters NAME OF CANDIDATES Martin Washington Edwards Nimrod Oliver Ollivierre Ron Livingston Redhead Rejected Ballots Total Ballots Cast Spoilt Ballots Polling Division | PARTY G.R.P. N.N.P. N.D.C. | | | 0 66 158 0 | % Of Votes Cast 0.00 29.46 70.54 0.00 |
| Ho8 (b) Alpha Junior School, Number of Registered Voters NAME OF CANDIDATES Martin Washington Edwards Nimrod Oliver Ollivierre Ron Livingston Redhead Rejected Ballots Total Ballots Cast Spoilt Ballots Polling Division Ho8 (c) Alpha Junior School, | PARTY G.R.P. N.N.P. N.D.C. | o | VOTES | 0 66 158 0 224 | % Of Votes Cast 0.00 29.46 70.54 0.00 100.00 |
| Ho8 (b) Alpha Junior School, Number of Registered Voters NAME OF CANDIDATES Martin Washington Edwards Nimrod Oliver Ollivierre Ron Livingston Redhead Rejected Ballots Total Ballots Cast Spoilt Ballots Polling Division Ho8 (c) Alpha Junior School, Number of Registered Voters | PARTY G.R.P. N.N.P. N.D.C. | o | VOTES | 0 66 158 0 224 | % Of Votes Cast 0.00 29.46 70.54 0.00 100.00 |
| Ho8 (b) Alpha Junior School, Number of Registered Voters NAME OF CANDIDATES Martin Washington Edwards Nimrod Oliver Ollivierre Ron Livingston Redhead Rejected Ballots Total Ballots Cast Spoilt Ballots Polling Division Ho8 (c) Alpha Junior School, Number of Registered Voters NAME OF CANDIDATES | PARTY G.R.P. N.N.P. N.D.C. Mt. Parnassus PARTY | o | VOTES | 0 66 158 0 224 | % Of Votes Cast 0.00 29.46 70.54 0.00 100.00 |
| Ho8 (b) Alpha Junior School, Number of Registered Voters NAME OF CANDIDATES Martin Washington Edwards Nimrod Oliver Ollivierre Ron Livingston Redhead Rejected Ballots Total Ballots Cast Spoilt Ballots Polling Division Ho8 (c) Alpha Junior School, Number of Registered Voters NAME OF CANDIDATES Martin Washington Edwards | PARTY G.R.P. N.N.P. N.D.C. Mt. Parnassus PARTY G.R.P. | o | VOTES | 0 66 158 0 224 ed | % Of Votes Cast 0.00 29.46 70.54 0.00 100.00 0 % Of Votes Cast 0.00 |
| Ho8 (b) Alpha Junior School, Number of Registered Voters NAME OF CANDIDATES Martin Washington Edwards Nimrod Oliver Ollivierre Ron Livingston Redhead Rejected Ballots Total Ballots Cast Spoilt Ballots Polling Division Ho8 (c) Alpha Junior School, Number of Registered Voters NAME OF CANDIDATES Martin Washington Edwards Nimrod Oliver Ollivierre | PARTY G.R.P. N.N.P. N.D.C. Mt. Parnassus PARTY G.R.P. N.N.P. | o | VOTES | 0 66 158 0 224 ed 0 100 | % Of Votes Cast 0.00 29.46 70.54 0.00 100.00 0 % Of Votes Cast 0.00 41.84 |
| Ho8 (b) Alpha Junior School, Number of Registered Voters NAME OF CANDIDATES Martin Washington Edwards Nimrod Oliver Ollivierre Ron Livingston Redhead Rejected Ballots Total Ballots Cast Spoilt Ballots Polling Division Ho8 (c) Alpha Junior School, Number of Registered Voters NAME OF CANDIDATES Martin Washington Edwards Nimrod Oliver Ollivierre Ron Livingston Redhead | PARTY G.R.P. N.N.P. N.D.C. Mt. Parnassus PARTY G.R.P. | o | VOTES | 0 66 158 0 224 ed 0 100 138 | % Of Votes Cast 0.00 29.46 70.54 0.00 100.00 0 % Of Votes Cast 0.00 41.84 57.74 |
| Ho8 (b) Alpha Junior School, Number of Registered Voters NAME OF CANDIDATES Martin Washington Edwards Nimrod Oliver Ollivierre Ron Livingston Redhead Rejected Ballots Total Ballots Cast Spoilt Ballots Polling Division Ho8 (c) Alpha Junior School, Number of Registered Voters NAME OF CANDIDATES Martin Washington Edwards Nimrod Oliver Ollivierre Ron Livingston Redhead Rejected Ballots | PARTY G.R.P. N.N.P. N.D.C. Mt. Parnassus PARTY G.R.P. N.N.P. | o | VOTES | 0 66 158 0 224 ed 0 100 138 1 | % Of Votes Cast 0.00 29.46 70.54 0.00 100.00 0 % Of Votes Cast 0.00 41.84 57.74 0.42 |
| Ho8 (b) Alpha Junior School, Number of Registered Voters NAME OF CANDIDATES Martin Washington Edwards Nimrod Oliver Ollivierre Ron Livingston Redhead Rejected Ballots Total Ballots Cast Spoilt Ballots Polling Division Ho8 (c) Alpha Junior School, Number of Registered Voters NAME OF CANDIDATES Martin Washington Edwards Nimrod Oliver Ollivierre Ron Livingston Redhead | PARTY G.R.P. N.N.P. N.D.C. Mt. Parnassus PARTY G.R.P. N.N.P. | o | VOTES | 0 66 158 0 224 ed 0 100 138 | % Of Votes Cast 0.00 29.46 70.54 0.00 100.00 0 % Of Votes Cast 0.00 41.84 57.74 |

| T 1 | | ъ. | • | • | |
|------|------|--------------------|------|---|--|
| PAL | lınσ | 1)17 | 716 | sion | |
| I VI | | $\boldsymbol{\nu}$ | 4 TY | ,,,,,,,,,,,,,,,,,,,,,,,,,,,,,,,,,,,,,,, | |

| Number of Registered Voters | | 324 Adde | ndum Included | 0 |
|----------------------------------|--------|----------|---------------|-----------------|
| NAME OF CANDIDATES | PARTY | | VOTES | % Of Votes Cast |
| Martin Washington Edwards | G.R.P. | | 1 | 0.47 |
| Nimrod Oliver Ollivierre | N.N.P. | | 80 | 37.21 |
| Ron Livingston Redhead | N.D.C. | | 134 | 62.33 |
| Rejected Ballots | | | 0 | 0.00 |
| Total Ballots Cast | | | 215 | 100.00 |
| Spoilt Ballots | | 0 | | |

Polling Division Ho9 (b) St. Paul's Government School Number of Registered Voters

| Number of Registered Voters | | 324 Adder | ndum Included | 0 |
|----------------------------------|--------|-----------|---------------|-----------------|
| NAME OF CANDIDATES | PARTY | | VOTES | % Of Votes Cast |
| Martin Washington Edwards | G.R.P. | | 0 | 0.00 |
| Nimrod Oliver Ollivierre | N.N.P. | | 95 | 42.99 |
| Ron Livingston Redhead | N.D.C. | | 126 | 57.01 |
| Rejected Ballots | | | 0 | 0.00 |
| Total Ballots Cast | | | 221 | 100.00 |
| Spoilt Ballots | | 0 | | |

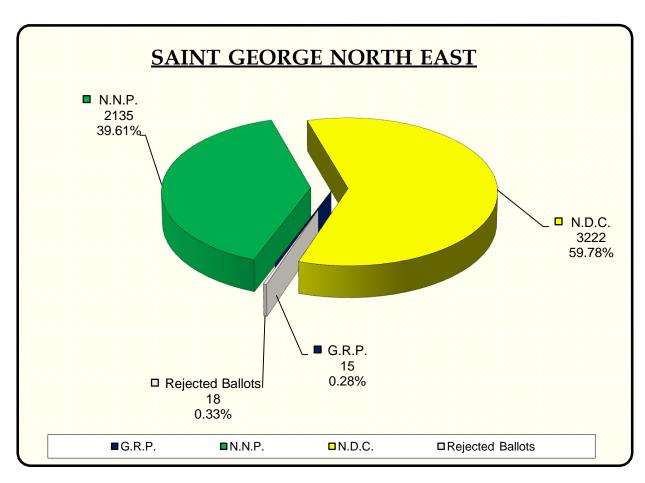
Polling Division

Ho9 (c) St. Paul's Government School

| Number of Registered Voters | | 318 Addendum Included | 0 |
|----------------------------------|--------|-----------------------|-----------------|
| NAME OF CANDIDATES | PARTY | VOTES | % Of Votes Cast |
| Martin Washington Edwards | G.R.P. | 0 | 0.00 |
| Nimrod Oliver Ollivierre | N.N.P. | 78 | 33.91 |
| Ron Livingston Redhead | N.D.C. | 151 | 65.65 |
| Rejected Ballots | | 1 | 0.43 |
| Total Ballots Cast | | 230 | 100.00 |
| Spoilt Ballots | | 4 | |

Constituency of Saint George North East (H)

| Polling Divisions Ho1 - Ho9 | | Police Included | 75 |
|----------------------------------|------------------|------------------------|--------|
| Number of Registered Voters | | 7804 Addendum Included | 0 |
| NAME OF CANDIDATES | PARTY | % Of Votes Cast | |
| Martin Washington Edwards | G.R.P. | 15 | 0.28 |
| Nimrod Oliver Ollivierre | N.N.P. | 2135 | 39.61 |
| Ron Livingston Redhead | N.D.C. | 3222 | 59.78 |
| | Rejected Ballots | 18 | 0.33 |
| Total Ballots Cast | | 5390 | 100.00 |
| Spoilt Ballots | | 21 | |



GRENADA GENERAL ELECTIONS 2022

Constituency of Saint George North West [J]

| Polling Division Jo1 (a) - Fontenoy Commun Number of Registered Voters NAME OF CANDIDATES Gayton Jonathan La Crette Keith Claudius Mitchell Rejected Ballots Total Ballots Cast Spoilt Ballots | PARTY N.D.C. N.N.P. | 405 Addendum Included VOTES 71 193 1 265 | 0 % Of Votes Cast 26.79 72.83 0.38 100.00 |
|---|---------------------------|--|---|
| Polling Division Jo1 (b) - Fontenoy Commun Number of Registered Voters NAME OF CANDIDATES Gayton Jonathan La Crette Keith Claudius Mitchell Rejected Ballots Total Ballots Cast Spoilt Ballots | PARTY N.D.C. N.N.P. | 431 Addendum Included VOTES 82 205 1 288 | 0 % Of Votes Cast 28.47 71.18 0.35 100.00 |
| Polling Division Jo2 (a) - Pier 57, Grand Mal Number of Registered Voters NAME OF CANDIDATES Gayton Jonathan La Crette Keith Claudius Mitchell Rejected Ballots Total Ballots Cast Spoilt Ballots | PARTY N.D.C. N.N.P. | 361 Addendum Included VOTES 47 177 1 225 | 1 % Of Votes Cast 20.89 78.67 0.44 100.00 |
| Polling Division Jo2 (b) - Pier 57, Grand Ma Number of Registered Voters NAME OF CANDIDATES Gayton Jonathan La Crette Keith Claudius Mitchell Rejected Ballots Total Ballots Cast Spoilt Ballots | PARTY N.D.C. N.N.P. | 366 Addendum Included VOTES 58 185 0 243 O | 0 % Of Votes Cast 23.87 76.13 0.00 100.00 |

| Polling Division Jo2 (c) - Pier 57, Grand Mal Number of Registered Voters NAME OF CANDIDATES Gayton Jonathan La Crette Keith Claudius Mitchell Rejected Ballots Total Ballots Cast Spoilt Ballots | PARTY N.D.C. N.N.P. | 360 Addendum Included VOTES 51 157 0 208 | 1 % Of Votes Cast 24.52 75.48 0.00 100.00 |
|---|------------------------------------|--|---|
| Polling Division Jo3 (a) - Mt. Moritz Anglica Number of Registered Voters NAME OF CANDIDATES Gayton Jonathan La Crette Keith Claudius Mitchell Rejected Ballots Total Ballots Cast Spoilt Ballots | n School PARTY N.D.C. N.N.P. | 257 Addendum Included VOTES 41 104 1 146 | |
| Polling Division Jo3 (b) - Mt. Moritz Anglica Number of Registered Voters NAME OF CANDIDATES Gayton Jonathan La Crette Keith Claudius Mitchell Rejected Ballots Total Ballots Cast Spoilt Ballots | PARTY N.D.C. N.N.P. | 257 Addendum Included VOTES 59 109 0 168 O | |
| Polling Division Jo4 (a) - Happy Hill R.C. Some Number of Registered Voters NAME OF CANDIDATES Gayton Jonathan La Crette Keith Claudius Mitchell Rejected Ballots Total Ballots Cast Spoilt Ballots | chool PARTY N.D.C. N.N.P. | Police Included 379 Addendum Included VOTES 62 208 0 270 | 37 0 % Of Votes Cast 22.96 77.04 0.00 100.00 |

| Polling Division | | | |
|--|------------------|-----------------------|-----------------|
| Jo4 (b) - Happy Hill R.C. Sc | hool | | |
| Number of Registered Voters | 11001 | 345 Addendum Included | 0 |
| NAME OF CANDIDATES | PARTY | VOTES | % Of Votes Cast |
| Gayton Jonathan La Crette | N.D.C. | 50 | 20.92 |
| Keith Claudius Mitchell | N.N.P. | 188 | 78.66 |
| Rejected Ballots | 1,11,11,1 | 1 | 0.42 |
| Total Ballots Cast | | 239 | 100.00 |
| Spoilt Ballots | | 0 | |
| Polling Division | | | |
| Jo4 (c) - Happy Hill R.C. So | hool | | |
| Number of Registered Voters | 11001 | 353 Addendum Included | 0 |
| NAME OF CANDIDATES | PARTY | VOTES | % Of Votes Cast |
| Gayton Jonathan La Crette | N.D.C. | 28 | 14.21 |
| Keith Claudius Mitchell | N.N.P. | 168 | 85.28 |
| Rejected Ballots | | 1 | 0.51 |
| Total Ballots Cast | | 197 | 100.00 |
| Spoilt Ballots | | 0 | |
| Polling Division | | | |
| Jo5 (a) - Brizan Communit | y Centre | | |
| Number of Registered Voters | • | 283 Addendum Included | 0 |
| NAME OF CANDIDATES | PARTY | VOTES | % Of Votes Cast |
| Gayton Jonathan La Crette | N.D.C. | 41 | 20.71 |
| Keith Claudius Mitchell | N.N.P. | 156 | 78.79 |
| Rejected Ballots | | 1 | 0.51 |
| Total Ballots Cast | | 198 | 100.00 |
| Spoilt Ballots | | 0 | |
| Polling Division | | | |
| Jo5 (b) - Brizan Communit | y Centre | | |
| Number of Registered Voters | | 314 Addendum Included | 0 |
| NAME OF CANDIDATES | PARTY | VOTES | % Of Votes Cast |
| | | | |
| Gayton Jonathan La Crette Keith Claudius Mitchell | N.D.C. N.N.P. | 28 188 | 12.90 86.64 |

0

Rejected Ballots

Spoilt Ballots

Total Ballots Cast

100.00

0.46

1

217

Polling Division Jo6 - Anglican Church Building, Grenville Vale

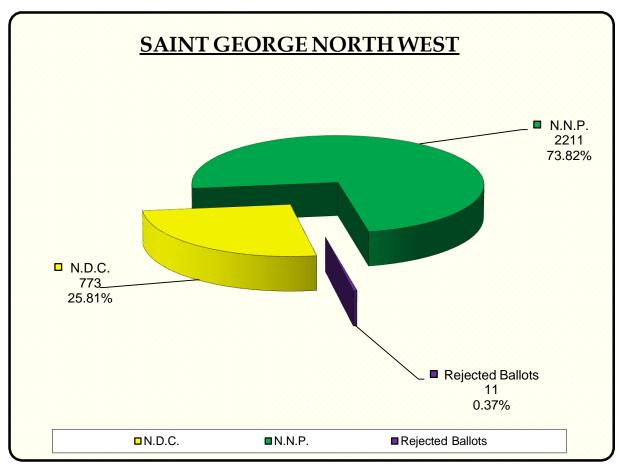
| Number of Registered Voters | | 98 Addendum Includ | ed | 0 |
|--------------------------------|--------|--------------------|----|-----------------|
| NAME OF CANDIDATES | PARTY | VOTES | | % Of Votes Cast |
| Gayton Jonathan La Crette | N.D.C. | | 36 | 46.75 |
| Keith Claudius Mitchell | N.N.P. | | 40 | 51.95 |
| Rejected Ballots | | | 1 | 1.30 |
| Total Ballots Cast | | | 77 | 100.00 |
| Spoilt Ballots | | 0 | | |

Polling Division Jo7 - Willis Community Centre

| Number of Registered Voters | | 364 Addendum Included | 0 |
|--------------------------------|--------|-----------------------|-----------------|
| NAME OF CANDIDATES | PARTY | VOTES | % Of Votes Cast |
| Gayton Jonathan La Crette | N.D.C. | 119 | 46.85 |
| Keith Claudius Mitchell | N.N.P. | 133 | 52.36 |
| Rejected Ballots | | 2 | 0.79 |
| Total Ballots Cast | | 254 | 100.00 |
| Spoilt Ballots | | 0 | |

Constituency of Saint George North West [J]

| Polling Divisions Jo1 - Jo7 | | Police Included | 37 |
|-----------------------------|------------------|------------------------|-----------------|
| Number of Registered Voters | | 4573 Addendum Included | 2 |
| NAME OF CANDIDATES | PARTY | VOTES | % Of Votes Cast |
| Gayton Jonathan La Crette | N.D.C. | 773 | 25.81 |
| Keith Claudius Mitchell | N.N.P. | 2211 | 73.82 |
| | Rejected Ballots | 11 | 0.37 |
| Total Ballots Cast | | 2995 | 100.00 |
| Spoilt Ballots | | 0 | |



GRENADA GENERAL ELECTIONS 2022

Constituency of Saint George South East [K]

| Polling Division | | | | |
|--|---|---------------|--|---|
| Ko1 - Anglican High School | | | | • |
| Number of Registered Voters | PARTY | 200 Addendu | m included DTES | 0 % Of Votos Cost |
| NAME OF CANDIDATES | | VC | _ | % Of Votes Cast |
| Clarence Gregory Bowen | N.N.P. G.R.P. | | 76 | 58.02 |
| Dennyka Checkley Nicholas Bassanio | I.F.P. | | 0 | 0.00 |
| Philip Alfred Telesford | N.D.C. | | 0 | 0.00 |
| <u> -</u> | N.D.C. | | 55 | 41.98 |
| Rejected Ballots Total Ballots Cast | | | 0 | 0.00 |
| | | | 131 | 100.00 |
| Spoilt Ballots | | 0 | | |
| Polling Division | | | | |
| Ko2 (a) - Springs Open Bible | Church | | | |
| Number of Registered Voters | | 193 Addendu | m Included | 1 |
| NAME OF CANDIDATES | PARTY | | OTES | % Of Votes Cast |
| Clarence Gregory Bowen | N.N.P. | | 61 | 45.86 |
| Dennyka Checkley | G.R.P. | | 0 | 0.00 |
| Nicholas Bassanio | I.F.P. | | 0 | 0.00 |
| Philip Alfred Telesford | N.D.C. | | 72 | 54.14 |
| Rejected Ballots | | | Ó | 0.00 |
| Total Ballots Cast | | | 133 | 100.00 |
| Spoilt Ballots | | o | 00 | |
| | | | | |
| Polling Division Ko2 (b) - Springs Open Bible Number of Registered Voters | e Church | 205 Addendu | m Included | 0 |
| Ko2 (b) - Springs Open Bible Number of Registered Voters | | 205 Addendu | | 0 % Of Votes Cast |
| Ko2 (b) - Springs Open Bible Number of Registered Voters NAME OF CANDIDATES | PARTY | _ | OTES | % Of Votes Cast |
| Ko2 (b) - Springs Open Bible Number of Registered Voters NAME OF CANDIDATES Clarence Gregory Bowen | PARTY N.N.P. | _ | OTES 70 | % Of Votes Cast 50.00 |
| Ko2 (b) - Springs Open Bible Number of Registered Voters NAME OF CANDIDATES Clarence Gregory Bowen Dennyka Checkley | PARTY N.N.P. G.R.P. | _ | OTES 70 1 | % Of Votes Cast 50.00 0.71 |
| Ko2 (b) - Springs Open Bible Number of Registered Voters NAME OF CANDIDATES Clarence Gregory Bowen Dennyka Checkley Nicholas Bassanio | PARTY N.N.P. G.R.P. I.F.P. | _ | OTES 70 1 0 | % Of Votes Cast 50.00 0.71 0.00 |
| Ko2 (b) - Springs Open Bible Number of Registered Voters NAME OF CANDIDATES Clarence Gregory Bowen Dennyka Checkley Nicholas Bassanio Philip Alfred Telesford | PARTY N.N.P. G.R.P. | _ | OTES 70 1 0 67 | % Of Votes Cast 50.00 0.71 0.00 47.86 |
| Ko2 (b) - Springs Open Bible Number of Registered Voters NAME OF CANDIDATES Clarence Gregory Bowen Dennyka Checkley Nicholas Bassanio Philip Alfred Telesford Rejected Ballots | PARTY N.N.P. G.R.P. I.F.P. | _ | OTES 70 1 0 67 2 | % Of Votes Cast 50.00 0.71 0.00 47.86 1.43 |
| Ko2 (b) - Springs Open Bible Number of Registered Voters NAME OF CANDIDATES Clarence Gregory Bowen Dennyka Checkley Nicholas Bassanio Philip Alfred Telesford Rejected Ballots Total Ballots Cast | PARTY N.N.P. G.R.P. I.F.P. | VC | OTES 70 1 0 67 | % Of Votes Cast 50.00 0.71 0.00 47.86 |
| Ko2 (b) - Springs Open Bible Number of Registered Voters NAME OF CANDIDATES Clarence Gregory Bowen Dennyka Checkley Nicholas Bassanio Philip Alfred Telesford Rejected Ballots Total Ballots Cast Spoilt Ballots | PARTY N.N.P. G.R.P. I.F.P. | _ | OTES 70 1 0 67 2 | % Of Votes Cast 50.00 0.71 0.00 47.86 1.43 |
| Ko2 (b) - Springs Open Bible Number of Registered Voters NAME OF CANDIDATES Clarence Gregory Bowen Dennyka Checkley Nicholas Bassanio Philip Alfred Telesford Rejected Ballots Total Ballots Cast Spoilt Ballots Polling Division | PARTY N.N.P. G.R.P. I.F.P. N.D.C. | VC | OTES 70 1 0 67 2 | % Of Votes Cast 50.00 0.71 0.00 47.86 1.43 |
| Ko2 (b) - Springs Open Bible Number of Registered Voters NAME OF CANDIDATES Clarence Gregory Bowen Dennyka Checkley Nicholas Bassanio Philip Alfred Telesford Rejected Ballots Total Ballots Cast Spoilt Ballots Polling Division Ko3 - Calivigny Community Comm | PARTY N.N.P. G.R.P. I.F.P. N.D.C. | o | OTES 70 1 0 67 2 140 | % Of Votes Cast 50.00 0.71 0.00 47.86 1.43 100.00 |
| Ko2 (b) - Springs Open Bible Number of Registered Voters NAME OF CANDIDATES Clarence Gregory Bowen Dennyka Checkley Nicholas Bassanio Philip Alfred Telesford Rejected Ballots Total Ballots Cast Spoilt Ballots Polling Division Ko3 - Calivigny Community O Number of Registered Voters | PARTY N.N.P. G.R.P. I.F.P. N.D.C. | O 395 Addendu | 70 1 0 67 2 140 | % Of Votes Cast 50.00 0.71 0.00 47.86 1.43 100.00 |
| Ko2 (b) - Springs Open Bible Number of Registered Voters NAME OF CANDIDATES Clarence Gregory Bowen Dennyka Checkley Nicholas Bassanio Philip Alfred Telesford Rejected Ballots Total Ballots Cast Spoilt Ballots Polling Division Ko3 - Calivigny Community O Number of Registered Voters NAME OF CANDIDATES | PARTY N.N.P. G.R.P. I.F.P. N.D.C. | O 395 Addendu | 70 1 0 67 2 140 | % Of Votes Cast 50.00 0.71 0.00 47.86 1.43 100.00 |
| Ko2 (b) - Springs Open Bible Number of Registered Voters NAME OF CANDIDATES Clarence Gregory Bowen Dennyka Checkley Nicholas Bassanio Philip Alfred Telesford Rejected Ballots Total Ballots Cast Spoilt Ballots Polling Division Ko3 - Calivigny Community O Number of Registered Voters NAME OF CANDIDATES Clarence Gregory Bowen | PARTY N.N.P. G.R.P. I.F.P. N.D.C. Center PARTY N.N.P. | O 395 Addendu | 70 1 0 67 2 140 m Included DTES 85 | % Of Votes Cast 50.00 0.71 0.00 47.86 1.43 100.00 % Of Votes Cast 31.95 |
| Ko2 (b) - Springs Open Bible Number of Registered Voters NAME OF CANDIDATES Clarence Gregory Bowen Dennyka Checkley Nicholas Bassanio Philip Alfred Telesford Rejected Ballots Total Ballots Cast Spoilt Ballots Polling Division Ko3 - Calivigny Community O Number of Registered Voters NAME OF CANDIDATES Clarence Gregory Bowen Dennyka Checkley | PARTY N.N.P. G.R.P. I.F.P. N.D.C. Center PARTY N.N.P. G.R.P. | O 395 Addendu | 70 1 0 67 2 140 m Included DTES 85 1 | % Of Votes Cast 50.00 0.71 0.00 47.86 1.43 100.00 % Of Votes Cast 31.95 0.38 |
| Ko2 (b) - Springs Open Bible Number of Registered Voters NAME OF CANDIDATES Clarence Gregory Bowen Dennyka Checkley Nicholas Bassanio Philip Alfred Telesford Rejected Ballots Total Ballots Cast Spoilt Ballots Polling Division Ko3 - Calivigny Community Community Number of Registered Voters NAME OF CANDIDATES Clarence Gregory Bowen Dennyka Checkley Nicholas Bassanio | PARTY N.N.P. G.R.P. I.F.P. N.D.C. Center PARTY N.N.P. G.R.P. I.F.P. | O 395 Addendu | 70 1 0 67 2 140 m Included DTES 85 1 0 | % Of Votes Cast 50.00 0.71 0.00 47.86 1.43 100.00 % Of Votes Cast 31.95 0.38 0.00 |
| Ko2 (b) - Springs Open Bible Number of Registered Voters NAME OF CANDIDATES Clarence Gregory Bowen Dennyka Checkley Nicholas Bassanio Philip Alfred Telesford Rejected Ballots Total Ballots Cast Spoilt Ballots Polling Division Ko3 - Calivigny Community Community Number of Registered Voters NAME OF CANDIDATES Clarence Gregory Bowen Dennyka Checkley Nicholas Bassanio Philip Alfred Telesford | PARTY N.N.P. G.R.P. I.F.P. N.D.C. Center PARTY N.N.P. G.R.P. | O 395 Addendu | 70 1 0 67 2 140 m Included DTES 85 1 0 180 | % Of Votes Cast 50.00 0.71 0.00 47.86 1.43 100.00 % Of Votes Cast 31.95 0.38 0.00 67.67 |
| Ko2 (b) - Springs Open Bible Number of Registered Voters NAME OF CANDIDATES Clarence Gregory Bowen Dennyka Checkley Nicholas Bassanio Philip Alfred Telesford Rejected Ballots Total Ballots Cast Spoilt Ballots Polling Division Ko3 - Calivigny Community On Number of Registered Voters NAME OF CANDIDATES Clarence Gregory Bowen Dennyka Checkley Nicholas Bassanio Philip Alfred Telesford Rejected Ballots | PARTY N.N.P. G.R.P. I.F.P. N.D.C. Center PARTY N.N.P. G.R.P. I.F.P. | O 395 Addendu | 70 1 0 67 2 140 m Included DTES 85 1 0 180 0 | % Of Votes Cast 50.00 0.71 0.00 47.86 1.43 100.00 % Of Votes Cast 31.95 0.38 0.00 67.67 0.00 |
| Ko2 (b) - Springs Open Bible Number of Registered Voters NAME OF CANDIDATES Clarence Gregory Bowen Dennyka Checkley Nicholas Bassanio Philip Alfred Telesford Rejected Ballots Total Ballots Cast Spoilt Ballots Polling Division Ko3 - Calivigny Community Community Number of Registered Voters NAME OF CANDIDATES Clarence Gregory Bowen Dennyka Checkley Nicholas Bassanio Philip Alfred Telesford | PARTY N.N.P. G.R.P. I.F.P. N.D.C. Center PARTY N.N.P. G.R.P. I.F.P. | O 395 Addendu | 70 1 0 67 2 140 m Included DTES 85 1 0 180 | % Of Votes Cast 50.00 0.71 0.00 47.86 1.43 100.00 % Of Votes Cast 31.95 0.38 0.00 67.67 |

| | | • | | • | | | _ | | | • | | | _ | - |
|---|---|----|---|----|---|----|---|---|---|---|---|----|-----|---|
| M | n | 1 | S | 71 | 7 |)1 | • | g | n | 1 | H | n | μ | |
| , | u | ١. | | , | | , | | 2 | | | | ., | г (| |

| Number of Registered Voters | 294 | Addendum Included | 0 |
|-----------------------------|--------|-------------------|-----------------|
| NAME OF CANDIDATES | PARTY | VOTES | % Of Votes Cast |
| Clarence Gregory Bowen | N.N.P. | 69 | 32.09 |
| Dennyka Checkley | G.R.P. | 0 | 0.00 |
| Nicholas Bassanio | I.F.P. | 3 | 1.40 |
| Philip Alfred Telesford | N.D.C. | 143 | 66.51 |
| Rejected Ballots | | 0 | 0.00 |
| Total Ballots Cast | | 215 | 100.00 |
| Spoilt Ballots | 0 | | |

Polling Division Ko4 (b) - St. Paul's Anglican Church

| Number of Registered Voters | | Addendum Included | 0 |
|-----------------------------|--------|-------------------|-----------------|
| NAME OF CANDIDATES | PARTY | VOTES | % Of Votes Cast |
| Clarence Gregory Bowen | N.N.P. | 75 | 36.06 |
| Dennyka Checkley | G.R.P. | 0 | 0.00 |
| Nicholas Bassanio | I.F.P. | 8 | 3.85 |
| Philip Alfred Telesford | N.D.C. | 125 | 60.10 |
| Rejected Ballots | | 0 | 0.00 |
| Total Ballots Cast | | 208 | 100.00 |
| Spoilt Ballots | 0 | | |

Polling Division Ko4 (c) - St. Paul's Anglican Church

| Number of Registered Voters | 290 | Addendum Included | 0 |
|-----------------------------|--------|-------------------|-----------------|
| NAME OF CANDIDATES | PARTY | VOTES | % Of Votes Cast |
| Clarence Gregory Bowen | N.N.P. | 90 | 44.12 |
| Dennyka Checkley | G.R.P. | 0 | 0.00 |
| Nicholas Bassanio | I.F.P. | 4 | 1.96 |
| Philip Alfred Telesford | N.D.C. | 109 | 53.43 |
| Rejected Ballots | | 1 | 0.49 |
| Total Ballots Cast | | 204 | 100.00 |
| Spoilt Ballots | o | | |

Polling Division Ko₅ - Bethel Methodist Church Hall

| Number of Registered Voters | 383 | 3 Police included | 35 |
|-----------------------------|--------|-------------------|-----------------|
| NAME OF CANDIDATES | PARTY | VOTES | % Of Votes Cast |
| Clarence Gregory Bowen | N.N.P. | 116 | 45.14 |
| Dennyka Checkley | G.R.P. | 1 | 0.39 |
| Nicholas Bassanio | I.F.P. | 2 | 0.78 |
| Philip Alfred Telesford | N.D.C. | 138 | 53.70 |
| Rejected Ballots | | 0 | 0.00 |
| Total Ballots Cast | | 25 7 | 100.00 |
| Spoilt Ballots | 0 |) | |
| | | | |

| Ko6 - N | Ir. Stephen | Gellineau's | Shop, | Hope Vale |
|---------|-------------|-------------|-------|-----------|
|---------|-------------|-------------|-------|-----------|

| Number of Registered Voters | 257 | Addendum Included | 0 |
|-----------------------------|--------|-------------------|-----------------|
| NAME OF CANDIDATES | PARTY | VOTES | % Of Votes Cast |
| Clarence Gregory Bowen | N.N.P. | 63 | 35.20 |
| Dennyka Checkley | G.R.P. | 0 | 0.00 |
| Nicholas Bassanio | I.F.P. | 2 | 1.12 |
| Philip Alfred Telesford | N.D.C. | 114 | 63.69 |
| Rejected Ballots | | 0 | 0.00 |
| Total Ballots Cast | | 179 | 100.00 |
| Spoilt Ballots | 0 | | |

Polling Division Ko7 (a) - La Borie Community Centre

| Number of Registered Voters | 339 | Addendum Included | 0 |
|-----------------------------|--------|-------------------|-----------------|
| NAME OF CANDIDATES | PARTY | VOTES | % Of Votes Cast |
| Clarence Gregory Bowen | N.N.P. | 111 | 45.12 |
| Dennyka Checkley | G.R.P. | 0 | 0.00 |
| Nicholas Bassanio | I.F.P. | 2 | 0.81 |
| Philip Alfred Telesford | N.D.C. | 130 | 52.85 |
| Rejected Ballots | | 3 | 1.22 |
| Total Ballots Cast | | 246 | 100.00 |
| Spoilt Ballots | 0 | | |

Polling Division Ko7 (b) - La Borie Community Centre

| Number of Registered Voters | 34 | 12 Addendum Included | 0 |
|-----------------------------|--------|----------------------|-----------------|
| NAME OF CANDIDATES | PARTY | VOTES | % Of Votes Cast |
| Clarence Gregory Bowen | N.N.P. | 131 | 51.37 |
| Dennyka Checkley | G.R.P. | 0 | 0.00 |
| Nicholas Bassanio | I.F.P. | 3 | 1.18 |
| Philip Alfred Telesford | N.D.C. | 121 | 47.45 |
| Rejected Ballots | | 0 | 0.00 |
| Total Ballots Cast | | 255 | 100.00 |
| Spoilt Ballots | | 1 | |

Polling Division Ko7 (c) - La Borie Community Centre

| Number of Registered Voters | 323 | Addendum Included | 1 |
|-----------------------------|--------|-------------------|-----------------|
| NAME OF CANDIDATES | PARTY | VOTES | % Of Votes Cast |
| Clarence Gregory Bowen | N.N.P. | 110 | 47.01 |
| Dennyka Checkley | G.R.P. | 0 | 0.00 |
| Nicholas Bassanio | I.F.P. | 0 | 0.00 |
| Philip Alfred Telesford | N.D.C. | 123 | 52.56 |
| Rejected Ballots | | 1 | 0.43 |
| Total Ballots Cast | | 234 | 100.00 |
| Spoilt Ballots | 0 | | |

| T 110 | • | - | | • | |
|-------|------|-----|------------|------------------------|----|
| Polli | na | 1 1 | T71 | CI | nn |
| T OIL | 1112 | - | LVI | $\mathbf{D}\mathbf{L}$ | |

| Ko8 (a) - | Marian | Multipur | pose Centre |
|-----------|--------|----------|-------------|
|-----------|--------|----------|-------------|

| Number of Registered Voters | 272 Addendum Included | | |
|-----------------------------|-----------------------|-------|-----------------|
| NAME OF CANDIDATES | PARTY | VOTES | % Of Votes Cast |
| Clarence Gregory Bowen | N.N.P. | 89 | 42.38 |
| Dennyka Checkley | G.R.P. | 0 | 0.00 |
| Nicholas Bassanio | I.F.P. | 0 | 0.00 |
| Philip Alfred Telesford | N.D.C. | 121 | 57.62 |
| Rejected Ballots | | 0 | 0.00 |
| Total Ballots Cast | | 210 | 100.00 |
| Spoilt Ballots | O | | |

Ko8 (b) - Marian Multipurpose Centre

| Number of Registered Voters | 27 | 77 Addendum Included | 0 |
|-----------------------------|--------|----------------------|-----------------|
| NAME OF CANDIDATES | PARTY | VOTES | % Of Votes Cast |
| Clarence Gregory Bowen | N.N.P. | 87 | 45.08 |
| Dennyka Checkley | G.R.P. | 0 | 0.00 |
| Nicholas Bassanio | I.F.P. | 1 | 0.52 |
| Philip Alfred Telesford | N.D.C. | 105 | 54.40 |
| Rejected Ballots | | 0 | 0.00 |
| Total Ballots Cast | | 193 | 100.00 |
| Spoilt Ballots | | 1 | |

Polling Division Ko8 (c) - Marian Multipurpose Centre

| Number of Registered Voters | 267 Addendum Included | | |
|-----------------------------|-----------------------|-------|-----------------|
| NAME OF CANDIDATES | PARTY | VOTES | % Of Votes Cast |
| Clarence Gregory Bowen | N.N.P. | 83 | 44.62 |
| Dennyka Checkley | G.R.P. | 0 | 0.00 |
| Nicholas Bassanio | I.F.P. | 2 | 1.08 |
| Philip Alfred Telesford | N.D.C. | 101 | 54.30 |
| Rejected Ballots | | 0 | 0.00 |
| Total Ballots Cast | | 186 | 100.00 |
| Spoilt Ballots | 0 | | |

Polling Division

Ko9 - NADMA Building, Richmond Hill

| Number of Registered Voters | ; | 323 Addendum Included | 0 |
|-----------------------------|--------|-----------------------|-----------------|
| NAME OF CANDIDATES | PARTY | VOTES | % Of Votes Cast |
| Clarence Gregory Bowen | N.N.P. | 83 | 38.43 |
| Dennyka Checkley | G.R.P. | 1 | 0.46 |
| Nicholas Bassanio | I.F.P. | 3 | 1.39 |
| Philip Alfred Telesford | N.D.C. | 129 | 59.72 |
| Rejected Ballots | | 0 | 0.00 |
| Total Ballots Cast | | 216 | 100.00 |
| Spoilt Ballots | | 0 | |

Polling Division K10 (a) - Morne Jaloux R.C. School

| Number of Registered Voters | 260 | 0 | |
|-----------------------------|--------|-------|-----------------|
| NAME OF CANDIDATES | PARTY | VOTES | % Of Votes Cast |
| Clarence Gregory Bowen | N.N.P. | 82 | 47.95 |
| Dennyka Checkley | G.R.P. | 0 | 0.00 |
| Nicholas Bassanio | I.F.P. | 0 | 0.00 |
| Philip Alfred Telesford | N.D.C. | 89 | 52.05 |
| Rejected Ballots | | 0 | 0.00 |
| Total Ballots Cast | | 171 | 100.00 |
| Spoilt Ballots | (|) | |

Polling Division K10 (b) - Morne Jaloux R.C. School

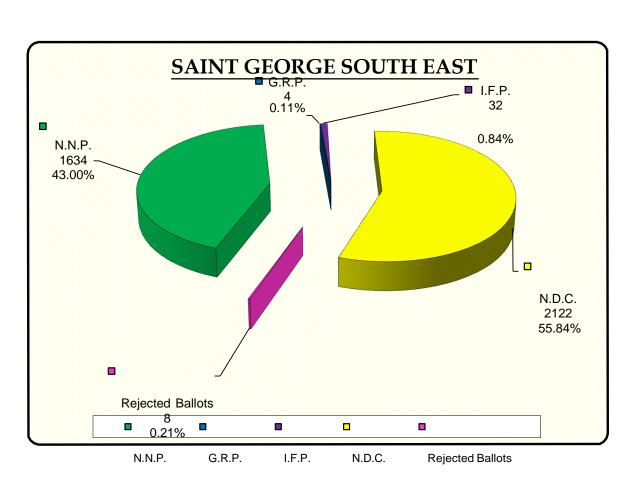
| Number of Registered Voters | 268 Addendum Included | | |
|-----------------------------|-----------------------|-------|-----------------|
| NAME OF CANDIDATES | PARTY | VOTES | % Of Votes Cast |
| Clarence Gregory Bowen | N.N.P. | 97 | 50.00 |
| Dennyka Checkley | G.R.P. | 0 | 0.00 |
| Nicholas Bassanio | I.F.P. | 1 | 0.52 |
| Philip Alfred Telesford | N.D.C. | 96 | 49.48 |
| Rejected Ballots | | 0 | 0.00 |
| Total Ballots Cast | | 194 | 100.00 |
| Spoilt Ballots | 0 | | |

Polling Division K10 (c) - Morne Jaloux R.C. School

| morne subunit | o bellool | | |
|-----------------------------|-----------|-------|-----------------|
| Number of Registered Voters | 261 | 0 | |
| NAME OF CANDIDATES | PARTY | VOTES | % Of Votes Cast |
| Clarence Gregory Bowen | N.N.P. | 56 | 34.57 |
| Dennyka Checkley | G.R.P. | 0 | 0.00 |
| Nicholas Bassanio | I.F.P. | 1 | 0.62 |
| Philip Alfred Telesford | N.D.C. | 104 | 64.20 |
| Rejected Ballots | | 1 | 0.62 |
| Total Ballots Cast | | 162 | 100.00 |
| Spoilt Ballots | 3 | | |

Constituency of Saint George South East [K]

| Polling Divisions K01 - K10 | Po | 35 | |
|-----------------------------|------------------------|-------|-----------------|
| Number of Registered Voters | 5450 Addendum Included | | 0 |
| NAME OF CANDIDATES | PARTY | VOTES | % Of Votes Cast |
| Clarence Gregory Bowen | N.N.P. | 1634 | 43.00 |
| Dennyka Checkley | G.R.P. | 4 | 0.11 |
| Nicholas Bassanio | I.F.P. | 32 | 0.84 |
| Philip Alfred Telesford | N.D.C. | 2122 | 55.84 |
| | Rejected Ballots | 8 | 0.21 |
| Total Ballots Cast | | 3800 | 100.00 |
| Spoilt Ballots | 5 | | |



Constituency of Saint George South [L]

Polling Division

| Lo1 (A) - South St. George Governm | ient School |
|------------------------------------|-------------|
|------------------------------------|-------------|

| Number of Registered Voters | | 317 Addendum Included | 1 |
|------------------------------|--------|-----------------------|-----------------|
| NAME OF CANDIDATES | PARTY | VOTES | % Of Votes Cast |
| Norland Sebastian Cox | N.N.P. | 84 | 41.58 |
| Glenon Mendell Samuel | G.R.P. | 1 | 0.50 |
| Andy Joseph Williams | N.D.C. | 117 | 57.92 |
| Rejected Ballots | | 0 | 0.00 |
| Total Ballots Cast | | 202 | 100.00 |
| Spoilt Ballots | | 0 | |

Polling Division

Lo1 (B) - South St. George Government School

| Number of Registered Voters | | 319 Addendum Included | 0 |
|------------------------------|--------|-----------------------|-----------------|
| NAME OF CANDIDATES | PARTY | VOTES | % Of Votes Cast |
| Norland Sebastian Cox | N.N.P. | 93 | 43.26 |
| Glenon Mendell Samuel | G.R.P. | О | 0.00 |
| Andy Joseph Williams | N.D.C. | 122 | 56.74 |
| Rejected Ballots | | 0 | 0.00 |
| Total Ballots Cast | | 215 | 100.00 |
| Spoilt Rallots | | 0 | |

Spoilt Ballots

Polling Division

Lo1 (C) - South St. George Government School

| ` ' | | | |
|------------------------------|--------|-----------------------|-----------------|
| Number of Registered Voters | | 314 Addendum Included | 1 |
| NAME OF CANDIDATES | PARTY | VOTES | % Of Votes Cast |
| Norland Sebastian Cox | N.N.P. | 9 | 8 49.75 |
| Glenon Mendell Samuel | G.R.P. | | 2 1.02 |
| Andy Joseph Williams | N.D.C. | 9 | 5 48.22 |
| Rejected Ballots | | | 2 1.02 |
| Total Ballots Cast | | 19 | 7 100.00 |
| Spoilt Ballots | | O | |

Polling Division

Lo1 (D) - South St. George Government School

| | 313 Addendum Included | 1 |
|--------|-----------------------|--|
| PARTY | VOTES | % Of Votes Cast |
| N.N.P. | 69 | 34.85 |
| G.R.P. | | 0.51 |
| N.D.C. | 127 | 7 64.14 |
| | | 0.51 |
| | 198 | 100.00 |
| | 1 | |
| | N.N.P. G.R.P. | PARTY VOTES N.N.P. 69 G.R.P. |

| T | 11. | т. | • | • | |
|----------|-------|---------|---|------|---|
| PO | lling | ·)17 | | รเกท | ١ |
| | | | | | |

| L02 | - | Springs | Child Deve | lopment Centre |
|------------|---|----------------|------------|----------------|
|------------|---|----------------|------------|----------------|

| Number of Registered Voters | | 411 Addendum Included | 0 |
|------------------------------|--------|-----------------------|-----------------|
| NAME OF CANDIDATES | PARTY | VOTES | % Of Votes Cast |
| Norland Sebastian Cox | N.N.P. | 99 | 43.23 |
| Glenon Mendell Samuel | G.R.P. | (| 0.00 |
| Andy Joseph Williams | N.D.C. | 130 | 56.77 |
| Rejected Ballots | | (| 0.00 |
| Total Ballots Cast | | 229 | 100.00 |
| Spoilt Ballots | | 0 | |

Polling Division Lo3 (A) - Woburn Community Centre

| Number of Registered Voters | • | 319 Addendum Included | 0 |
|------------------------------|--------|-----------------------|-----------------|
| NAME OF CANDIDATES | PARTY | VOTES | % Of Votes Cast |
| Norland Sebastian Cox | N.N.P. | 82 | 36.44 |
| Glenon Mendell Samuel | G.R.P. | 2 | 0.89 |
| Andy Joseph Williams | N.D.C. | 141 | 62.67 |
| Rejected Ballots | | 0 | 0.00 |
| Total Ballots Cast | | 225 | 100.00 |
| Spoilt Ballots | | 0 | |

Polling Division

Lo3 (B) - Woburn Community Centre

| Number of Registered Voters | | 323 Addendum Included | 1 |
|------------------------------|--------|-----------------------|-----------------|
| NAME OF CANDIDATES | PARTY | VOTES | % Of Votes Cast |
| Norland Sebastian Cox | N.N.P. | 7 | 32.27 |
| Glenon Mendell Samuel | G.R.P. | (| 0.00 |
| Andy Joseph Williams | N.D.C. | 149 | 67.73 |
| Rejected Ballots | | (| 0.00 |
| Total Ballots Cast | | 220 | 100.00 |
| Spoilt Ballots | | 0 | |

Polling Division Lo4 (A) - Woburn Methodist Church and Church Hall

| Number of Registered Voters | | 381 Addendum Included | 0 |
|-----------------------------|--------|-----------------------|-----------------|
| NAME OF CANDIDATES | PARTY | VOTES | % Of Votes Cast |
| Norland Sebastian Cox | N.N.P. | 104 | 40.31 |
| Glenon Mendell Samuel | G.R.P. | C | 0.00 |
| Andy Joseph Williams | N.D.C. | 153 | 59.30 |
| Rejected Ballots | | 1 | 0.39 |
| Total Ballots Cast | | 258 | 100.00 |
| Spoilt Ballots | | 0 | |

Polling Division

Lo4 (B) - Woburn Methodist Church and Church Hall

| Number of Registered Voters | | 389 Addendum Included | 0 |
|------------------------------|--------|-----------------------|-----------------|
| NAME OF CANDIDATES | PARTY | VOTES | % Of Votes Cast |
| Norland Sebastian Cox | N.N.P. | 115 | 46.94 |
| Glenon Mendell Samuel | G.R.P. | 0 | 0.00 |
| Andy Joseph Williams | N.D.C. | 130 | 53.06 |
| Rejected Ballots | | C | 0.00 |
| Total Ballots Cast | | 245 | 100.00 |
| Spoilt Ballots | | 2 | |

Polling Division

Lo4 (C) - Woburn Methodist Church and Church Hall

| Number of Registered Voters | | 397 Addendum Included | | 1 |
|-----------------------------|--------|-----------------------|-----|-----------------|
| NAME OF CANDIDATES | PARTY | VOTES | | % Of Votes Cast |
| Norland Sebastian Cox | N.N.P. | 1 | 101 | 38.26 |
| Glenon Mendell Samuel | G.R.P. | | 0 | 0.00 |
| Andy Joseph Williams | N.D.C. |] | 161 | 60.98 |
| Rejected Ballots | | | 2 | 0.76 |
| Total Ballots Cast | | 2 | 64 | 100.00 |
| Spoilt Ballots | | 1 | | |

Polling Division

Lo5 (A) - The Church of Jesus Christ of Latter Day Saints

| Log (1) The charen of se | bub chilibt of Lutte | I Duy Sumits | |
|------------------------------|----------------------|-----------------------|-----------------|
| Number of Registered Voters | | 341 Addendum Included | 0 |
| NAME OF CANDIDATES | PARTY | VOTES | % Of Votes Cast |
| Norland Sebastian Cox | N.N.P. | 77 | 35.81 |
| Glenon Mendell Samuel | G.R.P. | 0 | 0.00 |
| Andy Joseph Williams | N.D.C. | 138 | 64.19 |
| Rejected Ballots | | 0 | 0.00 |
| Total Ballots Cast | | 215 | 100.00 |
| Spoilt Ballots | | 1 | |
| | | | |

Polling Division

Lo5 (B) - The Church of Jesus Christ of Latter Day Saints

| • | | | |
|---|--------|---------------------|-----------------|
| Number of Registered Voters | 326 | 6 Addendum Included | 0 |
| NAME OF CANDIDATES | PARTY | VOTES | % Of Votes Cast |
| Norland Sebastian Cox | N.N.P. | 80 | 35.09 |
| Glenon Mendell Samuel | G.R.P. | 1 | 0.44 |
| Andy Joseph Williams | N.D.C. | 146 | 64.04 |
| Rejected Ballots | | 1 | 0.44 |
| Total Ballots Cast | | 228 | 100.00 |
| Spoilt Pallots | 0 | • | |

Spoilt Ballots

Polling Division

Lo6 (A) - School for Special Education, The Limes

| Number of Registered Voters | | 440 Addendum Included | 0 |
|-----------------------------|--------|-----------------------|-----------------|
| NAME OF CANDIDATES | PARTY | VOTES | % Of Votes Cast |
| Norland Sebastian Cox | N.N.P. | 122 | 41.64 |
| Glenon Mendell Samuel | G.R.P. | 0 | 0.00 |
| Andy Joseph Williams | N.D.C. | 170 | 58.02 |
| Rejected Ballots | | 1 | 0.34 |
| Total Ballots Cast | | 293 | 100.00 |
| Spoilt Ballots | | 1 | |

Polling Division

Lo6 (B) - School for Special Education, The Limes

| ` ' | , | | |
|------------------------------|--------|-----------------------|-----------------|
| Number of Registered Voters | 4 | 131 Addendum Included | 1 |
| NAME OF CANDIDATES | PARTY | VOTES | % Of Votes Cast |
| Norland Sebastian Cox | N.N.P. | 131 | 46.13 |
| Glenon Mendell Samuel | G.R.P. | 0 | 0.00 |
| Andy Joseph Williams | N.D.C. | 152 | 53.52 |
| Rejected Ballots | | 1 | 0.35 |
| Total Ballots Cast | | 284 | 100.00 |
| Spoilt Ballots | | 0 | |

Polling Division

Lo6 (C) - School for Special Education, The Limes

| Number of Registered Voters | , | 455 Addendum Included | 4 |
|------------------------------|--------|-----------------------|-----------------|
| NAME OF CANDIDATES | PARTY | VOTES | % Of Votes Cast |
| Norland Sebastian Cox | N.N.P. | 100 | 40.49 |
| Glenon Mendell Samuel | G.R.P. | 1 | 0.40 |
| Andy Joseph Williams | N.D.C. | 145 | 58.70 |
| Rejected Ballots | | 1 | 0.40 |
| Total Ballots Cast | | 247 | 100.00 |
| Spoilt Ballots | | 0 | |

Polling Division

Lo6 (D) - School for Special Education, The Limes

| 437 Addendum Included | 1 |
|-----------------------|------------------------|
| Y VOTES | % Of Votes Cast |
| 104 | 39.54 |
| 0 | 0.00 |
| 159 | 60.46 |
| 0 | 0.00 |
| 263 | 100.00 |
| 0 | |
| , | VOTES 104 0 159 0 263 |

| Polling Division Lo7 (A) - Blessed Sacrament Number of Registered Voters | R.C. School | 370 AddendumIncluded | 0 |
|--|-------------|-----------------------|-----------------|
| NAME OF CANDIDATES | PARTY | VOTES | % Of Votes Cast |
| Norland Sebastian Cox | N.N.P. | 88 | 38.77 |
| Glenon Mendell Samuel | G.R.P. | O | 0.00 |
| Andy Joseph Williams | N.D.C. | 139 | 61.23 |
| Rejected Ballots | | О | 0.00 |
| Total Ballots Cast | | 227 | 100.00 |
| Spoilt Ballots | | 0 | |
| Polling Division | | | |
| Lo7 (B) - Blessed Sacrament | R.C. School | | |
| Number of Registered Voters | | 370 Addendum Included | 0 |
| NAME OF CANDIDATES | PARTY | VOTES | % Of Votes Cast |
| Norland Sebastian Cox | N.N.P. | 89 | 39.04 |
| Glenon Mendell Samuel | G.R.P. | 0 | 0.00 |
| Andy Joseph Williams | N.D.C. | 139 | 60.96 |
| Rejected Ballots | | 0 | 0.00 |
| Total Ballots Cast | | 228 | 100.00 |
| Spoilt Ballots | | 0 | |
| Polling Division | | | |
| Lo7 (C) - Blessed Sacrament | R.C. School | | |
| Number of Registered Voters | | 370 Addendum Included | 0 |
| NAME OF CANDIDATES | PARTY | VOTES | % Of Votes Cast |
| Norland Sebastian Cox | N.N.P. | 119 | 53.13 |
| Glenon Mendell Samuel | G.R.P. | 0 | 0.00 |
| Andy Joseph Williams | N.D.C. | 105 | 46.88 |
| Rejected Ballots | | 0 | 0.00 |
| Total Ballots Cast | | 224 | 100.00 |
| Spoilt Ballots | | 0 | |
| Polling Division | | | |
| Lo7 (D) - Blessed Sacrament l | R.C. School | | |
| Number of Registered Voters | | 371 Addendum Included | 1 |
| NAME OF CANDIDATES | PARTY | VOTES | % Of Votes Cast |
| Norland Sebastian Cox | N.N.P. | 97 | 44.91 |
| Glenon Mendell Samuel | G.R.P. | 0 | 0.00 |
| Andy Joseph Williams | N.D.C. | 119 | 55.09 |
| Rejected Ballots | | 0 | 0.00 |
| Total Ballots Cast | | 216 | 100.00 |
| | | | |

| Polling Division Lo7 (E) - Blessed Sacrament Number of Registered Voters | R.C. School | 374 AddendumIncluded | 0 |
|---|--|---|---|
| NAME OF CANDIDATES | PARTY | VOTES | % Of Votes Cast |
| Norland Sebastian Cox | N.N.P. | | |
| Glenon Mendell Samuel | G.R.P. | 115 | |
| Andy Joseph Williams | N.D.C. |] | |
| Rejected Ballots | N.D.C. | 119 | 0.40 |
| Total Ballots Cast | | 206 | • |
| | | 236 | 100.00 |
| Spoilt Ballots | | 0 | |
| Polling Division | | | |
| Lo7 (F) - Blessed Sacrament | R.C. School | | |
| Number of Registered Voters | | 369 Addendum Included | 0 |
| NAME OF CANDIDATES | PARTY | VOTES | % Of Votes Cast |
| Norland Sebastian Cox | N.N.P. | 113 | 50.00 |
| Glenon Mendell Samuel | G.R.P. | 1 | 0.44 |
| Andy Joseph Williams | N.D.C. | 111 | 49.12 |
| Rejected Ballots | | 1 | 0.44 |
| Total Ballots Cast | | 226 | 100.00 |
| Spoilt Ballots | | 1 | |
| | | | |
| Polling Division | D.C. Sahaal | | |
| Lo7 (G) - Blessed Sacrament | R.C. School | 959. Addandum Included | 0 |
| Lo7 (G) - Blessed Sacrament Number of Registered Voters | | 353 Addendum Included | 0 % Of Votos Cast |
| Lo7 (G) - Blessed Sacrament Number of Registered Voters NAME OF CANDIDATES | PARTY | VOTES | % Of Votes Cast |
| Lo7 (G) - Blessed Sacrament Number of Registered Voters NAME OF CANDIDATES Norland Sebastian Cox | PARTY N.N.P. | VOTES 100 | % Of Votes Cast 42.92 |
| Lo7 (G) - Blessed Sacrament Number of Registered Voters NAME OF CANDIDATES Norland Sebastian Cox Glenon Mendell Samuel | PARTY N.N.P. G.R.P. | VOTES 100 | % Of Votes Cast 42.92 0.00 |
| Lo7 (G) - Blessed Sacrament Number of Registered Voters NAME OF CANDIDATES Norland Sebastian Cox Glenon Mendell Samuel Andy Joseph Williams | PARTY N.N.P. | VOTES 100 0 131 | % Of Votes Cast 42.92 0.00 56.22 |
| Lo7 (G) - Blessed Sacrament Number of Registered Voters NAME OF CANDIDATES Norland Sebastian Cox Glenon Mendell Samuel Andy Joseph Williams Rejected Ballots | PARTY N.N.P. G.R.P. | VOTES 100 0 131 | % Of Votes Cast 42.92 0.00 56.22 0.86 |
| Lo7 (G) - Blessed Sacrament Number of Registered Voters NAME OF CANDIDATES Norland Sebastian Cox Glenon Mendell Samuel Andy Joseph Williams Rejected Ballots Total Ballots Cast | PARTY N.N.P. G.R.P. | VOTES 100 131 2 233 | % Of Votes Cast 42.92 0.00 56.22 0.86 |
| Lo7 (G) - Blessed Sacrament Number of Registered Voters NAME OF CANDIDATES Norland Sebastian Cox Glenon Mendell Samuel Andy Joseph Williams Rejected Ballots | PARTY N.N.P. G.R.P. | VOTES 100 0 131 | % Of Votes Cast 42.92 0.00 56.22 0.86 |
| Lo7 (G) - Blessed Sacrament Number of Registered Voters NAME OF CANDIDATES Norland Sebastian Cox Glenon Mendell Samuel Andy Joseph Williams Rejected Ballots Total Ballots Cast Spoilt Ballots Polling Division | PARTY N.N.P. G.R.P. N.D.C. | VOTES 100 131 2 233 | % Of Votes Cast 42.92 0.00 56.22 0.86 |
| Lo7 (G) - Blessed Sacrament Number of Registered Voters NAME OF CANDIDATES Norland Sebastian Cox Glenon Mendell Samuel Andy Joseph Williams Rejected Ballots Total Ballots Cast Spoilt Ballots Polling Division Lo8 (A) - Calliste Government | PARTY N.N.P. G.R.P. N.D.C. | VOTES 100 131 2 233 | % Of Votes Cast 42.92 0.00 56.22 0.86 |
| Lo7 (G) - Blessed Sacrament Number of Registered Voters NAME OF CANDIDATES Norland Sebastian Cox Glenon Mendell Samuel Andy Joseph Williams Rejected Ballots Total Ballots Cast Spoilt Ballots Polling Division | PARTY N.N.P. G.R.P. N.D.C. | VOTES 100 131 2 233 | % Of Votes Cast 42.92 0.00 56.22 0.86 |
| Lo7 (G) - Blessed Sacrament Number of Registered Voters NAME OF CANDIDATES Norland Sebastian Cox Glenon Mendell Samuel Andy Joseph Williams Rejected Ballots Total Ballots Cast Spoilt Ballots Polling Division Lo8 (A) - Calliste Government | PARTY N.N.P. G.R.P. N.D.C. | VOTES 100 131 2 233 | % Of Votes Cast 42.92 0.00 56.22 0.86 100.00 |
| Lo7 (G) - Blessed Sacrament Number of Registered Voters NAME OF CANDIDATES Norland Sebastian Cox Glenon Mendell Samuel Andy Joseph Williams Rejected Ballots Total Ballots Cast Spoilt Ballots Polling Division Lo8 (A) - Calliste Government Number of Registered Voters NAME OF CANDIDATES Norland Sebastian Cox | PARTY N.N.P. G.R.P. N.D.C. | VOTES 100 0 131 2 233 1 | % Of Votes Cast 42.92 0.00 56.22 0.86 100.00 % Of Votes Cast |
| Lo7 (G) - Blessed Sacrament Number of Registered Voters NAME OF CANDIDATES Norland Sebastian Cox Glenon Mendell Samuel Andy Joseph Williams Rejected Ballots Total Ballots Cast Spoilt Ballots Polling Division Lo8 (A) - Calliste Government Number of Registered Voters NAME OF CANDIDATES | PARTY N.N.P. G.R.P. N.D.C. ent School | VOTES 100 131 2 233 1 343 AddendumIncluded VOTES | % Of Votes Cast 42.92 0.00 56.22 0.86 100.00 % Of Votes Cast 46.45 |
| Lo7 (G) - Blessed Sacrament Number of Registered Voters NAME OF CANDIDATES Norland Sebastian Cox Glenon Mendell Samuel Andy Joseph Williams Rejected Ballots Total Ballots Cast Spoilt Ballots Polling Division Lo8 (A) - Calliste Government Number of Registered Voters NAME OF CANDIDATES Norland Sebastian Cox | PARTY N.N.P. G.R.P. N.D.C. ent School PARTY N.N.P. | VOTES 100 131 2 233 1 343 AddendumIncluded VOTES 98 | % Of Votes Cast 42.92 0.00 56.22 0.86 100.00 % Of Votes Cast 46.45 0.00 |
| Lo7 (G) - Blessed Sacrament Number of Registered Voters NAME OF CANDIDATES Norland Sebastian Cox Glenon Mendell Samuel Andy Joseph Williams Rejected Ballots Total Ballots Cast Spoilt Ballots Polling Division Lo8 (A) - Calliste Government Number of Registered Voters NAME OF CANDIDATES Norland Sebastian Cox Glenon Mendell Samuel | PARTY N.N.P. G.R.P. N.D.C. PARTY N.N.P. G.R.P. | VOTES 100 131 2 233 1 343 AddendumIncluded VOTES 98 | % Of Votes Cast 42.92 0.00 56.22 0.86 100.00 % Of Votes Cast 46.45 0.00 53.55 |
| Lo7 (G) - Blessed Sacrament Number of Registered Voters NAME OF CANDIDATES Norland Sebastian Cox Glenon Mendell Samuel Andy Joseph Williams Rejected Ballots Total Ballots Cast Spoilt Ballots Polling Division Lo8 (A) - Calliste Government Number of Registered Voters NAME OF CANDIDATES Norland Sebastian Cox Glenon Mendell Samuel Andy Joseph Williams | PARTY N.N.P. G.R.P. N.D.C. PARTY N.N.P. G.R.P. | VOTES 100 131 2 233 1 343 AddendumIncluded VOTES 98 0 113 | % Of Votes Cast 42.92 0.00 56.22 0.86 100.00 % Of Votes Cast 46.45 0.00 53.55 0.00 |
| Lo7 (G) - Blessed Sacrament Number of Registered Voters NAME OF CANDIDATES Norland Sebastian Cox Glenon Mendell Samuel Andy Joseph Williams Rejected Ballots Total Ballots Cast Spoilt Ballots Polling Division Lo8 (A) - Calliste Governme Number of Registered Voters NAME OF CANDIDATES Norland Sebastian Cox Glenon Mendell Samuel Andy Joseph Williams Rejected Ballots | PARTY N.N.P. G.R.P. N.D.C. PARTY N.N.P. G.R.P. | VOTES 100 131 2 233 1 343 AddendumIncluded VOTES 98 0 113 | % Of Votes Cast 42.92 0.00 56.22 0.86 100.00 % Of Votes Cast 46.45 0.00 53.55 0.00 |

| Polling Division | | | |
|------------------------------|------------|-----------------------|-----------------|
| Lo8 (B) - Calliste Governm | ent School | | |
| Number of Registered Voters | | 345 Addendum Included | 1 |
| NAME OF CANDIDATES | PARTY | VOTES | % Of Votes Cast |
| Norland Sebastian Cox | N.N.P. | 95 | 41.85 |
| Glenon Mendell Samuel | G.R.P. | C | |
| Andy Joseph Williams | N.D.C. | 132 | 58.15 |
| Rejected Ballots | | C | |
| Total Ballots Cast | | 227 | 100.00 |
| Spoilt Ballots | | 0 | |
| Polling Division | | | |
| Lo8 (C) - Calliste Governm | ent School | | |
| Number of Registered Voters | | 346 Addendum Included | 0 |
| NAME OF CANDIDATES | PARTY | VOTES | % Of Votes Cast |
| Norland Sebastian Cox | N.N.P. | 74 | 33.48 |
| Glenon Mendell Samuel | G.R.P. | C | |
| Andy Joseph Williams | N.D.C. | 146 | 66.06 |
| Rejected Ballots | | | 0.45 |
| Total Ballots Cast | | 221 | 100.00 |
| Spoilt Ballots | | 0 | |
| Polling Division | | | |
| Lo8 (D) - Calliste Governme | ent School | | |
| Number of Registered Voters | | 348 Addendum Included | 0 |
| NAME OF CANDIDATES | PARTY | VOTES | % Of Votes Cast |
| Norland Sebastian Cox | N.N.P. | 99 | 41.42 |
| Glenon Mendell Samuel | G.R.P. | 0 | |
| Andy Joseph Williams | N.D.C. | 139 | |
| Rejected Ballots | | -07 | |
| Total Ballots Cast | | 239 | 100.00 |
| Spoilt Ballots | | 1 | |
| Polling Division | | | |
| Lo8 (E) - Calliste Governmen | t School | | |
| Number of Registered Voters | | 350 AddendumIncluded | 0 |
| NAME OF CANDIDATES | PARTY | VOTES | % Of Votes Cast |
| Norland Sebastian Cox | N.N.P. | 99 | 42.67 |
| Glenon Mendell Samuel | G.R.P. | C | 0.00 |
| Andy Joseph Williams | N.D.C. | 133 | |
| Rejected Ballots | | | |
| Rejected Danots | | C | 0.00 |

Total Ballots Cast

Spoilt Ballots

100.00

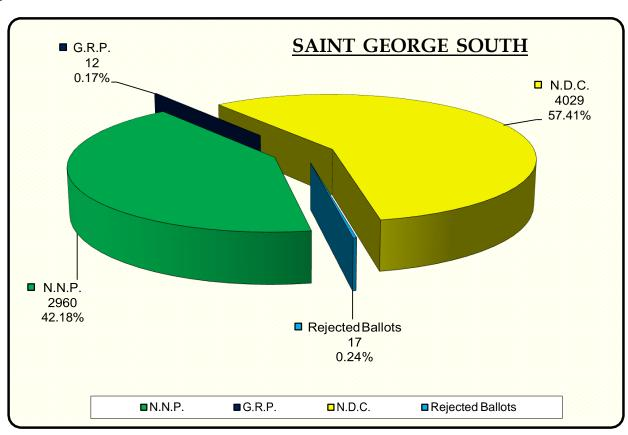
232

0

| Polling Division Lo8 (F) - Calliste Government Number of Registered Voters NAME OF CANDIDATES Norland Sebastian Cox Glenon Mendell Samuel Andy Joseph Williams Rejected Ballots Total Ballots Cast Spoilt Ballots | PARTY N.N.P. G.R.P. N.D.C. | Police Included 423 Addendum Included VOTES 149 0 139 1 289 | 67 0 % Of Votes Cast 51.56 0.00 48.10 0.35 100.00 |
|---|----------------------------|---|---|
| Polling Division Lo8 (G) - Calliste Government S Number of Registered Voters NAME OF CANDIDATES Norland Sebastian Cox Glenon Mendell Samuel Andy Joseph Williams Rejected Ballots Total Ballots Cast Spoilt Ballots | PARTY N.N.P. G.R.P. N.D.C. | 338 Addendum Included VOTES 95 2 129 0 226 | 0 % Of Votes Cast 42.04 0.88 57.08 0.00 100.00 |

Constituency of Saint George South [L]

| Polling Divisions Lo1 - Lo8 | | Police Included | 67 |
|-----------------------------|------------------|-------------------------|-----------------|
| Number of Registered Voters | | 10983 Addendum Included | 12 |
| NAME OF CANDIDATES | PARTY | VOTES | % Of Votes Cast |
| Norland Sebastian Cox | N.N.P. | 2960 | 42.18 |
| Glenon Mendell Samuel | G.R.P. | 12 | 0.17 |
| Andy Joseph Williams | N.D.C. | 4029 | 57.41 |
| | Rejected Ballots | 17 | 0.24 |
| Total Ballots Cast | | 7018 | 100.00 |
| Spoilt Ballots | | 9 | |



Constituency of Saint John [M]

| - | 110 | - | • | • | |
|-----|-------|----|-----|-----|---|
| Po. | lling | Dr | VIS | 510 | n |
| | U | | | | |

| Mo1 (a) - St. John's Anglican School | | Police Included | 72 |
|--------------------------------------|---------|-----------------------|-----------------|
| Number of Registered Voters | | 331 Addendum Included | 0 |
| NAME OF CANDIDATES | PARTY | VOTES | % Of Votes Cast |
| Alvin Martin Da Breo | N.N.P. | 112 | 45.53 |
| Kerryne Zennelle James | N.D.C. | 130 | 52.85 |
| Geoffrev Urias Preudhomme | G.U.L.P | 1 | 0.41 |
| Rejected Ballots | | 3 | 1.22 |
| Total Ballots Cast | | 246 | 100.00 |
| oSpoilt Ballots | | 0 | |

Polling Division

Mo1 (b) - St. John's Anglican School

| Number of Registered Voters | 276 Addendum Included | | 0 |
|----------------------------------|-----------------------|-------|-----------------|
| NAME OF CANDIDATES | PARTY | VOTES | % Of Votes Cast |
| Alvin Martin Da Breo | N.N.P . | 71 | 36.22 |
| Kerryne Zennelle James | N.D.C. | 122 | 62.24 |
| Geoffrey Urias Preudhomme | G.U.L.P | 1 | 0.51 |
| Rejected Ballots | | 2 | 1.02 |
| Total Ballots Cast | | 196 | 100.00 |
| Total Ballots Cast | | | |

Total Ballots Cast

Spoilt Ballots O

Polling Division

Mo2 (a) - St. John's R.C. School - Pre-School Department

| Number of Registered Voters | | 302 Addendum Included | 0 |
|----------------------------------|---------|-----------------------|-----------------|
| NAME OF CANDIDATES | PARTY | VOTES | % Of Votes Cast |
| Alvin Martin Da Breo | N.N.P. | 86 | 41.75 |
| Kerryne Zennelle James | N.D.C. | 119 | 57.77 |
| Geoffrey Urias Preudhomme | G.U.L.P | 0 | |
| Rejected Ballots | | 1 | 0.49 |
| Total Ballots Cast | | 206 | 100.00 |
| Spoilt Ballots | | 0 | |

Polling Division

Mo2 (b) - St. John's R.C. School - Pre-School Department

| 1.10= (b) St. 001111 5 11.01 St. 1001 | | parament | |
|---------------------------------------|---------|-----------------------|-----------------|
| Number of Registered Voters | | 294 Addendum Included | 0 |
| NAME OF CANDIDATES | PARTY | VOTES | % Of Votes Cast |
| Alvin Martin Da Breo | N.N.P. | 83 | 43.01 |
| Kerryne Zennelle James | N.D.C. | 108 | 55.96 |
| Geoffrey Urias Preudhomme | G.U.L.P | 2 | 1.04 |
| Rejected Ballots | | 0 | 0.00 |
| Total Ballots Cast | | 193 | 100.00 |
| Spoilt Ballots | | 0 | |
| | | | |

| - | 11. | T | • | • |
|----------------|--------|--------------------|------|------|
| ν_{α} | lling | 1 117 | 716 | วเกท |
| 10 | 211111 | $\boldsymbol{\nu}$ | A TS | |

Rejected Ballots

Spoilt Ballots

Total Ballots Cast

| Mo2 (c) - | St. John's R.C. School - Pre-School Department |
|-----------|--|
|-----------|--|

| M02 (c) - St. John's R.C. School | l - Pre-School De | epartment | |
|----------------------------------|--------------------------|-----------------------|-----------------|
| Number of Registered Voters | | 304 Addendum Included | 0 |
| NAME OF CANDIDATES | PARTY | VOTES | % Of Votes Cast |
| Alvin Martin Da Breo | N.N.P. | 87 | 43.28 |
| Kerryne Zennelle James | N.D.C. | 112 | 55.72 |
| Geoffrey Urias Preudhomme | G.U.L.P | 1 | 0.50 |
| Rejected Ballots | | 1 | 0.50 |
| Total Ballots Cast | | 201 | 100.00 |
| Spoilt Ballots | | 0 | |
| Polling Division | | | |
| Mo3 (a) - Gouyave Methodist Cl | nurch | | |
| Number of Registered Voters | | 351 Addendum Included | 0 |
| NAME OF CANDIDATES | PARTY | VOTES | % Of Votes Cast |
| Alvin Martin Da Breo | N.N.P. | 123 | 50.00 |
| Kerryne Zennelle James | N.D.C. | 120 | 48.78 |
| Geoffrey Urias Preudhomme | G.U.L.P | 1 | 0.41 |
| Rejected Ballots | | 2 | 0.81 |
| Total Ballots Cast | | 246 | 100.00 |
| Spoilt Ballots | | 0 | |
| Polling Division | | | |
| Mo3 (b) - Gouyave Methodist Chu | ırch | | |
| Number of Registered Voters | | 331 Addendum Included | 0 |
| NAME OF CANDIDATES | PARTY | VOTES | % Of Votes Cast |
| Alvin Martin Da Breo | N.N.P. | 102 | 47.89 |
| Kerryne Zennelle James | N.D.C. | 109 | 51.17 |
| Geoffrey Urias Preudhomme | G.U.L.P | 1 | 0.47 |
| Rejected Ballots | | 1 | 0.47 |
| Total Ballots Cast | | 213 | 100.00 |
| Spoilt Ballots | | 1 | |
| Polling Division | | | |
| Mo4 (a) - Grand Roy Governmen | rt School | | |
| Number of Registered Voters | | 382 AddendumIncluded | 0 |
| NAME OF CANDIDATES | PARTY | VOTES | % Of Votes Cast |
| Alvin Martin Da Breo | N.N.P. | 114 | 44.71 |
| Kerryne Zennelle James | N.D.C. | 137 | 53.73 |
| Geoffrey Urias Preudhomme | G.U.L.P | 1 | 0.39 |
| - 🗸 | - · - · - · - | - | |

1.18

100.00

3

255

2

| Polling Division Mo4 (b) - Grand Roy Government Number of Registered Voters | | 380 AddendumIncluded | 0 |
|--|--|---|--|
| NAME OF CANDIDATES | PARTY | VOTES | % Of Votes Cast |
| Alvin Martin Da Breo | N.N.P. | 149 | 55.60 |
| Kerryne Zennelle James | N.D.C. | 117 | 43.66 |
| Geoffrey Urias Preudhomme | G.U.L.P | 2 | 0.75 |
| Rejected Ballots | | 0 | 0.00 |
| Total Ballots Cast | | 268 | 100.00 |
| Spoilt Ballots | | 0 | |
| Polling Division | | | |
| Mo4 (c) - Grand Roy Government | School | | |
| Number of Registered Voters | | 386 Addendum Included | 0 |
| NAME OF CANDIDATES | PARTY | VOTES | % Of Votes Cast |
| Alvin Martin Da Breo | N.N.P. | 132 | 52.59 |
| Kerryne Zennelle James | N.D.C. | 118 | 47.01 |
| Geoffrey Urias Preudhomme | G.U.L.P | 1 | 0.40 |
| Rejected Ballots | | 0 | 0.00 |
| Total Ballots Cast | | 251 | 100.00 |
| Spoilt Ballots | | 2 | |
| | | | |
| Polling Division | | | |
| Polling Division Mo5 (a) - Concord Government So | chool | | |
| Mo5 (a) - Concord Government So | chool | 323 Addendum Included | 0 |
| | chool PARTY | 323 Addendum Included VOTES | 0 % Of Votes Cast |
| Mo5 (a) - Concord Government So Number of Registered Voters | | | |
| Mo5 (a) - Concord Government So Number of Registered Voters NAME OF CANDIDATES Alvin Martin Da Breo | PARTY | VOTES 121 | % Of Votes Cast |
| Mo5 (a) - Concord Government So Number of Registered Voters NAME OF CANDIDATES Alvin Martin Da Breo Kerryne Zennelle James | PARTY N.N.P. | VOTES | % Of Votes Cast 55.25 |
| Mo5 (a) - Concord Government So Number of Registered Voters NAME OF CANDIDATES Alvin Martin Da Breo Kerryne Zennelle James Geoffrey Urias Preudhomme | PARTY N.N.P. N.D.C. | VOTES 121 97 | % Of Votes Cast 55.25 |
| Mo5 (a) - Concord Government So Number of Registered Voters NAME OF CANDIDATES Alvin Martin Da Breo Kerryne Zennelle James | PARTY N.N.P. N.D.C. | VOTES 121 97 0 | % Of Votes Cast 55.25 44.29 |
| Mo5 (a) - Concord Government So Number of Registered Voters NAME OF CANDIDATES Alvin Martin Da Breo Kerryne Zennelle James Geoffrey Urias Preudhomme Rejected Ballots | PARTY N.N.P. N.D.C. | VOTES 121 97 0 | % Of Votes Cast 55.25 44.29 |
| Mo5 (a) - Concord Government Son Number of Registered Voters NAME OF CANDIDATES Alvin Martin Da Breo Kerryne Zennelle James Geoffrey Urias Preudhomme Rejected Ballots Total Ballots Cast Spoilt Ballots | PARTY N.N.P. N.D.C. | VOTES 121 97 0 1 219 | % Of Votes Cast 55.25 44.29 |
| Mo5 (a) - Concord Government Son Number of Registered Voters NAME OF CANDIDATES Alvin Martin Da Breo Kerryne Zennelle James Geoffrey Urias Preudhomme Rejected Ballots Total Ballots Cast Spoilt Ballots Polling Division | PARTY N.N.P. N.D.C. G.U.L.P | VOTES 121 97 0 1 219 | % Of Votes Cast 55.25 44.29 |
| Mo5 (a) - Concord Government Son Number of Registered Voters NAME OF CANDIDATES Alvin Martin Da Breo Kerryne Zennelle James Geoffrey Urias Preudhomme Rejected Ballots Total Ballots Cast Spoilt Ballots Polling Division Mo5 (b) - Concord Government Son | PARTY N.N.P. N.D.C. G.U.L.P | VOTES 121 97 0 1 219 | % Of Votes Cast 55.25 44.29 0.46 100.00 |
| Mo5 (a) - Concord Government Solumber of Registered Voters NAME OF CANDIDATES Alvin Martin Da Breo Kerryne Zennelle James Geoffrey Urias Preudhomme Rejected Ballots Total Ballots Cast Spoilt Ballots Polling Division Mo5 (b) - Concord Government Solumber of Registered Voters | PARTY N.N.P. N.D.C. G.U.L.P | VOTES 121 97 0 1 219 0 | % Of Votes Cast 55.25 44.29 0.46 100.00 |
| Mo5 (a) - Concord Government Solumber of Registered Voters NAME OF CANDIDATES Alvin Martin Da Breo Kerryne Zennelle James Geoffrey Urias Preudhomme Rejected Ballots Total Ballots Cast Spoilt Ballots Polling Division Mo5 (b) - Concord Government Solumber of Registered Voters NAME OF CANDIDATES | PARTY N.N.P. N.D.C. G.U.L.P | VOTES 121 97 0 1 219 0 325 AddendumIncluded VOTES | % Of Votes Cast 55.25 44.29 0.46 100.00 % Of Votes Cast |
| Mo5 (a) - Concord Government Solumber of Registered Voters NAME OF CANDIDATES Alvin Martin Da Breo Kerryne Zennelle James Geoffrey Urias Preudhomme Rejected Ballots Total Ballots Cast Spoilt Ballots Polling Division Mo5 (b) - Concord Government Solumber of Registered Voters NAME OF CANDIDATES Alvin Martin Da Breo | PARTY N.N.P. N.D.C. G.U.L.P chool PARTY N.N.P. | VOTES 121 97 0 1 219 0 325 AddendumIncluded VOTES 125 | % Of Votes Cast 55.25 44.29 0.46 100.00 % Of Votes Cast 57.08 |
| Mo5 (a) - Concord Government Solumber of Registered Voters NAME OF CANDIDATES Alvin Martin Da Breo Kerryne Zennelle James Geoffrey Urias Preudhomme Rejected Ballots Total Ballots Cast Spoilt Ballots Polling Division Mo5 (b) - Concord Government Solumber of Registered Voters NAME OF CANDIDATES Alvin Martin Da Breo Kerryne Zennelle James | PARTY N.N.P. N.D.C. G.U.L.P PARTY N.N.P. N.D.C. | VOTES 121 97 0 1 219 0 325 AddendumIncluded VOTES 125 94 | % Of Votes Cast 55.25 44.29 0.46 100.00 % Of Votes Cast |
| Mo5 (a) - Concord Government So Number of Registered Voters NAME OF CANDIDATES Alvin Martin Da Breo Kerryne Zennelle James Geoffrey Urias Preudhomme Rejected Ballots Total Ballots Cast Spoilt Ballots Polling Division Mo5 (b) - Concord Government So Number of Registered Voters NAME OF CANDIDATES Alvin Martin Da Breo Kerryne Zennelle James Geoffrey Urias Preudhomme | PARTY N.N.P. N.D.C. G.U.L.P chool PARTY N.N.P. | VOTES 121 97 0 1 219 0 325 AddendumIncluded VOTES 125 94 0 | % Of Votes Cast 55.25 44.29 0.46 100.00 % Of Votes Cast 57.08 42.92 |
| Mo5 (a) - Concord Government Solumber of Registered Voters NAME OF CANDIDATES Alvin Martin Da Breo Kerryne Zennelle James Geoffrey Urias Preudhomme Rejected Ballots Total Ballots Cast Spoilt Ballots Polling Division Mo5 (b) - Concord Government Solumber of Registered Voters NAME OF CANDIDATES Alvin Martin Da Breo Kerryne Zennelle James | PARTY N.N.P. N.D.C. G.U.L.P PARTY N.N.P. N.D.C. | VOTES 121 97 0 1 219 0 325 AddendumIncluded VOTES 125 94 | % Of Votes Cast 55.25 44.29 0.46 100.00 % Of Votes Cast 57.08 |

| Polling Division | | | |
|---|-----------------------------|--------------------------|---|
| Mo ₅ (c) - Concord Government | School | | |
| Number of Registered Voters | 3011001 | 342 AddendumIncluded | 1 |
| NAME OF CANDIDATES | PARTY | VOTES | % Of Votes Cast |
| Alvin Martin Da Breo | N.N.P. | 124 | 59.33 |
| Kerryne Zennelle James | N.D.C. | 83 | 39.71 |
| Geoffrey Urias Preudhomme | G.U.L.P | 2 | 0.96 |
| Rejected Ballots | | 0 | 0.00 |
| Total Ballots Cast | | 209 | 100.00 |
| Spoilt Ballots | | 3 | |
| | | | |
| Polling Division | | | |
| Mo6 - Florida Medical Station | | | |
| Number of Registered Voters | | 247 Addendum Included | 0 |
| NAME OF CANDIDATES | PARTY | VOTES | % Of Votes Cast |
| Alvin Martin Da Breo | N.N.P. | 112 | 61.54 |
| Kerryne Zennelle James | N.D.C. | 68 | 37.36 |
| Geoffrey Urias Preudhomme | G.U.L.P | 1 | 0.55 |
| Rejected Ballots | | 1 | 0.55 |
| Total Ballots Cast | | 182 | 100.00 |
| Spoilt Ballots | | 1 | |
| | | | |
| Polling Division | | | |
| Mo7 (a) - Florida Government S | chool | | |
| Number of Registered Voters | | 325 Addendum Included | 0 |
| NAME OF CANDIDATES | | 323 Addendam moladed | 0 |
| NAME OF CANDIDATES | PARTY | VOTES | % Of Votes Cast |
| Alvin Martin Da Breo | PARTY N.N.P. | | |
| | | VOTES | % Of Votes Cast |
| Alvin Martin Da Breo | N.N.P. | VOTES 127 | % Of Votes Cast 53.81 |
| Alvin Martin Da Breo Kerryne Zennelle James | N.N.P. N.D.C. | VOTES 127 108 | % Of Votes Cast 53.81 |
| Alvin Martin Da Breo Kerryne Zennelle James Geoffrey Urias Preudhomme | N.N.P. N.D.C. | VOTES 127 108 0 | % Of Votes Cast 53.81 45.76 |
| Alvin Martin Da Breo Kerryne Zennelle James Geoffrey Urias Preudhomme Rejected Ballots | N.N.P. N.D.C. | VOTES 127 108 0 1 | % Of Votes Cast 53.81 45.76 |
| Alvin Martin Da Breo Kerryne Zennelle James Geoffrey Urias Preudhomme Rejected Ballots Total Ballots Cast | N.N.P. N.D.C. | VOTES 127 108 0 1 236 | % Of Votes Cast 53.81 45.76 |
| Alvin Martin Da Breo Kerryne Zennelle James Geoffrey Urias Preudhomme Rejected Ballots Total Ballots Cast Spoilt Ballots | N.N.P. N.D.C. | VOTES 127 108 0 1 236 | % Of Votes Cast 53.81 45.76 |
| Alvin Martin Da Breo Kerryne Zennelle James Geoffrey Urias Preudhomme Rejected Ballots Total Ballots Cast | N.N.P. N.D.C. G.U.L.P | VOTES 127 108 0 1 236 | % Of Votes Cast 53.81 45.76 |
| Alvin Martin Da Breo Kerryne Zennelle James Geoffrey Urias Preudhomme Rejected Ballots Total Ballots Cast Spoilt Ballots Polling Division | N.N.P. N.D.C. G.U.L.P | VOTES 127 108 0 1 236 | % Of Votes Cast 53.81 45.76 |
| Alvin Martin Da Breo Kerryne Zennelle James Geoffrey Urias Preudhomme Rejected Ballots Total Ballots Cast Spoilt Ballots Polling Division Mo7 (b) - Florida Government S | N.N.P. N.D.C. G.U.L.P | VOTES 127 108 0 1 236 | % Of Votes Cast 53.81 45.76 0.42 100.00 |
| Alvin Martin Da Breo Kerryne Zennelle James Geoffrey Urias Preudhomme Rejected Ballots Total Ballots Cast Spoilt Ballots Polling Division Mo7 (b) - Florida Government S Number of Registered Voters | N.N.P. N.D.C. G.U.L.P | VOTES 127 108 0 1 236 0 | % Of Votes Cast 53.81 45.76 0.42 100.00 |

N.D.C.

G.U.L.P

Kerryne Zennelle James Geoffrey Urias Preudhomme

Rejected Ballots

Spoilt Ballots

Total Ballots Cast

| $^{\circ}$ | _ |
|------------|---|
| v | |
| | |

47.83

0.43

0.43

100.00

110

1

1

230

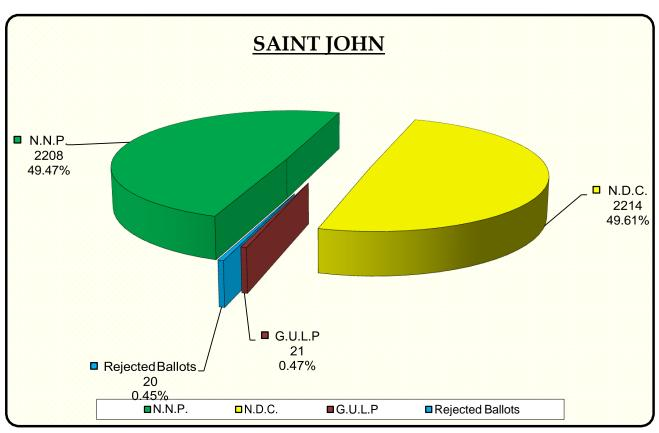
0

| Polling Division | | | |
|----------------------------------|----------|-----------------------|-----------------|
| Mo7 (c) -Florida Government Sch | nool | | |
| Number of Registered Voters | | 314 Addendum Included | 0 |
| NAME OF CANDIDATES | PARTY | VOTES | % Of Votes Cast |
| Alvin Martin Da Breo | N.N.P. | 92 | 43.81 |
| Kerryne Zennelle James | N.D.C. | 116 | 55.24 |
| Geoffrey Urias Preudhomme | G.U.L.P | 2 | 0.95 |
| Rejected Ballots | | 0 | 0.00 |
| Total Ballots Cast | | 210 | 100.00 |
| Spoilt Ballots | | 0 | |
| | | | |
| Polling Division | ~ | | |
| Mo8 (a) - Mt. Nesbit Community | Centre | | |
| Number of Registered Voters | D + D(m) | 333 Addendum Included | 1 |
| NAME OF CANDIDATES | PARTY | VOTES | % Of Votes Cast |
| Alvin Martin Da Breo | N.N.P. | 101 | 40.40 |
| Kerryne Zennelle James | N.D.C. | 145 | 58.00 |
| Geoffrey Urias Preudhomme | G.U.L.P | 2 | 0.80 |
| Rejected Ballots | | 2 | 0.80 |
| Total Ballots Cast | | 250 | 100.00 |
| Spoilt Ballots | | 0 | |
| Polling Division | | | |
| Mo8 (b) - Mt. Nesbit Community | Centre | | |
| Number of Registered Voters | | 315 Addendum Included | 0 |
| NAME OF CANDIDATES | PARTY | VOTES | % Of Votes Cast |
| Alvin Martin Da Breo | N.N.P. | 101 | 46.12 |
| Kerryne Zennelle James | N.D.C. | 116 | 52.97 |
| Geoffrey Urias Preudhomme | G.U.L.P | 2 | 0.91 |
| Rejected Ballots | | 0 | 0.00 |
| Total Ballots Cast | | 219 | 100.00 |
| Spoilt Ballots | | 0 | |
| Polling Division | | | |
| Mo9 - Clozier Community Centre | | | |
| Number of Registered Voters | | 280 Addendum Included | 0 |
| NAME OF CANDIDATES | PARTY | VOTES | % Of Votes Cast |
| | | _ | |

| NAME OF CANDIDATES | PARTY | | VOTES | % Of Votes Cast |
|---------------------------|---------|---|-------|-----------------|
| Alvin Martin Da Breo | N.N.P. | | 128 | 59.81 |
| Kerryne Zennelle James | N.D.C. | | 85 | 39.72 |
| Geoffrey Urias Preudhomme | G.U.L.P | | 0 | |
| Rejected Ballots | | | 1 | 0.47 |
| Total Ballots Cast | | | 214 | 100.00 |
| Spoilt Ballots | | 1 | | |

Constituency of Saint John [M]

| Polling Divisions Mo1 - Mo9 | | Police | Included | 72 |
|----------------------------------|------------------|------------|---------------|-----------------|
| Number of Registered Voters | | 6466 Adder | ndum Included | 0 |
| NAME OF CANDIDATES | PARTY | | VOTES | % Of Votes Cast |
| Alvin Martin Da Breo | N.N.P. | | 2208 | 49.47 |
| Kerryne Zennelle James | N.D.C. | | 2214 | 49.61 |
| Geoffrey Urias Preudhomme | G.U.L.P | | 21 | 0.47 |
| | Rejected Ballots | | 20 | 0.45 |
| Total Ballots Cast | | | 4463 | 100.00 |
| Spoilt Ballots | | 10 | | |



Constituency of Saint Mark [N]

| Polling Station No1 - Maran Community Cen | ntre | | |
|---|---|---|---|
| Number of Registered Voters | | 301 Addendum Included | 0 |
| NAME OF CANDIDATES | PARTY | VOTES | % Of Votes Cast |
| Quinc Sudon Britton | N.D.C. | 78 | 38.81 |
| David Matthew Francis | G.U.L.P. | 1 | 0.50 |
| Clarice Modeste-Curwen | N.N.P. | 122 | 60.70 |
| Rejected Ballots | | 0 | 0.00 |
| Total Ballots Cast | | 201 | 100.00 |
| Spoilt Ballots | | 0 | |
| | | | |
| Polling Station | | | |
| NO2 (a) - Victoria Pre Prima | ry School | | |
| Number of Registered Voters | | 304 AddendumIncluded | 1 |
| NAME OF CANDIDATES | PARTY | VOTES | % Of Votes Cast |
| Quinc Sudon Britton | N.D.C. | 86 | 40.00 |
| David Matthew Francis | G.U.L.P. | 2 | 0.93 |
| Clarice Modeste-Curwen | N.N.P. | 127 | 59.07 |
| Rejected Ballots | | 0 | 0.00 |
| Total Ballots Cast | | 215 | 100.00 |
| Spoilt Ballots | | 1 | |
| | | | |
| Polling Station NO2 (b) - Victoria Pre Prima | ry School | OOF Added door look and ad | 0 |
| NO2 (b) - Victoria Pre Prima Number of Registered Voters | | 307 AddendumIncluded | 0 % Of Votes Cost |
| NO2 (b) - Victoria Pre Prima Number of Registered Voters NAME OF CANDIDATES | PARTY | VOTES | % Of Votes Cast |
| NO2 (b) - Victoria Pre Prima Number of Registered Voters NAME OF CANDIDATES Quinc Sudon Britton | PARTY N.D.C. | VOTES 88 | % Of Votes Cast 42.93 |
| NO2 (b) - Victoria Pre Prima Number of Registered Voters NAME OF CANDIDATES Quinc Sudon Britton David Matthew Francis | PARTY N.D.C. G.U.L.P. | VOTES 88 2 | % Of Votes Cast 42.93 0.98 |
| NO2 (b) - Victoria Pre Prima Number of Registered Voters NAME OF CANDIDATES Quinc Sudon Britton David Matthew Francis Clarice Modeste-Curwen | PARTY N.D.C. | VOTES 88 2 113 | % Of Votes Cast 42.93 0.98 55.12 |
| NO2 (b) - Victoria Pre Prima Number of Registered Voters NAME OF CANDIDATES Quinc Sudon Britton David Matthew Francis Clarice Modeste-Curwen Rejected Ballots | PARTY N.D.C. G.U.L.P. | VOTES 88 2 113 2 | % Of Votes Cast 42.93 0.98 55.12 0.98 |
| NO2 (b) - Victoria Pre Prima Number of Registered Voters NAME OF CANDIDATES Quinc Sudon Britton David Matthew Francis Clarice Modeste-Curwen Rejected Ballots Total Ballots Cast | PARTY N.D.C. G.U.L.P. | VOTES 88 2 113 2 205 | % Of Votes Cast 42.93 0.98 55.12 |
| NO2 (b) - Victoria Pre Prima Number of Registered Voters NAME OF CANDIDATES Quinc Sudon Britton David Matthew Francis Clarice Modeste-Curwen Rejected Ballots | PARTY N.D.C. G.U.L.P. | VOTES 88 2 113 2 | % Of Votes Cast 42.93 0.98 55.12 0.98 |
| NO2 (b) - Victoria Pre Prima Number of Registered Voters NAME OF CANDIDATES Quinc Sudon Britton David Matthew Francis Clarice Modeste-Curwen Rejected Ballots Total Ballots Cast Spoilt Ballots | PARTY N.D.C. G.U.L.P. N.N.P. | VOTES 88 2 113 2 205 | % Of Votes Cast 42.93 0.98 55.12 0.98 |
| NO2 (b) - Victoria Pre Prima: Number of Registered Voters NAME OF CANDIDATES Quinc Sudon Britton David Matthew Francis Clarice Modeste-Curwen Rejected Ballots Total Ballots Cast Spoilt Ballots Polling Station NO2 (c) - Victoria Pre Prima: | PARTY N.D.C. G.U.L.P. N.N.P. | VOTES 88 2 113 2 205 | % Of Votes Cast 42.93 0.98 55.12 0.98 |
| NO2 (b) - Victoria Pre Prima Number of Registered Voters NAME OF CANDIDATES Quinc Sudon Britton David Matthew Francis Clarice Modeste-Curwen Rejected Ballots Total Ballots Cast Spoilt Ballots | PARTY N.D.C. G.U.L.P. N.N.P. | VOTES 88 2 113 2 205 | % Of Votes Cast 42.93 0.98 55.12 0.98 100.00 |
| NO2 (b) - Victoria Pre Primar Number of Registered Voters NAME OF CANDIDATES Quinc Sudon Britton David Matthew Francis Clarice Modeste-Curwen Rejected Ballots Total Ballots Cast Spoilt Ballots Polling Station NO2 (c) - Victoria Pre Primar Number of Registered Voters | PARTY N.D.C. G.U.L.P. N.N.P. | VOTES 88 2 113 2 205 0 295 AddendumIncluded VOTES | % Of Votes Cast 42.93 0.98 55.12 0.98 100.00 |
| NO2 (b) - Victoria Pre Primar Number of Registered Voters NAME OF CANDIDATES Quinc Sudon Britton David Matthew Francis Clarice Modeste-Curwen Rejected Ballots Total Ballots Cast Spoilt Ballots Polling Station NO2 (c) - Victoria Pre Primar Number of Registered Voters NAME OF CANDIDATES | PARTY N.D.C. G.U.L.P. N.N.P. ry School | VOTES 88 2 113 2 205 0 | % Of Votes Cast 42.93 0.98 55.12 0.98 100.00 % Of Votes Cast 43.81 |
| NO2 (b) - Victoria Pre Primar Number of Registered Voters NAME OF CANDIDATES Quinc Sudon Britton David Matthew Francis Clarice Modeste-Curwen Rejected Ballots Total Ballots Cast Spoilt Ballots Polling Station NO2 (c) - Victoria Pre Primar Number of Registered Voters NAME OF CANDIDATES Quinc Sudon Britton David Matthew Francis | PARTY N.D.C. G.U.L.P. N.N.P. PARTY N.D.C. G.U.L.P. | VOTES 88 2 113 2 205 0 295 AddendumIncluded VOTES 92 0 | % Of Votes Cast 42.93 0.98 55.12 0.98 100.00 % Of Votes Cast 43.81 0.00 |
| NO2 (b) - Victoria Pre Primar Number of Registered Voters NAME OF CANDIDATES Quinc Sudon Britton David Matthew Francis Clarice Modeste-Curwen Rejected Ballots Total Ballots Cast Spoilt Ballots Polling Station NO2 (c) - Victoria Pre Primar Number of Registered Voters NAME OF CANDIDATES Quinc Sudon Britton David Matthew Francis Clarice Modeste-Curwen | PARTY N.D.C. G.U.L.P. N.N.P. ry School PARTY N.D.C. | VOTES 88 2 113 2 205 0 295 AddendumIncluded VOTES 92 | % Of Votes Cast 42.93 0.98 55.12 0.98 100.00 % Of Votes Cast 43.81 0.00 55.71 |
| NO2 (b) - Victoria Pre Primar Number of Registered Voters NAME OF CANDIDATES Quinc Sudon Britton David Matthew Francis Clarice Modeste-Curwen Rejected Ballots Total Ballots Cast Spoilt Ballots Polling Station NO2 (c) - Victoria Pre Primar Number of Registered Voters NAME OF CANDIDATES Quinc Sudon Britton David Matthew Francis Clarice Modeste-Curwen Rejected Ballots | PARTY N.D.C. G.U.L.P. N.N.P. PARTY N.D.C. G.U.L.P. | VOTES 88 2 113 2 205 0 295 AddendumIncluded VOTES 92 0 117 1 | % Of Votes Cast 42.93 0.98 55.12 0.98 100.00 % Of Votes Cast 43.81 0.00 55.71 0.48 |
| NO2 (b) - Victoria Pre Primar Number of Registered Voters NAME OF CANDIDATES Quinc Sudon Britton David Matthew Francis Clarice Modeste-Curwen Rejected Ballots Total Ballots Cast Spoilt Ballots Polling Station NO2 (c) - Victoria Pre Primar Number of Registered Voters NAME OF CANDIDATES Quinc Sudon Britton David Matthew Francis Clarice Modeste-Curwen | PARTY N.D.C. G.U.L.P. N.N.P. PARTY N.D.C. G.U.L.P. | VOTES 88 2 113 2 205 0 295 AddendumIncluded VOTES 92 0 117 | % Of Votes Cast 42.93 0.98 55.12 0.98 100.00 % Of Votes Cast 43.81 0.00 55.71 |

| Po] | lling | Station |
|-----|-------|----------------|
| | | |

| NO3 (a) - Victoria Child Dev | elopment Centre | Police Included | 38 |
|------------------------------|-----------------|---------------------|-----------------|
| Number of Registered Voters | 340 | O Addendum Included | 0 |
| NAME OF CANDIDATES | PARTY | VOTES | % Of Votes Cast |
| Quinc Sudon Britton | N.D.C. | 98 | 43.56 |
| David Matthew Francis | G.U.L.P. | 1 | 0.44 |
| Clarice Modeste-Curwen | N.N.P. | 124 | 55.11 |
| Rejected Ballots | | 2 | 0.89 |
| Total Ballots Cast | | 225 | 100.00 |
| a 11. p. 11 . | | _ | |

 $Spoilt\,Ballots$ 0

Polling Station

NO3 (b) - Victoria Child Development Centre

| Number of Registered Voters | 305 | Addendum Included | 2 |
|------------------------------|----------|-------------------|--------------|
| NAME OF CANDIDATES | PARTY | VOTES % C | f Votes Cast |
| Quinc Sudon Britton | N.D.C. | 100 | 48.08 |
| David Matthew Francis | G.U.L.P. | 1 | 0.48 |
| Clarice Modeste-Curwen | N.N.P. | 106 | 50.96 |
| Rejected Ballots | | 1 | 0.48 |
| Total Ballots Cast | | 208 | 100.00 |
| | _ | | |

 $Spoilt\,Ballots$ o

Polling Station No4 (a) - St. Mark's Secondary School

| Number of Registered Voters | | 289 Addendum Included | 0 |
|------------------------------|----------|-----------------------|-----------------|
| NAME OF CANDIDATES | PARTY | VOTES | % Of Votes Cast |
| Quinc Sudon Britton | N.D.C. | 61 | 36.75 |
| David Matthew Francis | G.U.L.P. | 0 | 0.00 |
| Clarice Modeste-Curwen | N.N.P. | 104 | 62.65 |
| Rejected Ballots | | 1 | 0.60 |
| Total Ballots Cast | | 166 | 100.00 |

 $Spoilt\,Ballots$ o

Polling Station

No4 (b) - St. Mark's Secondary School

| Number of Registered Voters | • | 282 Addendum Included | 2 |
|------------------------------|----------|-----------------------|-----------------|
| NAME OF CANDIDATES | PARTY | VOTES | % Of Votes Cast |
| Quinc Sudon Britton | N.D.C. | 76 | 36.89 |
| David Matthew Francis | G.U.L.P. | 2 | 0.97 |
| Clarice Modeste-Curwen | N.N.P. | 128 | 62.14 |
| Rejected Ballots | | 0 | 0.00 |
| Total Ballots Cast | | 206 | 100.00 |

Spoilt Ballots 0

Polling Station

| No ₄ (c) | - St. | Mark's | Secondary | School |
|---------------------|-------|--------|------------------|--------|
|---------------------|-------|--------|------------------|--------|

| Number of Registered Voters | | 299 Adden | dum Included | 1 |
|------------------------------|----------|-----------|--------------|-----------------|
| NAME OF CANDIDATES | PARTY | | VOTES | % Of Votes Cast |
| Quinc Sudon Britton | N.D.C. | | 63 | 35.39 |
| David Matthew Francis | G.U.L.P. | | 0 | 0.00 |
| Clarice Modeste-Curwen | N.N.P. | | 112 | 62.92 |
| Rejected Ballots | | | 3 | 1.69 |
| Total Ballots Cast | | | 178 | 100.00 |
| Spoilt Ballots | | 0 | | |

Spoilt Ballots

Polling Station

No₅ (a) - Mrs. De Allie's Residence, Duquesnse

| Number of Registered Voters | | 312 Addendum Included | 1 |
|------------------------------|----------|-----------------------|-----------------|
| NAME OF CANDIDATES | PARTY | VOTES | % Of Votes Cast |
| Quinc Sudon Britton | N.D.C. | 88 | 42.51 |
| David Matthew Francis | G.U.L.P. | 5 | 2.42 |
| Clarice Modeste-Curwen | N.N.P. | 112 | 54.11 |
| Rejected Ballots | | 2 | 0.97 |
| Total Ballots Cast | | 207 | 100.00 |
| | | | |

Spoilt Ballots 0

Polling Station

No₅ (b) - Mrs. De Allie's Residence, Duquesnse

| Number of Registered Voters | , | 311 Addendum Included | 0 |
|------------------------------|----------|-----------------------|-----------------|
| NAME OF CANDIDATES | PARTY | VOTES | % Of Votes Cast |
| Quinc Sudon Britton | N.D.C. | 61 | 29.61 |
| David Matthew Francis | G.U.L.P. | 2 | 0.97 |
| Clarice Modeste-Curwen | N.N.P. | 142 | 68.93 |
| Rejected Ballots | | 1 | 0.49 |
| Total Ballots Cast | | 206 | 100.00 |
| | | | |

Spoilt Ballots 0

Polling Station

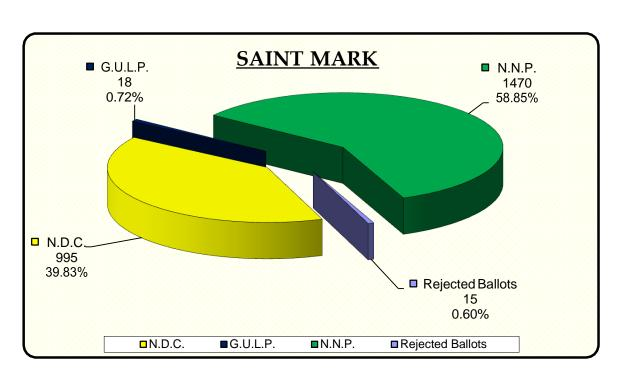
No6 - Samaritan Presbyterian School

| Number of Registered Voters | | 390 AddendumIncluded | 0 |
|------------------------------|----------|----------------------|-----------------|
| NAME OF CANDIDATES | PARTY | VOTES | % Of Votes Cast |
| Quinc Sudon Britton | N.D.C. | 104 | 38.38 |
| David Matthew Francis | G.U.L.P. | 2 | 0.74 |
| Clarice Modeste-Curwen | N.N.P. | 163 | 60.15 |
| Rejected Ballots | | 2 | 0.74 |
| Total Ballots Cast | | 271 | 100.00 |
| | | | |

Spoilt Ballots o

Constituency of Saint Mark [N]

| Polling Station No1 - No6 | | Police | Included | 38 |
|----------------------------------|------------------|------------|---------------|-----------------|
| Number of Registered Voters | | 3735 Adder | ndum Included | 0 |
| NAME OF CANDIDATES | PARTY | | VOTES | % Of Votes Cast |
| Quinc Sudon Britton | N.D.C. | | 995 | 39.83 |
| David Matthew Francis | G.U.L.P. | | 18 | 0.72 |
| Clarice Modeste-Curwen | N.N.P. | | 1470 | 58.85 |
| | Rejected Ballots | | 15 | 0.60 |
| Total Ballots Cast | | | 2498 | 100.00 |
| Spoilt Ballots | | 1 | | |



Constituency of Saint Patrick East [P]

| Polling Station Po1 (A) - Hermitage Gover | rnment School | | |
|---|------------------|-----------------------|-----------------|
| Number of Registered Voters | D A D/IN/ | 202 Addendum Included | 0 |
| NAME OF CANDIDATES | PARTY | VOTES | % Of Votes Cast |
| Dennis Sylvester Cornwall | N.D.C. | 89 | 59.33 |
| Nigel Martin John | G.U.L.P. | 0 | 0.00 |
| Pamela Moses | N.N.P. | 59 | 39.33 |
| Rejected Ballots | | 2 | 1.33 |
| Total Ballots Cast | | 150 | 100.00 |
| Spoilt Ballots | | 2 | |
| Polling Station | | | |
| Po1 (B) - Hermitage Gover | rnment School | | |
| Number of Registered Voters | | 210 Addendum Included | 1 |
| NAME OF CANDIDATES | PARTY | VOTES | % Of Votes Cast |
| Dennis Sylvester Cornwall | N.D.C. | 101 | 61.21 |
| Nigel Martin John | G.U.L.P. | 1 | 0.61 |
| Pamela Moses | N.N.P. | 62 | 37.58 |
| Rejected Ballots | | 1 | 0.61 |
| Total Ballots Cast | | 165 | 100.00 |
| Spoilt Ballots | | 0 | |
| Polling Station | | | |
| Po2 (A) - Mt. Rose S.D.A. So | chool | | |
| Number of Registered Voters | | 215 Addendum Included | 0 |
| NAME OF CANDIDATES | PARTY | VOTES | % Of Votes Cast |
| Dennis Sylvester Cornwall | N.D.C. | 93 | 61.18 |
| Nigel Martin John | G.U.L.P. | 0 | 0.00 |
| Pamela Moses | N.N.P. | 58 | 38.16 |
| Rejected Ballots | | 1 | 0.66 |
| Total Ballots Cast | | 152 | 100.00 |
| Spoilt Ballots | | 1 | |
| PollingStation | | | |
| Po2 (B) - Mt. Rose S.D.A. S | School | | |
| Number of Registered Voters | , 0110 01 | 243 Addendum Included | 0 |
| NAME OF CANDIDATES | PARTY | VOTES | % Of Votes Cast |
| Dennis Sylvester Cornwall | N.D.C. | 108 | 61.02 |
| Nigel Martin John | G.U.L.P. | 2 | 1.13 |
| Pamela Moses | N.N.P. | 67 | 37.85 |
| Rejected Ballots | | 0 | 0.00 |
| Total Ballots Cast | | 177 | 100.00 |
| Spoilt Ballots | | 0 | |
| A | | - | |

| $\mathbf{p}_{\mathbf{n}}$ | ling | Stati | ion |
|---------------------------|------|-------|-----|
| PO | HHIE | Stati | w |

| Po3 (a) - River Sallee Government School | |
|--|---|
| NT C.D | _ |

| Number of Registered Voters | | 378 Addendum Included | 0 |
|----------------------------------|----------|-----------------------|-----------------|
| NAME OF CANDIDATES | PARTY | VOTES | % Of Votes Cast |
| Dennis Sylvester Cornwall | N.D.C. | 106 | 39.26 |
| Nigel Martin John | G.U.L.P. | 0 | 0.00 |
| Pamela Moses | N.N.P. | 164 | 60.74 |
| Rejected Ballots | | 0 | 0.00 |
| Total Ballots Cast | | 270 | 100.00 |
| | | | |

 $Spoilt\,Ballots$ 1

Polling Station Po3 (b) - River Sallee Government School

| Number of Registered Voters | | 378 Addendum Included | 0 |
|----------------------------------|----------|-----------------------|-----------------|
| NAME OF CANDIDATES | PARTY | VOTES | % Of Votes Cast |
| Dennis Sylvester Cornwall | N.D.C. | 117 | 42.24 |
| Nigel Martin John | G.U.L.P. | 0 | 0.00 |
| Pamela Moses | N.N.P. | 160 | 57.76 |
| Rejected Ballots | | 0 | 0.00 |
| Total Ballots Cast | | 277 | 100.00 |
| Spoilt Ballots | | 9 | |

Spoilt Ballots

PollingStation

Po₃ (c) - River Sallee Government School

| Number of Registered Voters | | 347 Addendum Included | 0 |
|-----------------------------|----------|-----------------------|-----------------|
| NAME OF CANDIDATES | PARTY | VOTES | % Of Votes Cast |
| Dennis Sylvester Cornwall | N.D.C. | 128 | 50.79 |
| Nigel Martin John | G.U.L.P. | 3 | 1.19 |
| Pamela Moses | N.N.P. | 120 | 47.62 |
| Rejected Ballots | | 1 | 0.40 |
| Total Ballots Cast | | 252 | 100.00 |
| Spoilt Pallots | | 1 | |

Spoilt Ballots 1

Polling Station

Po4 - New Testament Church, Morne Fendue

| Number of Registered Voters | , | 368 Addendum Included | 0 |
|-----------------------------|----------|-----------------------|-----------------|
| NAME OF CANDIDATES | PARTY | VOTES | % Of Votes Cast |
| Dennis Sylvester Cornwall | N.D.C. | 132 | 54.10 |
| Nigel Martin John | G.U.L.P. | 2 | 0.82 |
| Pamela Moses | N.N.P. | 109 | 44.67 |
| Rejected Ballots | | 1 | 0.41 |
| Total Ballots Cast | | 244 | 100.00 |

Spoilt Ballots 0

| Polling Station Po5 (a) - St. Ann's Pre Prim Number of Registered Voters NAME OF CANDIDATES Dennis Sylvester Cornwall Nigel Martin John Pamela Moses Rejected Ballots Total Ballots Cast Spoilt Ballots | PARTY N.D.C. G.U.L.P. N.N.P. | 288 Addendum Included VOTES 86 2 98 0 186 | 0 % Of Votes Cast 46.24 1.08 52.69 0.00 100.00 |
|---|------------------------------|--|--|
| PollingStation | | | |
| Po ₅ (b) - St. Ann's Pre Prin | nary School | | |
| Number of Registered Voters | | 290 Addendum Included | 0 |
| NAME OF CANDIDATES | PARTY | VOTES | % Of Votes Cast |
| Dennis Sylvester Cornwall | N.D.C. | 86 | 41.15 |
| Nigel Martin John | G.U.L.P. | 5 | 2.39 |
| Pamela Moses | N.N.P. | 118 | |
| Rejected Ballots | | 0 | 0.00 |
| Total Ballots Cast | | 209 | 100.00 |
| Spoilt Ballots | | 0 | |
| Polling Station Po5 (c) - St. Ann's Pre Prima Number of Registered Voters | ary School | 288 Addendum Included | 0 |
| NAME OF CANDIDATES | PARTY | VOTES | % Of Votes Cast |
| Dennis Sylvester Cornwall | N.D.C. | VOTES 84 | 43.08 |
| Nigel Martin John | G.U.L.P. | 04 | 0.00 |
| Pamela Moses | N.N.P. | 110 | 56.41 |
| Rejected Ballots | 14.14.1 | 1 | 0.51 |
| Total Ballots Cast | | 195 | 100.00 |
| Spoilt Ballots | | 1 | |
| Polling Station Po6 (a) - St. Patrick's Anglic Number of Registered Voters | can School | 353 Addendum Included | 0 |
| NAME OF CANDIDATES | PARTY | 353 Addendum Included VOTES | 0 % Of Votes Cast |
| Dennis Sylvester Cornwall | N.D.C. | VOTES 132 | 59.19 |
| Nigel Martin John | G.U.L.P. | 132 | 0.45 |
| Pamela Moses | N.N.P. | 90 | 40.36 |
| Rejected Ballots | | 0 | 0.00 |
| Total Ballots Cast | | 223 | |
| | | 220 | 100.00 |

| Polling Station Po5 (a) - St. Ann's Pre Prim | ary School | | |
|--|---|--|--|
| Number of Registered Voters | ary School | 288 Addendum Included | 0 |
| NAME OF CANDIDATES | PARTY | VOTES | % Of Votes Cast |
| Dennis Sylvester Cornwall | N.D.C. | 86 | |
| Nigel Martin John | G.U.L.P. | 2 | |
| Pamela Moses | N.N.P. | 98 | |
| Rejected Ballots | 1101111 | 0 | |
| Total Ballots Cast | | 186 | |
| Spoilt Ballots | | 0 | 100.00 |
| Spout Builots | | O | |
| Polling Station | | | |
| Po ₅ (b) - St. Ann's Pre Prin | nary School | | |
| Number of Registered Voters | | 290 Addendum Included | 0 |
| NAME OF CANDIDATES | PARTY | VOTES | % Of Votes Cast |
| Dennis Sylvester Cornwall | N.D.C. | 86 | 41.15 |
| Nigel Martin John | G.U.L.P. | 5 | 2.39 |
| Pamela Moses | N.N.P. | 118 | 56.46 |
| Rejected Ballots | | 0 | 0.00 |
| Total Ballots Cast | | 209 | 100.00 |
| Spoilt Ballots | | 0 | |
| Polling Station | | | |
| · · | | | |
| Po ₅ (c) - St. Ann's Pre Prim | ary School | | |
| Po5 (c) - St. Ann's Pre Prim Number of Registered Voters | ary School | 288 Addendum Included | 0 |
| | ary School PARTY | 288 Addendum Included VOTES | 0 % Of Votes Cast |
| Number of Registered Voters | - | | % Of Votes Cast |
| Number of Registered Voters NAME OF CANDIDATES | PARTY | VOTES | % Of Votes Cast 43.08 |
| Number of Registered Voters NAME OF CANDIDATES Dennis Sylvester Cornwall | PARTY N.D.C. | VOTES 84 | % Of Votes Cast 43.08 0.00 |
| Number of Registered Voters NAME OF CANDIDATES Dennis Sylvester Cornwall Nigel Martin John | PARTY N.D.C. G.U.L.P. | VOTES 84 0 | % Of Votes Cast 43.08 0.00 |
| Number of Registered Voters NAME OF CANDIDATES Dennis Sylvester Cornwall Nigel Martin John Pamela Moses | PARTY N.D.C. G.U.L.P. | VOTES 84 0 110 | % Of Votes Cast 43.08 0.00 56.41 0.51 |
| Number of Registered Voters NAME OF CANDIDATES Dennis Sylvester Cornwall Nigel Martin John Pamela Moses Rejected Ballots | PARTY N.D.C. G.U.L.P. | VOTES 84 0 110 1 | % Of Votes Cast 43.08 0.00 56.41 0.51 |
| Number of Registered Voters NAME OF CANDIDATES Dennis Sylvester Cornwall Nigel Martin John Pamela Moses Rejected Ballots Total Ballots Cast | PARTY N.D.C. G.U.L.P. | VOTES 84 0 110 1 195 | % Of Votes Cast 43.08 0.00 56.41 0.51 |
| Number of Registered Voters NAME OF CANDIDATES Dennis Sylvester Cornwall Nigel Martin John Pamela Moses Rejected Ballots Total Ballots Cast Spoilt Ballots Polling Station Po6 (a) - St. Patrick's Anglie | PARTY N.D.C. G.U.L.P. N.N.P. | VOTES 84 0 110 1 195 | % Of Votes Cast 43.08 0.00 56.41 0.51 |
| Number of Registered Voters NAME OF CANDIDATES Dennis Sylvester Cornwall Nigel Martin John Pamela Moses Rejected Ballots Total Ballots Cast Spoilt Ballots Polling Station | PARTY N.D.C. G.U.L.P. N.N.P. | VOTES 84 0 110 1 195 | % Of Votes Cast 43.08 0.00 56.41 0.51 |
| Number of Registered Voters NAME OF CANDIDATES Dennis Sylvester Cornwall Nigel Martin John Pamela Moses Rejected Ballots Total Ballots Cast Spoilt Ballots Polling Station Po6 (a) - St. Patrick's Anglie Number of Registered Voters NAME OF CANDIDATES | PARTY N.D.C. G.U.L.P. N.N.P. can School | VOTES 84 0 110 1 195 | % Of Votes Cast 43.08 0.00 56.41 0.51 100.00 |
| Number of Registered Voters NAME OF CANDIDATES Dennis Sylvester Cornwall Nigel Martin John Pamela Moses Rejected Ballots Total Ballots Cast Spoilt Ballots Polling Station Po6 (a) - St. Patrick's Anglic Number of Registered Voters NAME OF CANDIDATES Dennis Sylvester Cornwall | PARTY N.D.C. G.U.L.P. N.N.P. can School PARTY N.D.C. | VOTES 84 0 110 1 195 1 | % Of Votes Cast 43.08 0.00 56.41 0.51 100.00 0 % Of Votes Cast |
| Number of Registered Voters NAME OF CANDIDATES Dennis Sylvester Cornwall Nigel Martin John Pamela Moses Rejected Ballots Total Ballots Cast Spoilt Ballots Polling Station Po6 (a) - St. Patrick's Anglic Number of Registered Voters NAME OF CANDIDATES Dennis Sylvester Cornwall Nigel Martin John | PARTY N.D.C. G.U.L.P. N.N.P. can School PARTY N.D.C. G.U.L.P. | VOTES 84 0 110 1 195 1 353 Addendum Included VOTES | % Of Votes Cast 43.08 0.00 56.41 0.51 100.00 0 % Of Votes Cast |
| Number of Registered Voters NAME OF CANDIDATES Dennis Sylvester Cornwall Nigel Martin John Pamela Moses Rejected Ballots Total Ballots Cast Spoilt Ballots Polling Station Po6 (a) - St. Patrick's Anglic Number of Registered Voters NAME OF CANDIDATES Dennis Sylvester Cornwall Nigel Martin John Pamela Moses | PARTY N.D.C. G.U.L.P. N.N.P. can School PARTY N.D.C. | VOTES 84 0 110 1 195 1 353 Addendum Included VOTES 132 | % Of Votes Cast 43.08 0.00 56.41 0.51 100.00 % Of Votes Cast 59.19 0.45 |
| Number of Registered Voters NAME OF CANDIDATES Dennis Sylvester Cornwall Nigel Martin John Pamela Moses Rejected Ballots Total Ballots Cast Spoilt Ballots Polling Station Po6 (a) - St. Patrick's Anglic Number of Registered Voters NAME OF CANDIDATES Dennis Sylvester Cornwall Nigel Martin John | PARTY N.D.C. G.U.L.P. N.N.P. can School PARTY N.D.C. G.U.L.P. | VOTES 84 0 110 1 195 1 353 Addendum Included VOTES 132 | % Of Votes Cast 43.08 0.00 56.41 0.51 100.00 % Of Votes Cast 59.19 0.45 40.36 |

Constituency of Saint Patrick West [R]

| Polling Station | | 00 |
|--|---|--|
| Ro1 (a) - Hermitage Medical Station | Police Included | 66 |
| Number of Registered Voters | 217 Addendum Included | 0 |
| NAME OF CANDIDATES PARTY | | |
| Joseph Andall N.D.C. | 92 | 40.71 |
| David Augustine G.U.L.P. | 0 | 0.00 |
| Winston Earl Frederick IND | 0 | 0.00 |
| Victor Dennis Phillip N.N.P. | 133 | 58.85 |
| Rejected Ballots | 1 | 0.44 |
| Total Ballots Cast | 226 | 100.00 |
| Spoilt Ballots | 1 | |
| Polling Station | | |
| Ro1 (b) - Hermitage Medical Station | Police Included | 69 |
| Number of Registered Voters | 275 Addendum Included | 0 |
| NAME OF CANDIDATES PARTY | | Cast |
| Joseph Andall N.D.C. | 82 | 56.1 |
| David Augustine G.U.L.P. | 0 | 0.0 |
| Winston Earl Frederick IND | 4 | 2.7 |
| Victor Dennis Phillip N.N.P. | 60 | 41.1 |
| Rejected Ballots | 0 | 0.0 |
| Total Ballots Cast | 146 | 100.0 |
| Spoilt Ballots | 8 | |
| Polling Station RO2 (a) - Mt. Rich Pre Primary School | al | |
| NO2 (a) - Mt. Nich Tte Tilliary School | 01 | |
| Number of Registered Voters | 283 Addendum Included | 0 |
| • | 283 Addendum Included | |
| Number of Registered Voters | 283 Addendum Included | |
| Number of Registered Voters NAME OF CANDIDATES PARTY | 283 Addendum Included VOTES % Of Votes | Cast |
| Number of Registered Voters NAME OF CANDIDATES PARTY Joseph Andall N.D.C. | 283 Addendum Included VOTES % Of Votes 113 | Cast 52.8 |
| Number of Registered Voters NAME OF CANDIDATES Joseph Andall David Augustine PARTY N.D.C. G.U.L.P. | 283 Addendum Included VOTES % Of Votes 113 0 | Cast 52.8 0.0 |
| Number of Registered Voters NAME OF CANDIDATES PARTY Joseph Andall N.D.C. David Augustine G.U.L.P. Winston Earl Frederick | 283 Addendum Included VOTES % Of Votes 113 0 1 | Cast 52.8 0.0 0.4 |
| Number of Registered Voters NAME OF CANDIDATES PARTY Joseph Andall N.D.C. David Augustine G.U.L.P. Winston Earl Frederick Victor Dennis Phillip N.N.P. | 283 Addendum Included VOTES % Of Votes 113 0 1 99 | 52.8 0.0 0.4 46.2 |
| Number of Registered Voters NAME OF CANDIDATES Joseph Andall David Augustine Winston Earl Frederick Victor Dennis Phillip Rejected Ballots PARTY N.D.C. G.U.L.P. IND N.N.P. | 283 Addendum Included VOTES % Of Votes 113 0 1 99 1 | 52.8 0.0 0.4 46.2 0.4 |
| Number of Registered Voters NAME OF CANDIDATES Joseph Andall David Augustine Winston Earl Frederick Victor Dennis Phillip Rejected Ballots Total Ballots Cast Spoilt Ballots | 283 Addendum Included VOTES % Of Votes 113 0 1 99 1 214 | 52.8 0.0 0.4 46.2 0.4 |
| Number of Registered Voters NAME OF CANDIDATES Joseph Andall David Augustine Winston Earl Frederick Victor Dennis Phillip Rejected Ballots Total Ballots Cast PARTY N.D.C. G.U.L.P. IND N.N.P. | 283 Addendum Included VOTES % Of Votes 113 0 1 99 1 214 | 52.8 0.0 0.4 46.2 0.4 |
| Number of Registered Voters NAME OF CANDIDATES Joseph Andall David Augustine Winston Earl Frederick Victor Dennis Phillip Rejected Ballots Total Ballots Cast Spoilt Ballots Polling Station | 283 Addendum Included VOTES % Of Votes 113 0 1 99 1 214 | 52.8 0.0 0.4 46.2 0.4 |
| Number of Registered Voters NAME OF CANDIDATES PARTY Joseph Andall N.D.C. David Augustine G.U.L.P. Winston Earl Frederick Victor Dennis Phillip N.N.P. Rejected Ballots Total Ballots Cast Spoilt Ballots Polling Station RO2 (b) - Mt. Rich Pre Primary School | 283 Addendum Included YOTES % Of Votes 113 0 1 99 1 214 0 | 52.8 0.0 0.4 46.2 0.4 100.0 |
| Number of Registered Voters NAME OF CANDIDATES Joseph Andall David Augustine Winston Earl Frederick Victor Dennis Phillip Rejected Ballots Total Ballots Cast Spoilt Ballots Polling Station RO2 (b) - Mt. Rich Pre Primary School Number of Registered Voters | 283 Addendum Included YOTES % Of Votes 113 0 1 99 1 214 0 | 52.8 0.0 0.4 46.2 0.4 100.0 |
| Number of Registered Voters NAME OF CANDIDATES Joseph Andall David Augustine Winston Earl Frederick Victor Dennis Phillip Rejected Ballots Total Ballots Cast Spoilt Ballots Polling Station RO2 (b) - Mt. Rich Pre Primary School Number of Registered Voters NAME OF CANDIDATES PARTY | 283 Addendum Included VOTES % Of Votes 113 0 1 99 1 214 0 274 Addendum Included VOTES % Of Votes | Cast 52.8 0.0 0.4 46.2 0.4 100.0 |
| Number of Registered Voters NAME OF CANDIDATES PARTY Joseph Andall N.D.C. David Augustine G.U.L.P. Winston Earl Frederick IND Victor Dennis Phillip N.N.P. Rejected Ballots Total Ballots Cast Spoilt Ballots Polling Station RO2 (b) - Mt. Rich Pre Primary School Number of Registered Voters NAME OF CANDIDATES PARTY Joseph Andall N.D.C. | 283 Addendum Included VOTES % Of Votes 113 0 1 99 1 214 0 274 Addendum Included VOTES % Of Votes 103 | Cast 52.8 0.0 0.4 46.2 0.4 100.0 |
| Number of Registered Voters NAME OF CANDIDATES Joseph Andall N.D.C. David Augustine Winston Earl Frederick Victor Dennis Phillip Rejected Ballots Total Ballots Cast Spoilt Ballots Polling Station RO2 (b) - Mt. Rich Pre Primary School Number of Registered Voters NAME OF CANDIDATES PARTY Joseph Andall N.D.C. G.U.L.P. | 283 Addendum Included VOTES % Of Votes 113 0 1 99 1 214 0 274 Addendum Included VOTES % Of Votes 103 0 | Cast 52.8 0.0 0.4 46.2 0.4 100.0 Cast 47.6 0.0 |
| Number of Registered Voters NAME OF CANDIDATES Joseph Andall N.D.C. David Augustine Winston Earl Frederick Victor Dennis Phillip Rejected Ballots Total Ballots Cast Spoilt Ballots Polling Station RO2 (b) - Mt. Rich Pre Primary School Number of Registered Voters NAME OF CANDIDATES PARTY Joseph Andall N.D.C. David Augustine Winston Earl Frederick Victor Dennis Phillip N.N.P. Rejected Ballots | 283 Addendum Included VOTES % Of Votes 113 0 1 99 1 214 0 274 Addendum Included VOTES % Of Votes 103 0 3 | Cast 52.8 0.0 0.4 46.2 0.4 100.0 Cast 47.6 0.0 1.3 |
| Number of Registered Voters NAME OF CANDIDATES PARTY Joseph Andall N.D.C. David Augustine G.U.L.P. Winston Earl Frederick IND Victor Dennis Phillip N.N.P. Rejected Ballots Total Ballots Cast Spoilt Ballots Polling Station RO2 (b) - Mt. Rich Pre Primary School Number of Registered Voters NAME OF CANDIDATES PARTY Joseph Andall N.D.C. David Augustine G.U.L.P. Winston Earl Frederick IND Victor Dennis Phillip N.N.P. | 283 Addendum Included VOTES | Cast 52.8 0.0 0.4 46.2 0.4 100.0 Cast 47.6 0.0 1.3 50.9 |

Polling Station

| RO3 (a) | - TAMCC. | St. Patrio | ck's Campus |
|----------------|----------|------------|-------------|
|----------------|----------|------------|-------------|

| Number of Registered Voters | _ | 410 Addendum Included | 0 |
|-------------------------------|----------|-----------------------|-----------------|
| NAME OF CANDIDATES | PARTY | VOTES | % Of Votes Cast |
| Joseph Andall | N.D.C. | 162 | 58.06 |
| David Augustine | G.U.L.P. | 2 | 0.72 |
| Winston Earl Frederick | IND | 6 | 2.15 |
| Victor Dennis Phillip | N.N.P. | 108 | 38.71 |
| Rejected Ballots | | 1 | 0.36 |
| Total Ballots Cast | | 279 | 100.00 |
| Spoilt Ballots | | 0 | |

Spoilt Ballots

Polling Station RO₃ (b) - TAMCC, St. Patrick's Campus

| Number of Registered Voters | | 410 Addendum Included | 0 |
|-----------------------------|----------|-----------------------|-----------------|
| NAME OF CANDIDATES | PARTY | VOTES | % Of Votes Cast |
| Joseph Andall | N.D.C. | 168 | 61.09 |
| David Augustine | G.U.L.P. | О | 0.00 |
| Winston Earl Frederick | IND | 4 | 1.45 |
| Victor Dennis Phillip | N.N.P. | 102 | 37.09 |
| Rejected Ballots | | 1 | 0.36 |
| Total Ballots Cast | | 275 | 100.00 |
| Spoilt Ballots | | 0 | |

Spoilt Ballots

Polling Station RO4 - St. Patrick's R. C. School

| Number of Registered Voters | | 289 AddendumIncluded | 0 |
|-------------------------------|----------|----------------------|-----------------|
| NAME OF CANDIDATES | PARTY | VOTES | % Of Votes Cast |
| Joseph Andall | N.D.C. | 126 | 70.39 |
| David Augustine | G.U.L.P. | О | 0.00 |
| Winston Earl Frederick | IND | 1 | 0.56 |
| Victor Dennis Phillip | N.N.P. | 52 | 29.05 |
| Rejected Ballots | | 0 | 0.00 |
| Total Ballots Cast | | 179 | 100.00 |
| Spoilt Rallots | | 0 | |

Spoilt Ballots

Polling Station RO₅ (a) - St. Patrick's R. C. School

| Number of Registered Voters | | 287 Addendum Included | 1 |
|--|----------|-----------------------|-----------------|
| NAME OF CANDIDATES | PARTY | VOTES | % Of Votes Cast |
| Joseph Andall | N.D.C. | 97 | 55.11 |
| David Augustine | G.U.L.P. | 0 | 0.00 |
| Winston Earl Frederick | IND | O | 0.00 |
| Victor Dennis Phillip | N.N.P. | 79 | 44.89 |
| Rejected Ballots | | O | 0.00 |
| Total Ballots Cast | | 176 | 100.00 |
| Constitution of the Consti | | 0 | |

Polling Station

| RO5 (b) - | St. Patrick's R | . C. School |
|------------------|-----------------|-------------|
|------------------|-----------------|-------------|

| Number of Registered Voters | | 282 Addendum Included | 0 |
|-------------------------------|----------|-----------------------|-----------------|
| NAME OF CANDIDATES | PARTY | VOTES | % Of Votes Cast |
| Joseph Andall | N.D.C. | 101 | 57.06 |
| David Augustine | G.U.L.P. | 3 | 1.69 |
| Winston Earl Frederick | IND | О | 0.00 |
| Victor Dennis Phillip | N.N.P. | 72 | 40.68 |
| Rejected Ballots | | 1 | 0.56 |
| Total Ballots Cast | | 177 | 100.00 |
| Spoilt Ballots | | 0 | |

Spoilt Ballots

Polling Station RO6 (a) - Fond Community Centre

| Number of Registered Voters | • | 333 Addendum Included | 0 |
|-------------------------------|----------|-----------------------|-----------------|
| NAME OF CANDIDATES | PARTY | VOTES | % Of Votes Cast |
| Joseph Andall | N.D.C. | 117 | 52.00 |
| David Augustine | G.U.L.P. | 1 | 0.44 |
| Winston Earl Frederick | IND | 7 | 3.11 |
| Victor Dennis Phillip | N.N.P. | 100 | 44.44 |
| Rejected Ballots | | О | 0.00 |
| Total Ballots Cast | | 225 | 100.00 |
| Spoilt Ballots | | 2 | |

Spoilt Ballots

Polling Station RO6 (b) - Fond Community Centre

| ` , | • | | |
|------------------------------|----------|-----------------------|-----------------|
| Number of Registered Voters | ; | 334 Addendum Included | 0 |
| NAME OF CANDIDATES | PARTY | VOTES | % Of Votes Cast |
| Joseph Andall | N.D.C. | 125 | 51.65 |
| David Augustine | G.U.L.P. | О | 0.00 |
| Winston Earl Frederick | IND | 13 | 5.37 |
| Victor Dennis Phillip | N.N.P. | 102 | 42.15 |
| Rejected Ballots | | 2 | 0.83 |
| Total Ballots Cast | | 242 | 100.00 |
| Spoilt Pallots | | 1 | |

Spoilt Ballots

Polling Station RO7 - Mt. Alexander Pentecostal Church, Prospect

| Number of Registered Voters | | 1 | |
|-----------------------------|----------|-------|-----------------|
| NAME OF CANDIDATES | PARTY | VOTES | % Of Votes Cast |
| Joseph Andall | N.D.C. | 104 | 44.64 |
| David Augustine | G.U.L.P. | 2 | 0.86 |
| Winston Earl Frederick | IND | 12 | 5.15 |
| Victor Dennis Phillip | N.N.P. | 114 | 48.93 |
| Rejected Ballots | | 1 | 0.43 |
| Total Ballots Cast | | 233 | 100.00 |
| a un II . | | | |

Polling Station RO8 (a) - Chantimelle R. C. School

| Number of Registered Voters | | 343 Addendum Included | 0 |
|-----------------------------|----------|-----------------------|-----------------|
| NAME OF CANDIDATES | PARTY | VOTES | % Of Votes Cast |
| Joseph Andall | N.D.C. | 128 | 49.23 |
| David Augustine | G.U.L.P. | 1 | 0.38 |
| Winston Earl Frederick | IND | 4 | 1.54 |
| Victor Dennis Phillip | N.N.P. | 126 | 48.46 |
| Rejected Ballots | | 1 | 0.38 |
| Total Ballots Cast | | 260 | 100.00 |
| Spoilt Ballots | | 0 | |

Polling Station RO8 (b) - Chantimelle R. C. School

| Number of Registered Voters | | 354 Addendum Included | 0 |
|-------------------------------|----------|-----------------------|-----------------|
| NAME OF CANDIDATES | PARTY | VOTES | % Of Votes Cast |
| Joseph Andall | N.D.C. | 103 | 40.87 |
| David Augustine | G.U.L.P. | O | 0.00 |
| Winston Earl Frederick | IND | 15 | 5.95 |
| Victor Dennis Phillip | N.N.P. | 134 | 53.17 |
| Rejected Ballots | | O | 0.00 |
| Total Ballots Cast | | 252 | 100.00 |
| Spoilt Ballots | | 0 | |

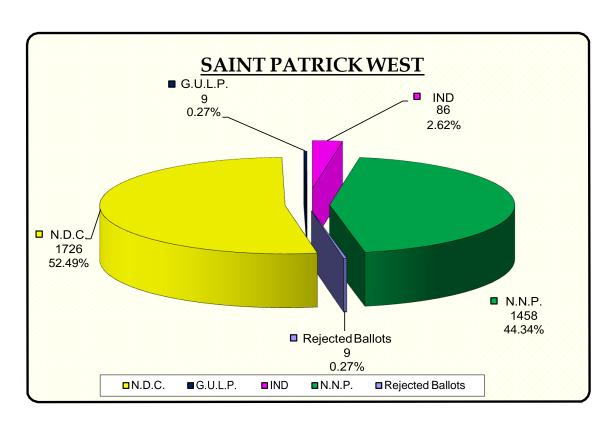
Spoilt Ballots

Polling Station RO9 - Presbyterian Church Hall, Samaritan

| | , | · | |
|------------------------------|----------|-------------------|-----------------|
| Number of Registered Voters | 268 | Addendum Included | 0 |
| NAME OF CANDIDATES | PARTY | VOTES | % Of Votes Cast |
| Joseph Andall | N.D.C. | 105 | 55.85 |
| David Augustine | G.U.L.P. | 0 | 0.00 |
| Winston Earl Frederick | IND | 16 | 8.51 |
| Victor Dennis Phillip | N.N.P. | 67 | 35.64 |
| Rejected Ballots | | 0 | 0.00 |
| Total Ballots Cast | | 188 | 100.00 |
| | | | |

Constituency of Saint Patrick West [R]

| Polling Station Ro1 - Ro9 | | 66 | |
|----------------------------------|------------------|-----------------------|-----------------|
| Number of Registered Voters | 46 | 673 Addendum Included | 2 |
| NAME OF CANDIDATES | PARTY | VOTES | % Of Votes Cast |
| Joseph Andall | N.D.C. | 1726 | 52.49 |
| David Augustine | G.U.L.P. | 9 | 0.27 |
| Winston Earl Frederick | IND | 86 | 2.62 |
| Victor Dennis Phillip | N.N.P. | 1458 | 44.34 |
| | Rejected Ballots | 9 | 0.27 |
| Total Ballots Cast | | 3288 | 100.00 |
| Spoilt Ballots | | 12 | |



FINAL SUMMARY

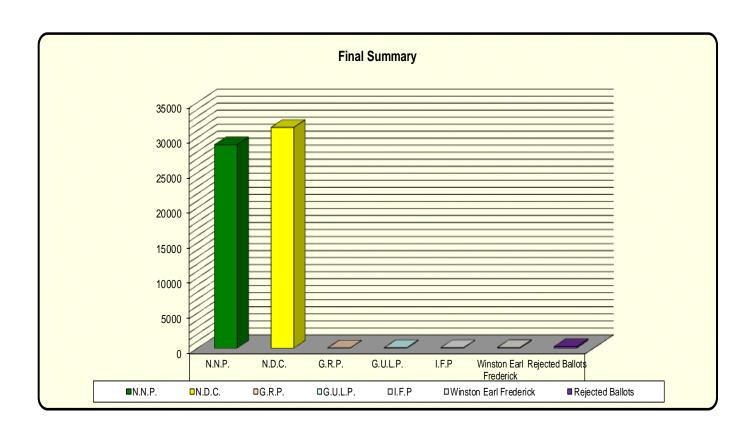
| PARTY | Votes Cast | % Of Votes Cast | % Of Votes Registered |
|------------------------|------------|-----------------|--------------------------|
| N.N.P. | 28960 | 47.59 | 33.07 |
| N.D.C. | 31432 | 51.65 | 35.90 |
| G.R.P. | 31 | 0.05 | 0.04 |
| G.U.L.P. | 66 | 0.11 | 0.08 |
| I.F.P | 60 | 0.10 | 0.07 |
| Winston Earl Frederick | 86 | 0.14 | 0.10 |
| Rejected Ballots | 218 | 0.36 | 0.25 |
| Total | 60853 | 100.00 | 69.49 |

Number of Voters As Per List Dated 10thJune 2022 (Addendum Included)

87566

TOTAL NUMBER OF REGISTERED VOTERS

87566



Appendix A

Returning Officers, Office Locations and Telephone Numbers

| CONSTITUENCY | RETURNING OFFICERS | OFFICE LOCATIONS | TEL NOS. |
|----------------------------------|------------------------------|---|----------|
| Carriacou & Petite Martinique | Wilma Stewart | Mr. Albert Alexis' Building, Middle Street, Hillsborough | 443-6430 |
| St. Andrew South East | Shirleen Robertson | Agriculture Office, Seaton James Street, Grenville | 438-5248 |
| St. Andrew South West | Wayne Horsford | La Qua's Building, Gladstone Road, Grenville | 438-5228 |
| St. Andrew North East | Evan George Matthew Bhola | Mr. Henroy Davis' Building, junction of Paradise and Cocoa Road | 442-4068 |
| St. Andrew North West | Marcia Francis | Annex to Mr. Mitchell's shop, Mirabeau | 442-4367 |
| St. David | Vincent Morain | Former NCB Building, Petite Esperance, St. David Communal Cooperative Credit Union Building, Perdmontemps, St. David | 444-6025 |
| Town of St. George | Stephen Raphael Croney | Bruce Street, St. George's (Close to exit of Sendall Tunnel) | 440-4037 |
| St. George North East | Barbara Charles | Ground Floor of Deco's Building, Tempe, St. George | 435-5032 |
| St. George North East | Barbara Charles | Dr. Alexis' Building, The Greens, St. Paul's, St. George | 435-9476 |
| St. George North West | Kevin Francis | Happy Hill, St. George (Two-storey building, Happy Hill main road after Shenda Road on the left in a northerly direction) | 440-5145 |
| | | Marian Community Centre, Cocoa Road, Marian, St. George | 440-6040 |
| St. George South East | Glen Alexander | Dr. Alexis Building, St. Paul's, St. George | 435-9477 |
| St. George South | Cheryl Ann Dunbar | Limes Road, Grand Anse, St. George (First building on the right entering the Limes Road) | 439-7108 |
| | | Springs, St. George (Next to Liz and Rawle Café`) | 443-3726 |
| St. John | Catherine Hamlet | Langton Road, Gouyave, St. John (Downstairs Mr. Carlton Frederick's Building on Langton Road | 437-1319 |
| St. Mark | Samuel Britton | Queen Street, Victoria, St. Mark (Downstairs Ms. Louise George's residence, opposite the Fish Market | 437-1101 |
| St. Patrick East | Chrislyn LaBorde | Sauteurs, St. Patrick (GIDC Building) | 442-0776 |
| St. Patrick West | Jennifer Charles | Sauteurs, St. Patrick (GIDC Building) | 442-0777 |

Appendix B

List of Polling Divisions, Polling Station, Presiding Officers and Poll

| | Constituency | Polling Division | Location of Polling Station | Presiding Officer | Poll Clerk |
|----------|--------------|---------------------|--|-----------------------|-----------------------------|
| | | A01 | Windward Medical Station | Willan Stewart | Leisha Fleary |
| | | A02 | Bogles Community Centre | Melissa Haemer | Dessa Douglas |
| | | A03(A) | Dover Government School | Jennifer Noel | Ackayda Stafford Simmons |
| | | A03(B) | Dover Government School | Cassandra Cox-Peters | Gemma Patrice |
| | | A04 | Mt. Pleasant Community Centre | Devon Matheson | Angus Modeste |
| | | A05 | Top Hill Senior Citizens Home | Jennifer Ashby-Duncan | Jevon Stafford |
| | | A06(A) | Hillsborough Government School | Donis Romain | Laurel Ambrose |
| | Carriacou | A06(B) | Hillsborough Government School | Gavin Moses | Lystra Andrew |
| | and | A07 | Hillsborough Police Station | Klint Alexander | Sonia George |
| | Petite | A08(A) | TAMCC Campus, Six Roads | Clinton Hamilton | Unique Matheson |
| | Martinique | A08(B) | TAMCC Campus, Six Roads | Giel Guy | Kathleen Peters |
| | | A09(A) | L'Esterre R.C School | Veronica Julien | Ginell De Coteau |
| | | A09(B) | L'Esterre R.C School | Lyandra Stiell | Rene Lewis |
| | | A10(A) | Harvey Vale Government School | Thereia Lendore-Mills | Jeanette Stanislaus |
| | | A10(B) | Harvey Vale Government School | Christine Mc Farlane | Ann Mary Hosten |
| | | A11(A) | Petite Martinique R.C. School | Reuben Patrice | Lindy Hazel |
| A | | A11(B) | Petite Martinique R.C. School | Kathy Joseph | Shanna Decoteau Enoe |
| A | | 18 | Special Polling Station (Police) Hillsborough Police Station | Jevon Enoe | Linda Emmons |

Clerk

| | Constituency | Polling Division | Location of Polling Station | Presiding Officer | Poll Clerk |
|---|-------------------------------|--|---|--|---|
| В | Saint Andrew South East | B01(A) B01(B) B01(C) B02(A) B02(B) B03 B04 B05 B06(A) B06(B) B07(A) B07(B) B08 | Telescope Primary School Telescope Primary School Telescope Primary School St. Andrew Anglican Primary School St. Andrew Anglican Primary School St. Andrew Anglican Primary School Dark Knight's Shop, (Blast) Soubise Post Royal Pre-School Marquis Pre-School St. Giles Anglican School St. Giles Anglican School Grand Bacolet Baptist Church Grand Bacolet Baptist Church St. Martin de Porres R.C School (Crochu) | Presiding Officer Dulice Phillip-Williams Susan Antoine Desmond Isaac Hazel-Ann Maxwell Wendell Maxwell Egbert Lageer Geraldine Rodney Kennedy Pysadee Jennifer Rodney Esther Hamilton Dessa Robertson Ketisha Mc Queen Shevon Hypolite | Poll Clerk Lloydris Hamilton Jay Buckmire Katisha Gabriel Kim Roberts-Peters Cheryl Lessey-Prince Alice Smith Rashida Collymore Alison Smith-Mitchell Ron Allard Tamara Ruffin Miona George Marva Harford Alisha Sylvester |
| | | B09(A) | Crochu Multi-Purpose Centre | Letha Mc Millian | Lexan Charles |

| | B09(B) | Crochu Multi-Purpose Centre | Dennie Walker | Anthea Thomas |
|--|--------|----------------------------------|------------------|---------------------|
| | B10 | Mamma Cannes Community Centre | Agatha John-Noel | Catherine Celestine |
| | | Special Polling Station (Police) | | |
| | 17 | Grenville Police Station | Yolande Noel | Aliza Niles |

| Constituency | Polling Division | Location of Polling Station | Presiding Officer | Poll Clerk |
|--------------|---------------------|---|----------------------|-----------------------------|
| - | C01 | Munich R.C School | Bernadette Mc Millan | Wendy Charles |
| | C02 | Munich R.C School | Lucius St. Cyr | Chillon Charles |
| | C03 | Mt. Carmel Medical Station | Claudine Paul | Susanne G. Clarke |
| | C04 | Walker Church of God | Wilma Pierre | Irinisha Roberts |
| | C05 | Cuthbert Alexis' Shop, Richmond | Joseph Harford | Salie Palmer |
| | C06 | Union Community Centre | Evans Coutain | Gillian Alexander |
| | C07(A) | Grenville Pre Primary School | Junior Alexis | Tracey Redhead |
| | C07(B) | Grenville Pre Primary School | Jacquelin Smith | Shaeba Bernard- Lawrence |
| | C08(A) | Harford Village Community Centre | Laurel George | Kellisha Douglas |
| | C08(B) | Harford Village Community Centre | Ellis Ogilvie | Maglona Bernard |
| Saint Andrew | C09(A) | Grand Bras Health Centre | Dahlia George | Claudia Lewis |
| South West | C09(B) | Grand Bras Health Centre | Dale Lessey | Eudenia Joseph-Charles |
| | C10(A) | Forde Pre-Primary School | Desmond Lewis | Otis Primus |
| | C10(B) | Forde Pre-Primary School | Glydon Christopher | Wistel Richardson |
| | C11(A) | Grenville Secondary School | Basil Calliste | Lisa Lessey |
| | C11(B) | Grenville Secondary School | Denise Roberts | Ruth Rennie |
| | C12 | Holy Innocent Anglican School | Laslyn George | Lyndonna La Guerre |
| | C13 (A) | St. James Community Centre | Augustine Balwant | Rajh Lessey |
| | C13 (B) | St. James Community Centre | Glenna Harford | June Farray-Balwant |
| | C14(A) | Birchgrove Community Centre | Sheril Nickles | Kurt Christopher |
| | C14(B) | Birchgrove Community Centre | Magdalene Camichael | Angus Phillip |
| | 22 | Special Polling Station (Police) Parliamentary Elections Office - St. Andrew South West | Joseph Noel | Lisa Patterson |

| | Constituency | Polling Division | Location of Polling Station | Presiding Officer | Poll Clerk |
|--|----------------------------|---------------------|---|-------------------------|---------------------|
| | Saint Andrew North East | D01 (A) | The Orchid Lodge | Maria Charles Viechweg | Estelita Rennie |
| | | D01(B) | The Old Paradise Pre-Primary School | Dwight Gibbs | Calisha Daniel |
| | | D01(C) | The Old Paradise Pre-Primary School | Linda Lewis-Sam | Kerrisha De Gale |
| | | D02(A) | Belair Government School | Ken Pope | Gracie Sanderson |
| | | D02(B) | Belair Government School | Lynette Tyson | Malisa Thomas |
| | | D02(C) | Belair Government School | Neltris Lambert | Lydia Gill |
| | | D03(A) | Grenada Christian Academy | Bernadette Shockness | La Bell Evans |
| | | D03(B) | Grenada Christian Academy | Desree Evans | Abdon Thomas |
| | | D04 (A) | Tivoli R.C. School | Natasha Thomas | Chaddie Bernard |
| | - 10- 0 | D04(B) | Tivoli R.C. School | Persha De Gale | Berverly Edwards |
| | | D04 (C) | Tivoli R.C. School | Maudlyn Baptiste | Ezra Prince-Noel |
| | | D05(A) | La Poterie Community Centre | Kester Lyons | Telma Burke-Thomas |
| | | D05(B) | La Poterie Community Centre | Wendy Alleyne | Nathalee Peters |
| | | D06 | Upper St. John's Community Centre | Patrina Sookram-Charles | Damon Marcelle |
| | | D07 | Paraclete Medical Station | Francis Pierre | Yoggie Brizan |
| | | 16 | Special Polling Station (Police) Camp Raymond (SSU Camp) | Eric St. Cyr | Dessima Burke-Edgar |

| | Constituenc y | Polling Division | Location of Polling Station | Presiding Officer | Poll Clerk |
|---|-------------------------------|---------------------|--|-----------------------------------|-------------------|
| E | Saint Andrew North West | E01 | Paraclete Gov't School | Emlyn Raeburn | Sandy Courtney |
| | | E02(A) | St. Mary's R.C. School, La Fillette | Chris Joseph | Sharon Gordon |
| | | E02(B) | St. Mary's R.C. School, La Fillette | Sherion Belfon-Gabriel | Kester Roberts |
| | | E02(C) | St. Mary's R.C. School, La Fillette | Jessie Douglas | Kemma Williams |
| | | E02(D) | St. Mary's R.C. School, La Fillette | Louise Jones | Calisa Smith |
| | | E03(A) | St. Michael's R.C School, Byelands | Ruthlyn Bubb-Lewis | Bernette Richards |
| | | E03(B) | St. Michael's R.C School, Byelands | Patricia Neptune | Lindy Charles |
| | | E04(A) | Paradise Medical Station | Gail Phillip | Trent Joseph |
| | | E04(B) | Paradise Medical Station | Rhonda Farray-Herry | Andrea Wilson |
| | | E05(A) | Mirabeau Agricultural Station | Doreen Charles | Karen Joseph |
| | | E05(B) | Mirabeau Agricultural Station | Pauline Hillaire | Kurleen Noel |
| | | E05(C) | Mirabeau Agricultural Station | Lavern John | Naylan John |
| | | E06(A) | Sio's Bar, Birchgrove | Henson Gittens | Basil Richards |
| | | E06 (B) | Sio's Bar, Birchgrove | Glenda Francis-Adonis | Lucinda Alexander |
| | | E07(A) | Paul's Bakery, Birchgrove | Lydia K T Charles | Vaughn Bridgeman |
| | | E07(B) | Paul's Bakery, Birchgrove | Carmeline Millette | Shane Roberts |
| | | 17 | Special Polling Station (Police) Parliamentary Elections Office, St. Andrew North West | Rachael V. St. Louis Alexander | Shanie Fletcher |

| | Constituency | Polling Division | Location of Polling Station | Presiding Officer | Poll Clerk |
|---|--------------|---------------------|--|------------------------------|------------------------------|
| | , | | Communal Credit Union Building | | |
| | | F01 | Perdmontemps | Dawn Glenis Daniel | Merryl Phillip Sylvester |
| | | F02(A) | St. Dominic's Church Centre | Asha Bailey | Eunice Simon |
| | | F02(B) | St. Dominic's Church Centre | Stephanie Ann Gooding | Charmain Sebbie Greenidge |
| | | F03(A) | St. Dominic's R.C. School | Carmella Gittens-Paul | Frances Paul |
| | | F03(B) | St. Dominic's R.C. School | Henva Simeon | Bob Phillip |
| | | F04(A) | Minorca Pre School, Windsor Forest | Kemlyn Lisa Alexander | Samantha Antoine |
| | | F04(B) | Minorca Pre School, Windsor Forest | Geoffrey Francis | Denby Fraser |
| | | F04(C) | Minorca Pre School, Windsor Forest | Galine Andrews | Paula Morain Peters |
| | | F05(A) | St. Theresa's R.C. School, Vincennes | Isaac Bhagwan | Tracey Lett |
| | | F05(B) | St. Theresa's R.C. School, Vincennes | Tessa Mc Quilkin | Anisha David |
| | | F06(A) | Corinth Government School | Herbert Ishmael Pierre | Audrey Antoine |
| | | F06(B) | Corinth Government School | Nerissa Celestine James | Cynthia Grenade Samuel |
| | | F06(C) | Corinth Government School | Karen Celestine | Agnes Fleming Mitchell |
| F | Saint David | F06(D) | Corinth Government School | Ann Marie Charles Roberts | Phillisha George |
| | | F07 | St. David's R.C. School, Belle Vue | Nicholas Paul | Janelle Bartholomew |
| | | F08(A) | Magistrate's Court, St. David | Donysia Daniel | Patrina Florence Jacob |
| | | F08(B) | Magistrate's Court, St. David | Peter Regis | Shanell Munroe |
| | | F09(A) | Berean Pre-School, Marlmount | Risha Regis | Kerry Augustus Modeste |
| | | F09(B) | Berean Pre-School, Marlmount | Denise Williams | Ancia Jessamy- Francis |
| | | F10(A) | St. Joseph's R.C Schoolm, Pomme Rose | Kurt Morain | Natanya Kingston |
| | | F10(B) | St. Joseph's R.C Schoolm, Pomme Rose | Alwyn Pierre | Kai Morain |
| | | F11(A) | Melting Pot, La Tante | Joseph Ragbasingh | Patricia Jacob Edwards |
| | | F11(B) | Melting Pot, La Tante | Delon Edwards | Carol John-Ross |
| | | F12(A) | Westerhall Secondary School | Shanta Joy Williams | Kwamina Ogilvie |
| | | F12(B) | Westerhall Secondary School | Susan Donald | Joanna Forteau-Paul |
| | | F12(C) | Westerhall Secondary School | Joan Gail Blackette | Shanic Whiteman |
| | | F12 (D) | Westerhall Secondary School | Lindona Simon | Finton Paul |
| | | 28 | Special Polling Station (Police) - Magistrate's Court - St. David | Lurine Morain | Aysha Morain |

| | Constituency | Polling Division | Location of Polling Station | Presiding Officer | Poll Clerk |
|---|--------------|---------------------|---|-----------------------|-----------------------|
| | | G01 | Magistrate's Court, St. John Street | Michael Hankey | Dayana Mitchell |
| | | G02(A) | St. George's Anglican Senior School, Church Street | Glynis Pierre | Jillian Wilson |
| | | G02(B) | St. George's Anglican Senior School, Church Street | Sherma Stephenson | Nevon Butler |
| | | G03(A) | National Stadium, River Road End | Gerald Francois | Timon Perrotte |
| | | G03(B) | National Stadium, River Road End | Mary Nola Bartholomew | Kim George Tobin |
| | | G03(C) | National Stadium, River Road End | Pearson Stroude | Monica Perrotte |
| | Town of | G03(D) | National Stadium, River Road End | Kesha Charles | Rea Nicholas |
| U | Saint George | G03(E) | National Stadium, River Road End | Dellon Douglas | Yvonne Purcell-Thomas |
| | | G04 | Marryshow House (H.A. Blaize) | Valerie Joseph | Keri St. John-Wilson |
| | | G05 | Norton's Hall, Church Street | Jacquelyn Forbes | Bjorn Bubb |
| | | G06 | Berean Christian Academy, Upper Lucas Street | Anne Pierre | Sean Lewis |
| | | G07 | St. George's SDA School, Archibald Ave. | Suzan Bubb | Kyle Noel |
| | | 13 | Special Polling Station (Police), Marryshow House | Sibyl Alexander | Keri St. John-Wilson |

| | Constituency | Polling Division | Location of Polling Station | Presiding Officer | Poll Clerk |
|--------------|----------------------------|---------------------|---|-------------------------|------------------------|
| | | H01(A) | Vendomme R. C. School | Dale Joseph-Lessey | Kadijah C. James |
| | | H01(B) | Vendomme R. C. School | Hermian Marryshow | Kadijah Belfon |
| | | H02(A) | New Hampshire Medical Station | Sylvia James-Mitchell | Chevon Julien |
| | | H02(B) | New Hampshire Medical Station | Cecil W. Johnson | Loraine A. Lewis |
| | | H03 | Constantine Methodist School | Marsha P.J. Noriega | Carlene Perryman-Rouse |
| | | H04(A) | Boca Secondary School | Agatha Paul-Prime | Sandy Lashley |
| | | H04(B) | Boca Secondary School | Gillian Peters | Yashira Peters |
| | | H05(A) | Beaulieu R.C. School | Esma L Rougier-Noel | Rockeal Telesford |
| | | H05(B) | Beaulieu R.C. School, Pre School | Kelvin Dottin | Anishca Charles |
| | Saint George North East | H05(C) | Beaulieu R.C. School, Pre School | Gary E. Jones | Calista Jules |
| | | H06(A) | L.A. Purcell's Building, La Mode | Dwane T. Cyrus | Lesley-Ann Phillip |
| \mathbf{T} | | H06(B) | L.A. Purcell's Building, La Mode | Gloria Noray- Harry | Britney Jarvis |
| | | H07(A) | St. Mary's R.C. School, Tempe | Carmen M. Lawrence | Jancintha Penny |
| | North East | H07(B) | St. Mary's R.C. School, Tempe | Ian J. Marshall | Rhonda Dominique |
| | | H07(C) | St. Mary's R.C. School, Tempe | Marcella Simmons | Karisha Cyrus |
| | | H07(D) | St. Mary's R.C. School, Tempe | Stephen Jerome | Margaret Lashley |
| | | H07(E) | St. Mary's R.C. School, Tempe | Annmarie Mason | Micha Noriega |
| | | H08(A) | Alpha Junior School, Mt. Parnassus | Veronica Sandra Gabriel | Helen Richards |
| | | H08(B) | Alpha Junior School, Mt. Parnassus | Veron L. Lewis | Nichole Neckles |
| | | H08(C) | Alpha Junior School, Mt. Parnassus | Earline Clare Gabriel | Brenda Scott |
| | | H09(A) | St. Paul's Government School | Ralph A. James | Marlene Cyrus |
| | | H09(B) | St. Paul's Government School | Ann M Dufont | Beverly S. James |
| | | H09(C) | St. Paul's Government School | Barbara A.A Hobson | Paul Williams |
| | | | Special Polling Station (Police) Parliamentary Elections Office - | | |
| | | 24 | Tempe | Raphael Johnson | Beverly Scott |

| | | Polling | | | |
|---|----------------------------|---------------|-------------------------------------|-------------------|--------------------------|
| | Constituency | Division | Location of Polling Station | Presiding Officer | Poll Clerk |
| | | J01(A) | Fontenoy Community Centre | Sybil Baptiste | Shalama Ragbasingh |
| | | J01(B) | Fontenoy Community Centre | Sekou Thompson | Dainia Samuel |
| | | J02(A) | Pier 57, Grand Mal | Martin Thomas | Sharlene Barry |
| | | J02(B) | Pier 57, Grand Mal | Evelyn Barry | Rose Ann DeGannes |
| | | J02(C) | Pier 57, Grand Mal | Ronnie Sylvester | Kendra Gibbs |
| | Saint George North West | J03(A) | Mt. Moritz Anglican School | Allan Medford | Leslie Ann Harris-Thomas |
| | | J03(B) | Mt. Moritz Anglican School | Kelly Patrick | Kathy Ann St. John |
| _ | | J04(A) | Happy Hill R.C. School | Keith Edwards | Helena Sandy |
| | | J04(B) | Happy Hill R.C. School | Theresa Mc Queen | Ena Bartholmew |
| U | North West | J04(C) | Happy Hill R.C. School | Chevon Henry | Rhea Williams |
| | | J05(A) | Brizan Community Centre-upstairs | Sheena Lewis | Staci Cox-Joseph |
| | | J05(B) | Brizan Community Centre-upstairs | Rickey Sandy | Sally Ann Haynes |
| | | | Anglican Church Building, Grenville | | |
| | | J06 | Vale | Atwell Redhead | Pamela Charles |
| | | J07 | Willis Community Centre | Shanel Franklyn | Fay-Anne Charles |
| | | | Special Polling Station (Police) | | |
| | | | Parliamentary Elections Office - | | |
| | | 15 | Happy Hill | Yvonne Jones | Allana Bowen |

| | Constituency | Polling Division | Location of Polling Station | Presiding Officer | Poll Clerk |
|------------|--------------|---------------------|---|-------------------|-------------------|
| | | K01 | Anglican High School (top) | Davis Adams | Zenna Stephens |
| | | K02(A) | Springs Open Bible Church | Debbie Fletcher | Sabina Edwards |
| | | K02(B) | Springs Open Bible Church | Clare Adams | Kwesi Davidson |
| | | K03 | Calivigny Community Centre | Esther Cox | Cecilia Mc Sween |
| | | K04(A) | St. Paul's Anglican Church | Judy Fraser | Roxane Bubb |
| | | K04(B) | St. Paul's Anglican Church | Shatonya Noel | Charmian Bubb |
| | | K04 (C) | St. Paul's Anglican Church | Thomas Alexis | Lisa Thomas |
| | Saint George | K05 | Bethel Methodist Church Hall | Joseph G.Lewis | Dale Browne |
| | | K06 | Mr. Stephen Gellineau's Shop | Mary Alexis | Kim Hopkin Alexis |
| T 7 | | K07 (A) | La Borie Community Centre | Nigel DeGale | Vilma Sandiford |
| | | K07 (B) | La Borie Community Centre | Anderson Gibson | Rose Marie Andrew |
| 17 | South East | K07 (C) | La Borie Community Centre | Joslyn La Touche | Merlyn Hazzard |
| | | K08 (A) | Marian Multipurpose Centre | Judith Regis | Cassandra Nelson |
| | | K08 (B) | Marian Multipurpose Centre | Marcia Philbert | Nareisha Bowen |
| | | K08 (C) | Marian Multipurpose Centre | Cynthia Bruno | Ker Michael Paul |
| | | K09 | NADMA, Richmond Hill | Joan Moore | Leandra Charles |
| | | K10 (A) | Morne Jaloux R.C. School | Petra Lewis | Lollita Gibson |
| | | K10 (B) | Morne Jaloux R.C. School | Rachel Worme | Shorna James |
| | | K10 (C) | Morne Jaloux R.C. School | Raul Lewis | Ashelle Lewis |
| | | 20 | Special Polling Station (Police) - St. Paul's Police Station | Jenlyn Morain | Deborah Belfon |

| | Comatituanan | Polling | Logation of Dalling Station | Dunciding Officer | Dell Clark |
|---|--------------|------------------|--|--|--------------------------------|
| | Constituency | Division | Location of Polling Station | Presiding Officer | Poll Clerk Dana Kezia Sarahlyn |
| | | T 01 (A) | South St. Coopea Coult School | Mondy Dohonoh Honny | Williams |
| | - | L01 (A) | South St. George Gov't School | Mandy Deborah Henry Anne-Marie Natalie | Williams |
| | | L01(B) | South St. George Gov't School | Daniel | Udy Melisa Clarke |
| | | L01(B) | South St. George Gov't School | Leah Ruth Joseph | Kerrie-Ann Addana Pascal |
| | | LUI(C) | South St. George Gov t School | Marsha Sonia Norge | Kerric-Aiii Addana r ascar |
| | | L01(D) | South St. George Gov't School | McDonald | Imika Junid Pascal |
| | | LUI(D) | Bouth St. George Gov t Benoof | Yvonne Cecilia Julien | IIIIKa Julia Tascai |
| | | L02 | Springs Child Development Center | Thomas | Adeisha Frances James |
| | | | | | Abigail Edlyn Richard- |
| | | L03(A) | Woburn Community Centre | Donna Barbara Calliste | Cadore |
| | | . , | · · | Anne Patricia | |
| | | L03(B) | Woburn Community Centre | Bartholomew | Moliean Munroe |
| | | . , | | Arthur Manuel Adriano | |
| | | L04(A) | Woburn Methodist Church Hall | Pierre | Terel Alister Josef Moore |
| | | | | Suzette Antoinette | Veronica Ranica Jeal |
| | | L04(B) | Woburn Methodist Church Hall | Roberts | Plenty |
| | | | | Jozelle Glenndale | |
| | | L04(C) | Woburn Methodist Church Hall | Payne | Pattrine Leanna Alexander |
| | | | The Church of Jesus Christ of Latter | | |
| | | L05(A) | Day Saints | Arlene Esther Daniel | Kassim David Abraham |
| | | | The Church of Jesus Christ of Latter | Valerie Ann Lendore- | Rosalle Christa Bruno |
| | | L05(B) | Day Saints | Ramoo | Celestine |
| | | | | Heather Anastasia | |
| | | L06(A) | School for Special Education The Limes | McIntyre | Simone Tamara Blackette |
| | | T 0 ((T) | | Frankson Delroy | 2. 2. |
| T | Saint George | L06(B) | School for Special Education The Limes | Samuel Marshall | Roxanne Simone Bell |
| | South | T 06(6) | Galacia Constitution The Line | Sharmar Sharvin | Danya Ruth Staci T St. |
| | | L06(C) | School for Special Education The Limes | Blackman | Louis Louis Matthew Branches |
| | | L06(D) | School for Special Education The Limes | Jenner Gordon James Monica Charles- | Junior Matthew Braveboy |
| | | L07(A) | Blessed Sacrament R.C School | Flecther | Jenelle Ann Flecther |
| | | L07(A) L07(B) | Blessed Sacrament R.C School | Coline Jezel Joseph | Kenisha Angel Andrew |
| | | LU/(B) | Biessed Sacrament R.C School | Conne Jezer Joseph | Sarona Wendy V Andrew- |
| | | L07(C) | Blessed Sacrament R.C School | Jude Eric Celestine | Abraham |
| | | Lor(C) | Diessed Sacrament R.C Sensor | Keteishia Karen | 7 torunum |
| | | L07(D) | Blessed Sacrament R.C School | Munroe | Chrisann Niokar Isaac |
| | | - () | | | Marcia Anne Hypolite- |
| | | L07(E) | Blessed Sacrament R.C School | Ann Gail James | Phillip |
| | | | | Decima Ruth Marlene | Josh Augustine |
| | | L07(F) | Blessed Sacrament R.C School | Blake | Bartholomew |
| | | | | Marvin Keith Finbar | |
| | | L07(G) | Blessed Sacrament R.C School | Phillip | Karina Munro-Victor |
| | | | | Roslyn J Alexander | Tessa Michelle Danile |
| | | L08(A) | Calliste Government School | Lazare | Charles |
| | | T 00 (75) | | Mesha Veron Roxanne | |
| | | L08(B) | Calliste Government School | Paul | Mashiva Adonna Munro |
| | | T 00/0 | Callista Cassassas Call 1 | Aliceson Tracey | Patricia Carmela Joseph- |
| | | L08(C) | Calliste Government School | Francis Michaella Sharan | Thomas Vadria Lakisha Sahrina |
| | | I 00(D) | Callista Covernment Sahari | Michelle Sharon | Kadria Lakisha Sobrina |
| | | L08(D) | Calliste Government School | Lazare Antoinette Julianne | Aban Olivia Marlyn Taylor |
| | | L08(E) | Calliste Government School | Perry-Lewis | Olivia Merlyn Taylor Smith |
| | | LUO(E) | Camste Government School | Kevin Donnan Duncan | CathyAnn Alexander- |
| | | L08(F) | Calliste Government School | Andrew | Pierre |
| | | LUO(F) | Cambic Government School | Allulew | 1 10110 |

| L08(G) | Calliste Government School | Brenda Cecilia LaBarrie | Daniela Fiona Irva Binda- James |
|--------|---|-----------------------------|------------------------------------|
| 31 | Special Polling Station (Police) South St. George Police Station | Veda Gemma Bruno- Victor | Antonia Jasmine Charles |

| | | Polling | | | |
|-----|--------------|----------|--|--------------------------|----------------------|
| | Constituency | Division | Location of Polling Station | Presiding Officer | Poll Clerk |
| | | M01(a) | St. John's Anglican School | Erma Mendes | Brent Mc Sween |
| | | M01(b) | St. John's Anglican School | Leon De Coteau | Sherman Benjamin |
| | | | St. John's R.C. School – Pre- School | | |
| | | M02(A) | Department | Gemma John | Jessril Welsh |
| | | | St. John's R.C. School – Pre- School | | |
| | | M02(B) | Department | Ian George | Curlyn Lewis |
| | | | St. John's R.C. School – Pre- School | | |
| | | M02(C) | Department | Corine Mitchell | Jerry Alexis |
| | | M03(A) | Gouyave Methodist Church | Wilma Sam Richard | Alvin Ferguson |
| | | M03(B) | Gouyave Methodist Church | Martin Mendes | Shane Mc Ewen |
| | | M04(A) | Grand Roy Government School | Miliora DaBreo | Lystia Frederick |
| | | M04(B) | Grand Roy Government School | Nigel Forrester | Allena Thomas |
| | Saint John | M04(C) | Grand Roy Government School | Emmanuel Bain | Cynthia James |
| TAT | | M05(A) | Concord Government School | Deborah Cadore | Kieran Licorish |
| | | M05(B) | Concord Government School | Pamela Duncan | Dale Cadore-Matthew |
| | | M05(C) | Concord Government School | Vaughn Williams | Hubert Philbert |
| | | M06 | Florida Medical Station | Rodney Mc Intyre | Horace George |
| | | M07(A) | Florida Government School | Cheryl Pierre | Tasha Thomas |
| | | M07(B) | Florida Government School | Eunice Philbert | Kavi Smith |
| | | M07(C) | Florida Government School | Deborah De Coteau | Nika Charles |
| | | M08(A) | Mt. Nesbit Community Centre | Betty Charles | Rita Lewis Bernadine |
| | | M08(B) | Mt. Nesbit Community Centre | Frances Taylor | Valdaman Bedeau |
| | | M09 | Clozier Community Centre | Glenroy George | Marsha Boldeau |
| | | 21 | Special Polling Station (Police) Gouyave Police Station | Henry Duncan | Anselm Calliste |

| | | Polling | | | |
|---|--------------|----------|--|-------------------|---------------------|
| | Constituency | Division | Location of Polling Station | Presiding Officer | Poll Clerk |
| | | N01 | Maran Community Centre | Cherly Raymond | Tanika Straker |
| | | N02(A) | Victoria Pre Primary School | Norril Wilson | Melinda Phillip |
| | | N02(B) | Victoria Pre Primary School | Terry Francis | Keida Pierre |
| | | N02(C) | Victoria Pre Primary School | Davis Phillip | Marcia Ogilvie |
| | | N03(A) | Victoria Child Development Centre | Louise George | Berlyn Mitchell |
| | | 1100(11) | Victoria Child Development | Double deerge | |
| | | N03(B) | Centre | Michael Sylvester | Rodney Julien |
| | | N04(A) | St. Mark's Secondary School | Asif Welsh | Carnisha Phillip |
| N | Saint. Mark | N04(B) | St. Mark's Secondary School | Suelin John | Mary Barry |
| I | Saint. Mark | N04(C) | St. Mark's Secondary School | Gordon Welsh | Merle James |
| | | N05(A) | Mrs. De Allie's Residence, Duquesne | Marvlyn Fletcher | Sheena Narayan |
| | | | Mrs. De Allie's Residence, | | |
| | | N05(B) | Duquesne | Alona De Allie | Juliann Andall |
| | | | Samaritan Presbyterian | | |
| | | NO6 | School | Sasha Belfon | Betty Rennie-Forbes |
| | | | Special Polling Station | | |
| | | | (Police) - Parliamentary | | |
| | | 13 | Elections Office St. Mark | George Phillip | Agatha Mark |

| | Constituency | Polling Division | Location of Polling Station | Presiding Officer | Poll Clerk |
|---|--------------------|---|--|---|---|
| | Saint Patrick East | P01 (A) P01(B) P02(A) P02(B) P03(A) P03(B) P03(C) | Hermitage Government School Hermitage Government School Mt Rose SDA Primary School Mt Rose SDA Primary School River Sallee Government School River Sallee Government School River Sallee Government School | Denise Mason Michelle Mc Leish Anasia Toussaint Malisha Thomas Merly Cornwall Carl Andall Rawle Roberts | Shannel Thomas Yvonne Burke Johnell Alexander Nancy Hamlet Dale Gordon Delis Peters Maxian John |
| P | | P04 | New Testament Church | Hansen Raeburn | Alicia Patrick |
| | | P05(A) | St. Ann's Pre Primary School | Kenneth Charles | Kelly Hall |
| | | P05(B) | St. Ann's Pre Primary School | Alisha Sylvan | Adeltris Roberts |
| | | P05(C) | St. Ann's Pre Primary School | Johnny Noel | Tarchel George |
| | | P06(A) | St. Patrick Anglican School | Audley Brown | Sabina Alexander |
| | | P06(B) | St. Patrick Anglican School | Grace Mitchell | Asha Julien |
| | | 14 | Special Polling Station (Police) Sauteurs Police Station | Miguel Toussaint | Jeff David Gairy |

| | Constituency | Polling Division | Location of Polling Station | Presiding Officer | Poll Clerk |
|--------------|---------------|---------------------|--|------------------------|---------------------------------|
| | | R01 (A) | Hermitage Medical Station | Kisha Flanders | Donnish James |
| | | R01 (B) | Hermitage Medical Station | Andrea Date | Avian Thomas |
| | | R02(A) | Mt. Rich Pre-Primary School | Rhonda Joseph-Hillaire | Tracy Francois |
| | | R02(B) | Mt. Rich Pre-Primary School | Bryan Scott | Leranda Mc Intosh Richardson |
| | | R03(A) | TAMCC, St. Patrick Campus | Jossian John- Lewis | Ludine Best |
| | | R03(B) | TAMCC, St. Patrick Campus | Devon Charles | Alice Mc Queen |
| | | R04 | St. Patrick R.C School | Jennifer Smith-Paul | Tyrell Williams |
| \mathbf{p} | Saint Patrick | R05(A) | St. Patrick R.C School | Leah Oneal | Lystra Mark |
| 1 | West | R05(B) | St. Patrick R.C School | Gloria Jones | Hazel Ann Samuel-Robinson |
| | | R06(A) | Fond Community Centre | Carroline Gilbert | Theresa Charles |
| | | R06(B) | Fond Community Centre | Trevin Hutchinson | Sherin La Borde |
| | | R07 | Pentecostal Church, Mt. Alexander | Jervis Dabreo | Estelle Noel |
| | | R08(A) | Chantimelle R.C. School | Hensley Jeffrey | Michelle Baptiste |
| | | R08(B) | Chantimelle R.C. School | Jennilyn Mitchell | Jenna Ferguson |
| | | R09 | Presbyterian Church, Samaritan | Faith Philip | Leslie-Ann Samuel-Elahie |
| | | 16 | Special Polling Station (Police) Hermitage Police Station | Trevor Hutchinson | Ann Marie Jones |

Appendix C

Nomination Day Report

| Candidates | Party |
|---------------------------------------|--|
| W. 1 D. 134 | N D VD |
| • | NNP |
| Tevin Camilloh Andrews | NDC |
| E 1' C 1 P' | NINID |
| | NNP |
| | NDC |
| | NNP |
| | NDC |
| | IFP |
| | NNP |
| • | NDC |
| | NNP |
| | NDC |
| | NNP |
| | NDC |
| Junior Francis | IFP |
| | ND C |
| _ | NDC |
| Charles Peter David | NNP |
| Ron Livingston Redhead | NDC |
| | NNP |
| | GRP |
| 9 | NNP |
| | NDC |
| - | IFP |
| | NNP |
| | GRP |
| · · · · · · · · · · · · · · · · · · · | NDC |
| | GRP |
| Norland Sebastian Cox | NNP |
| | NDC |
| • | GULP |
| Alvin Martin DaBreo | NNP |
| | NDC |
| <u> </u> | NNP |
| | GULP |
| | NDC |
| | Kindra Beryl Maturine-Stewart Tevin Camilloh Andrews Emmalin Celena Pierre David Andrew Yolande Bain-Horsford Lennox John Andrews Jennel Karla Ramsee Kate Lewis-Peters Tessa St. Cyr Delma Thomas Gloria Ann Thomas Oliver Thomas Joseph Dickon Amiss Thomas Mitchell Junior Francis Claudette Joseph Charles Peter David Ron Livingston Redhead Nimrod Oliver Ollivierre Martin Washington Edwards Keith Claudius Mitchell Gayton Jonathan La Crette Bassanio Nicholas Gregory Clarence Bowen Dennyka Checkley Phillip Alfred Telesford Mendell Glenon Samuel Norland Sebastian Cox Andy Joseph Williams Geoffrey Urias Lincoln Preudhomme |

| St. Patrick East | St. Patrick East Pamela Dale Moses | |
|------------------|------------------------------------|-------------|
| | Dennis Sylvester Matthew-Cornwall | NDC |
| | Nigel Martin John | GULP |
| | Joseph Andall | NDC |
| St. Patrick West | Winston Earl Frederick | Independent |
| | Victor Dennis Selford Phillip | NNP |
| | Augustine David | GULP |

At the close of nomination today, forty-one (41) individuals were nominated as candidates for the General Elections of June 23, 2022 in Grenada Carriacou and Petite Martinique. The National Democratic Congress (NDC) and the New National Party (NNP) nominated fifteen (15) candidates each.

Grenada Renaissance Party (GRP) nominated three (3) candidates.

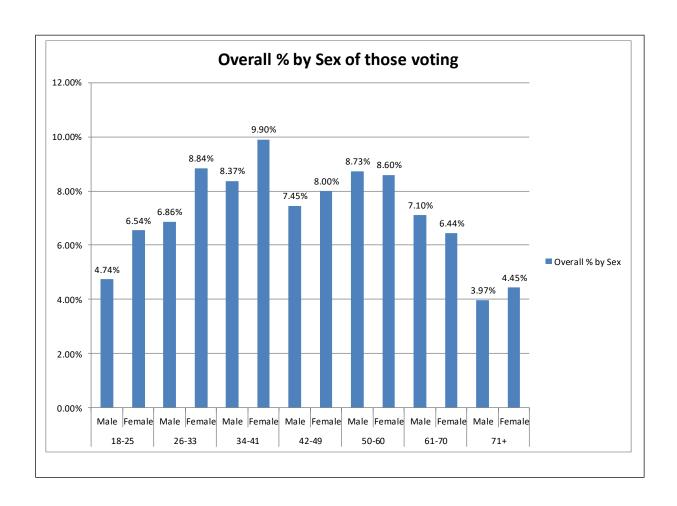
Independent Freedom Party nominated three (3) candidates.

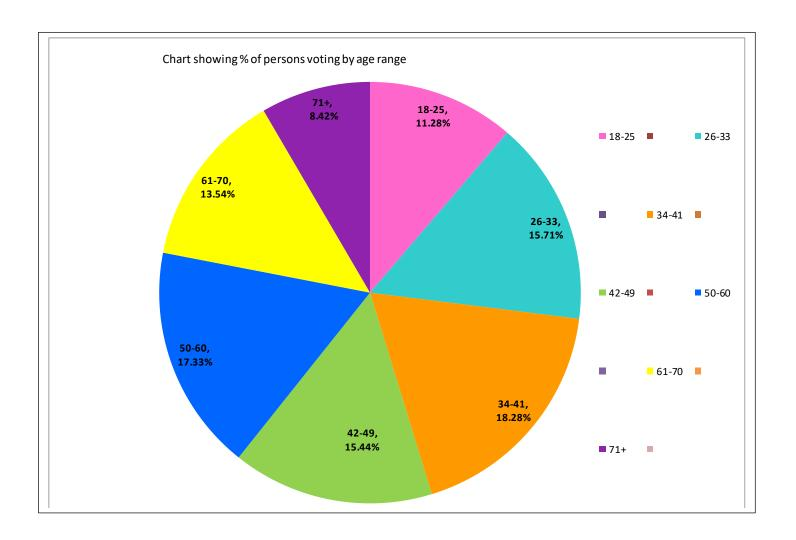
Grenada United Labour Party (GULP) nominated four (4) candidates.

There was one (1) independent candidate.

Appendix D

Demographic Analysis





Appendix E

Expenditure Report for General Elections 2022

| Expenditure Report for General Elections - 2022 | | |
|---|-----------|------------|
| ELECTION OFFICERS (Honorarium) | PERSONNEL | TOTAL |
| Returning Officers | 15 | 21,700.00 |
| Presiding Officers | 270 | 243,000.00 |
| Poll Clerks | 270 | 189,000.00 |
| Special Presiding Officers - | 15 | 11,250.00 |
| Special Poll Clerks | 15 | 8,250.00 |
| Marshalls | 115 | 56,350.00 |
| Election Clerks | 19 | 13,300.00 |
| Administrative Staff (Overtime) | 11 | 36,953.24 |
| Auxiliary workers | 3 | 4,160.00 |
| TOTAL | | 583,963.24 |
| m 1. G | | T |
| Travel to Carriacou | | 1 000 40 |
| Accommodation | | 1,032.42 |
| Meals | | 978.10 |
| Tickets | | 480.00 |
| TOTAL | | 2,490.52 |
| Supplies and Materials | | |
| Office Supplies | | 155,599.14 |
| Brokerage fees | | 1,674.31 |
| Food | | 3,253.00 |
| Postage | | 110.00 |
| TOTAL | | 160,636.45 |
| Rental Expenses | | |
| Rental of Residential Property (Polling Stations) | | 5,100.00 |
| Rental of Conference Room | | 775.00 |
| Rental of Chairs/Tables/Portable Toilets | | 5,895.05 |
| Re-imbursement Transportation expenses | | 900.00 |
| Rental of Vehicles | | 12,510.00 |
| TOTAL | | 25,180.05 |
| OUTSOURCING AND OTHER SERVICES | | |
| Training (Poll Workers) | | 3,500.00 |
| Outsourced services | | 66,080.72 |
| Advertisement (Radio & Television) | | 17,347.90 |
| Publication (Print Media) | | 23,862.50 |
| TOTAL | | 110,791.12 |
| GRAND TOTAL | | 883,061.38 |