Contents

Introduction	3
Training	4
Legislative Amendments	4
Voter Education and Awareness	4
Polling Division and Polling Station Changes	5
Issuance of Writ	7
Special Election Day	7
Election Day	9
Post-Election Day	9
Election Result Data	10
Constituency of Carriacou & Petite Martinique [A]	10
Constituency of Saint Andrew South East [B]	16
Constituency of Saint Andrew South West [C]	21
Constituency of Saint Andrew North East [D]	27
Constituency of Saint Andrew North West [E]	32
Constituency of Saint David [F]	37
Constituency of Town of Saint George [G]	45
Constituency of Saint George North East (H)	49
Constituency of Saint George North West [J]	56
Constituency of Saint George South East [K]	61

Constituency of Saint George South [L]	66
Constituency of Saint John [M]	74
Constituency of Saint Mark [N]	80
Constituency of Saint Patrick East [P]	84
Constituency of Saint Patrick West [R]	88
FINAL SUMMARY	93
Acknowledgement	95
Appendix A	96
Returning Officers, Office Locations and Telephone Numbers	96
Appendix B	97
List of Polling Divisions, Polling Stations, Presiding Officers and Poll Clerks	97
Appendix C	108
Polling Divisions of the Electoral Constituencies	108
Appendix D	151
Nomination Report	151
Appendix E:	153

Introduction

The Grenada Constitutional Referendum of 2016 initiated the real preparation of the Parliamentary Elections Office for the imminent elections mandated by the Grenada Constitution of 1973.

By the end of February 2017, Her Excellency the Governor-General terminated the appointments of eight (8) Registration Officers. Immediately, the newly appointed officers began a series of extensive training in order to effectively carry out their functions.

The Assistant Supervisor of Elections tendered her resignation in February and Ms. Gretha Franklyn was chosen to fill the existing vacancy by the Governor-General in April of 2017.

Cooperation of long-standing Registration Officers, office staff and Assistant Registration Officers contributed immensely in acquiring the readiness level that was exhibited. A mock general elections exercise was conducted from June to August of 2017, in which all officers were exposed to the requirements of the Representation of the People Act Cap. 286A and amendments. Several interactive sessions were held and by September of 2017 our officers unanimously stated that they felt ready for the task ahead. This assurance meant that polling stations, presiding officers and poll clerks had to be addressed. In their monthly reports, feedbacks were provided regarding the above in the various constituencies.

It must be noted that all presiding officers and poll clerks who served in constituencies where they were not registered were placed in their constituencies in order to afford them the opportunity to vote if they chose to do so. This arrangement was supported by our Registration Officers.

Training

Training sessions for all presiding officers and poll clerks began on 29th November, 2017 and ended on 13th December, 2017. PowerPoint presentations and handouts were done by the head office and two experienced officers, namely, Mrs. Meryl Lord and Mr. Matthew Joseph. These were well received and in the words of most officers "needed and timely". Demonstrations were done to assist persons in fully understanding requirements in handling electors with disabilities or those who would need special assistance on polling day. Further sessions led by the Head Office for Returning Officers, Presiding Officers and Poll Clerks took place from 22nd February to 28th February, 2018. No one was left out as meetings with candidates and agents were facilitated from 31st January to 12th February, 2018. They were well attended and persons benefitted from the sharing of our Systems Administrator, Mr. Michael Millette. The Registration/Returning Officers held many sessions with their officers to further strengthen their understanding of the process. Quizzes were organized in some constituencies.

Our Attorney-General coordinated a session on 17th January, 2018 at the Public Workers Union Building where many issues were clarified.

Legislative Amendments

From the last General Election of 19th February, 2013, the Representation of the People Act Cap. 286A has been amended by Act No. 27 of 2016 (Representation of the People (Amendment) Act, 2016) and Act No. 36 of 2017 (Representation of the People (Amendment) Act, 2017).

Voter Education and Awareness

The website organized by the Parliamentary Elections Office www.peogrenada.org was invaluable in educating persons about our operations and for checking their registration status. Many thousands interacted with this service and it is now an important tool in our operations. The Parliamentary Elections Office has embraced technology. This area will continue to be strengthened.

Our Civic and Voter Registration Officer, Mr. Ferdinand Phillip did a fantastic job in visiting schools, engaging the electorate in the streets and bus terminals, sharing on radio and television about the rights and responsibilities of stakeholders. The program "Empowering the Electorate" really helped in educating the electorate. The many interviews and appearances on television and radio programs by officers from the Parliamentary Elections Office were commendable. Feedbacks were encouraging and comments like "first time we have so much information concerning the Parliamentary Elections Office" were received. We spared no resource or opportunity to educate.

Polling Division and Polling Station Changes

In the constituency of Town of St. George an outstanding issue was laid to rest. Polling divisions G07 and G09 had reached to very small numbers that would have interfered with the integrity of the process. A decision was taken to merge polling divisions G07 and G01 and polling divisions G08 and G09. This meant that polling divisions G08 and G09 became polling division G07 in order to fall in line with consecutive numbers for the various polling divisions. As a result, Town of St. George had seven (7) instead of nine (9) polling divisions. This was long overdue.

Polling stations were examined for accessibility and convenience as persons with disabilities were heard. I wish to thank the Government for the construction of a motorable concrete ramp at the St. Dominic's R.C. School in time for elections.

The under-mentioned changes were made regarding polling stations used in the constituencies.

St. Andrew South West

• C04 – Baptiste's shop, De Blandeau was replaced by Walker Church of God.

St. Andrew North West

• E04 – Night of the Quarter Moon was replaced by Paradise Medical Station.

St. David

• F11 – Fraser's Salon, La Tante was replaced by The Melting Pot in La Tante.

Town of St. George

- G01 Magistrate's Court #1 was replaced by Magistrate's Court #3.
- G02 Old Wesley Hall School was replaced by St. George's Anglican Senior School.
- G05 Parliamentary Elections Office in the GUT Building was replaced by St. Joseph's Convent on upper Church Street.
- G08 and G09 which were merged to become G07 now voted at the St. George's SDA School in Archibald Avenue.

St. George North East

- H01 located at the Vendomme Community Center in the previous election was now at the Vendomme R.C. School.
- H02 which previously was housed in Brownie's Hideaway was housed at the New Hampshire Medical Station.

St. George North West

- J01 moved from Cornerstone Ministry Church, Cherry Hill to Fontenoy Community Center.
- J02 moved from Sunset View Restaurant and Grand Mal Community Center to LaQua Building in Grand Mal.

St. George South East

- K01 moved from the Veterinary Lab to Anglican High School (Top).
- K03 moved from Wilfred Ross' Residence to Calivigny Community Center.
- K05 moved from Mrs. James Shop and Bar to Bethel Methodist Church Hall.

St. Mark

• N03 moved from the Parliamentary Election Constituency Office to Victoria Hotel.

St. Patrick East

• P04 moved from Jim Cornwall's premises in Morne Fendue to New Testament Church, Morne Fendue.

All facilities had water, washroom facilities and ramps where necessary.

Issuance of Writ

On Tuesday, 30th January, 2018, Her Excellency the Governor-General issued writs to fifteen (15) Returning Officers appointed under Section 29(3) of the Representation of the People Act Cap. 286A, to conduct General Elections in fifteen (15) constituencies on Tuesday 13th March, 2018 in the State of Grenada.

The last date for registration was Monday, 29th January, 2018.

Police Officers were required to vote on Friday, 9th March, 2018.

All materials and boxes were delivered as recommended by law.

Special Election Day

In accordance with section 43 of the Representation of the People Act, Cap. 286 the Governor-General appointed March 9, 2018 from 6 a.m. to 5 p.m. as Special Polling Day for police officers. Special polling stations were established in the fifteen (15) constituencies and eight hundred and eighty (880) police officers were eligible to vote on that day.

The turnout was as follows:

Constituency	# Registered	# Voted	%
Carriacou and Petite Martinique	24	20	83.3
St. Andrew South East	56	52	92.9
St. Andrew South West	76	71	93.4
St. Andrew North East	87	86	98.9
St. Andrew North West	69	62	89.9
St. David	109	95	87.2
Town of St. George	34	29	85.3
St. George North East	72	64	88.9

Total	880	776	88.2%
St. Patrick West	69	59	85.5
St. Patrick East	48	43	89.6
St. Mark	37	28	75.7
St. John	61	49	80.3
St. George South	63	55	87.3
St. George South East	44	37	84.1
St. George North West	31	26	83.9

Election Day

Election Day was March 13, 2018. Two hundred and fifty-four (254) polling stations were set up in the fifteen (15) constituencies, where five hundred and eight (508) Presiding Officers and Poll Clerks ensured that everything was in place for a prompt start at 6 a.m.

A total of seventy eight thousand, two hundred and ninety-five (78,295) persons were eligible to cast their ballots in the General Elections. That includes eight hundred and eighty (880) police officers who were eligible to cast their ballots on March 9, 2018 (Special Polling Day).

Voters turned out early and long lines were reported throughout the country in the early hours. No more than three hundred and thirty-one (331) persons voted in any one of the stations.

During the day, two (2) calls were received about irregularities in the St. George North East and North West constituencies. Quickly, the Returning Officers for the respective constituencies were asked to intervene. They reported that upon investigation the matters couldn't be verified and voting was going smoothly in all stations. Calls to other constituencies revealed the same.

Observer Mission Groups from the Organization of American States (OAS) (6 persons), CARICOM (11 persons) and British High Commission (1 person) were provided with credentials and other information requested in order to gain access to visit the polling stations and make unfettered observations as desired.

Reports state that one hundred and sixteen (116) polling stations were visited by the OAS Team on Polling Day.

Preliminary results which came in rapidly on the night of the elections indicated that the New National Party (NNP) led by Dr. Keith Mitchell had a majority in all fifteen (15) constituencies.

Post-Election Day

The following day, Wednesday, March 14, 2018 was declared a public holiday; therefore, the final count was postponed for Thursday, March 15, 2018.

The results were unchanged although there were a few minor changes with preliminary numbers.

After the final count on March 15, 2018, it was confirmed that a total of fifty seven thousand, six hundred and fifteen (57,615) electors voted in the Elections.

Election Result Data

Spoilt Ballots

GRENADA GENERAL ELECTIONS 2018

Constituency of Carriacou & Petite Martinique [A]

Polling Division AO1 - Windward Medical Station Number of Registered Voters NAME OF CANDIDATES Tevin Camilloh Andrews NDC Kindra Mathurine-Stewart NNP Kerry Velon Simmons TPP Rejected Ballots Total Ballots Cast Spoilt Ballots	PARTY	334 Addendum Included VOTES	0 % Of Votes Cast 37.89 61.67 0.44 0.00 100.00
Polling Division AO2 - Bogles Community Centre Number of Registered Voters NAME OF CANDIDATES Tevin Camilloh Andrews NDC Kindra Mathurine-Stewart NNP Kerry Velon Simmons TPP Rejected Ballots Total Ballots Cast Spoilt Ballots	PARTY	328 Addendum Included VOTES 117 98 7 2 224	0 % Of Votes Cast 52.23 43.75 3.13 0.89 100.00
Polling Division A03 (a) - Dover Government School Number of Registered Voters NAME OF CANDIDATES Tevin Camilloh Andrews NDC Kindra Mathurine-Stewart NNP Kerry Velon Simmons TPP Rejected Ballots Total Ballots Cast	PARTY	198 Addendum Included VOTES 47 96 0 1	0 % Of Votes Cast 32.64 66.67 0.00 0.69 100.00

0

Polling Division A03 (b) - Dover Go

A03 (b) - Dover Government Scho	ol		
Number of Registered Voters		204 Addendum Included	0
NAME OF CANDIDATES	PARTY	VOTES	% Of Votes Cast
Tevin Camilloh Andrews	NDC	83	56.46
Kindra Mathurine-Stewart	NNP	60	40.82
Kerry Velon Simmons	TPP	2	1.36
Rejected Ballots		2	1.36
Total Ballots Cast		147	100.00
Spoilt Ballots		0	

Polling Division

nmunity Centre	9	
	288 Addendum Included	0
PARTY	VOTES	% Of Votes Cast
NDC	108	54.00
NNP	92	46.00
TPP	0	0.00
	0	0.00
	200	100.00
	0	
I	PARTY NDC NNP	NDC 108 NNP 92 TPP 0 0 200

Polling Division A05 - Top Hill Senior Cotizens Ho

A05 - Top Hill Senior Cotizens Ho	me			
Number of Registered Voters		328 Adde	ndum Included	0
NAME OF CANDIDATES	PARTY	,	VOTES	% Of Votes Cast
Tevin Camilloh Andrews	NDC		94	39.83
Kindra Mathurine-Stewart	NNP		141	59.75
Kerry Velon Simmons	TPP		0	0.00
Rejected Ballots			1	0.42
Total Ballots Cast			236	100.00
Spoilt Ballots		0		

Polling Division

•						
A06 (a) - Hillsborough Government School						
Number of Registered Voters		254 Addendum Included	0			
NAME OF CANDIDATES	PARTY	VOTES	% Of Votes Cast			
Tevin Camilloh Andrews	NDC	98	52.69			
Kindra Mathurine-Stewart	NNP	87	46.77			
Kerry Velon Simmons	TPP	0	0.00			
Rejected Ballots		1	0.54			
Total Ballots Cast		186	100.00			
Spoilt Ballots		0				

Polling Division A06 (b) - Hillsborough Government Schumber of Registered Voters NAME OF CANDIDATES Tevin Camilloh Andrews Kindra Mathurine-Stewart Kerry Velon Simmons Text Rejected Ballots Total Ballots Cast Spoilt Ballots	PARTY C P	262 Addendum Included VOTES 121 66 0 1 188	0 % Of Votes Cast 64.36 35.11 0.00 0.53 100.00
Polling Division A07 - Hillsborough Police Station Number of Registered Voters NAME OF CANDIDATES Tevin Camilloh Andrews Kindra Mathurine-Stewart Kerry Velon Simmons TP Rejected Ballots Total Ballots Cast Spoilt Ballots	P	Police Included 286 Addendum Included VOTES 93 111 0 1 205	24 0 % Of Votes Cast 45.37 54.15 0.00 0.49 100.00
Polling Division A08 (a) - TAMCC Campus, Brunswick Number of Registered Voters NAME OF CANDIDATES Tevin Camilloh Andrews Kindra Mathurine-Stewart Kerry Velon Simmons TP Rejected Ballots Total Ballots Cast	PARTY C P	259 Addendum Included VOTES 63 116 1 1	0 % Of Votes Cast 34.81 64.09 0.55 0.55 100.00

Total Ballots Cast *Spoilt Ballots*

Polling Division A08 (b) - TAMCC Campus, Brunsv Number of Registered Voters NAME OF CANDIDATES Tevin Camilloh Andrews Kindra Mathurine-Stewart Kerry Velon Simmons Rejected Ballots Total Ballots Cast Spoilt Ballots	vick NDC NNP TPP	PARTY	211 Addendum Included VOTES 50 96 0 1 147	0 % Of Votes Cast 34.01 65.31 0.00 0.68 100.00
Polling Division A09 (a) - L'Esterre R.C. School Number of Registered Voters NAME OF CANDIDATES Tevin Camilloh Andrews Kindra Mathurine-Stewart Kerry Velon Simmons Rejected Ballots Total Ballots Cast Spoilt Ballots	NDC NNP TPP	PARTY	371 Addendum Included VOTES 144 126 1 0 271	0 % Of Votes Cast 53.14 46.49 0.37 0.00 100.00
Polling Division A09 (b) - L'Esterre R.C. School Number of Registered Voters NAME OF CANDIDATES Tevin Camilloh Andrews Kindra Mathurine-Stewart Kerry Velon Simmons Rejected Ballots Total Ballots Cast Spoilt Ballots	NDC NNP TPP	PARTY	369 Addendum Included VOTES 129 149 1 280	0 % Of Votes Cast 46.07 53.21 0.36 0.36 100.00
Polling Division A10 (a) - Harvey Vale Government Number of Registered Voters NAME OF CANDIDATES Tevin Camilloh Andrews Kindra Mathurine-Stewart Kerry Velon Simmons Rejected Ballots Total Ballots Cast	NDC NNP TPP	ool PARTY	309 Addendum Included VOTES 116 98 2 1 217	0 % Of Votes Cast 53.46 45.16 0.92 0.46 100.00

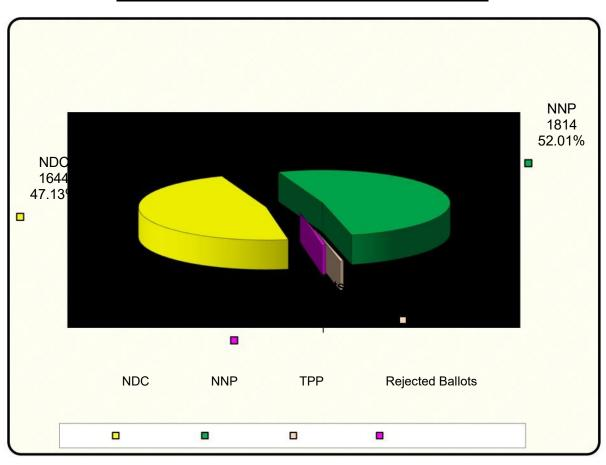
Spoilt Ballots

Kindra Mathurine-Stewart	Schoo NDC NNP TPP	I PARTY	305	Addendum Included VOTES 94 116 0 1 211	0 % Of Votes Cast 44.55 54.98 0.00 0.47 100.00
Kindra Mathurine-Stewart	NDC NNP TPP	PARTY	280	Addendum Included VOTES 89 114 0 1	0 % Of Votes Cast 43.63 55.88 0.00 0.49 100.00
	chool NDC NNP TPP	PARTY	296	Addendum Included VOTES 112 108 0 0 220	0 % Of Votes Cast 50.91 49.09 0.00 0.00 100.00

Constituency of Carriacou & Petite Martinique [A]

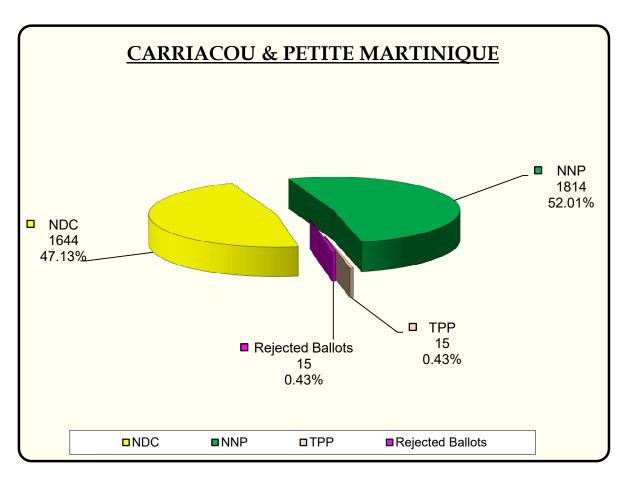
Polling Divisions A01 -A11		Police Included	24
Number of Registered Voters	48	0	
NAME OF CANDIDATES	PARTY	VOTES	% Of Votes Cast
Tevin Camilloh Andrews	NDC	1644	47.13
Kindra Mathurine-Stewart	NNP	1814	52.01
Kerry Velon Simmons	TPP	15	0.43
	Rejected Ballots	15	0.43
Total Ballots Cast		3488	100.00
Spoilt Ballots		3	

CARRIACOU & PETITE MARTINIQUE



Constituency of Carriacou & Petite Martinique [A]

Polling Divisions A01 -A11		Police Included	24
Number of Registered Voters	48	382 Addendum Included	0
NAME OF CANDIDATES	PARTY	VOTES	% Of Votes Cast
Tevin Camilloh Andrews	NDC	1644	47.13
Kindra Mathurine-Stewart	NNP	1814	52.01
Kerry Velon Simmons	TPP	15	0.43
	Rejected Ballots	15	0.43
Total Ballots Cast		3488	100.00
Spoilt Ballots		3	



GRENADA GENERAL ELECTIONS 2018

Constituency of Saint Andrew South East [B]

Polling Division B01 (a) - St. Andrew's Anglican Sec Number of Registered Voters NAME OF CANDIDATES Emmalin Pierre Patrick Simmons Rejected Ballots Total Ballots Cast Spoilt Ballots	PARTY N.N.P. N.D.C.	376 Addendum Inclu VOTES	ded 181 101 0 282	0 % Of Votes Cast 64.18 35.82 0.00 100.00
Polling Division B01 (b) - St. Andrew's Anglican Secondary Number of Registered Voters NAME OF CANDIDATES Emmalin Pierre Patrick Simmons Rejected Ballots Total Ballots Cast Spoilt Ballots	PARTY N.N.P. N.D.C.	385 Addendum Inclu VOTES	ded 202 98 1 301	0 % Of Votes Cast 67.11 32.56 0.33 100.00
Polling Division B01 (c) - St. Andrew's Anglican Sec Number of Registered Voters NAME OF CANDIDATES Emmalin Pierre Patrick Simmons Rejected Ballots Total Ballots Cast Spoilt Ballots	PARTY N.N.P. N.D.C.	380 Addendum Inclu VOTES	ded 177 102 4 283	0 % Of Votes Cast 62.54 36.04 1.41 100.00
Polling Division B02 (a) - St. Andrew Anglican Prin Number of Registered Voters NAME OF CANDIDATES Emmalin Pierre Patrick Simmons Rejected Ballots Total Ballots Cast Spoilt Ballots	nary School PARTY N.N.P. N.D.C.	Police Included 303 Addendum Inclu VOTES	133 89 3 225	56 0 % Of Votes Cast 59.11 39.56 1.33 100.00

Polling Division BO2 (b) - St. Andrew Anglican Prin Number of Registered Voters NAME OF CANDIDATES Emmalin Pierre Patrick Simmons Rejected Ballots Total Ballots Cast Spoilt Ballots	nary School PARTY N.N.P. N.D.C.	248 Addendum Included VOTES 94 75 1 170	0 % Of Votes Cast 55.29 44.12 0.59 100.00
Polling Division B03 - R & J's Sports Bar, Soubise Number of Registered Voters NAME OF CANDIDATES Emmalin Pierre Patrick Simmons Rejected Ballots Total Ballots Cast Spoilt Ballots	PARTY N.N.P. N.D.C.	324 Addendum Included VOTES 153 81 1 235	0 % Of Votes Cast 65.11 34.47 0.43 100.00
Polling Division B04 - Post Royal Pre-School Number of Registered Voters NAME OF CANDIDATES Emmalin Pierre Patrick Simmons Rejected Ballots Total Ballots Cast Spoilt Ballots	PARTY N.N.P. N.D.C.	249 Addendum Included VOTES 131 59 0 190	0 % Of Votes Cast 68.95 31.05 0.00 100.00
Polling Division B05 - Marquis Pre-School Number of Registered Voters NAME OF CANDIDATES Emmalin Pierre Patrick Simmons Rejected Ballots Total Ballots Cast Spoilt Ballots	PARTY N.N.P. N.D.C.	374 Addendum Included VOTES 216 80 2 298	0 % Of Votes Cast 72.48 26.85 0.67 100.00

Polling Division B06 (a) - St. Giles Anglican School Number of Registered Voters NAME OF CANDIDATES Emmalin Pierre Patrick Simmons Rejected Ballots Total Ballots Cast Spoilt Ballots	N.N.P. N.D.C.	276 Addendum Included VOTES 139 74 1 214	0 % Of Votes Cast 64.95 34.58 0.47 100.00
Polling Division B06 (b) - St. Giles Anglican School Number of Registered Voters NAME OF CANDIDATES Emmalin Pierre Patrick Simmons Rejected Ballots Total Ballots Cast Spoilt Ballots	N.N.P. N.D.C.	287 Addendum Included VOTES 138 74 6 218	0 % Of Votes Cast 63.30 33.94 2.75 100.00
Polling Division B07 (a) - Grenada Baptist Church Number of Registered Voters NAME OF CANDIDATES Emmalin Pierre Patrick Simmons Rejected Ballots Total Ballots Cast Spoilt Ballots	N.N.P. N.D.C.	212 Addendum Included VOTES 97 51 2 150	0 % Of Votes Cast 64.67 34.00 1.33 100.00
Polling Division BO7 (b) - Grenada Baptist Church Number of Registered Voters NAME OF CANDIDATES Emmalin Pierre Patrick Simmons Rejected Ballots Total Ballots Cast Spoilt Ballots	N.N.P. N.D.C.	218 Addendum Included VOTES 127 33 0 160	0 % Of Votes Cast 79.38 20.63 0.00 100.00

Polling Division B08 - Crochu R.C. School Number of Registered Voters NAME OF CANDIDATES Emmalin Pierre Patrick Simmons Rejected Ballots Total Ballots Cast Spoilt Ballots	N.N.P. N.D.C.	216 Adde	ndum Included VOTES 135 43 0 178	0 % Of Votes Cast 75.84 24.16 0.00 100.00
Polling Division B09 (a) - Crochu Skills Training (Number of Registered Voters NAME OF CANDIDATES Emmalin Pierre Patrick Simmons Rejected Ballots Total Ballots Cast Spoilt Ballots	Centre N.N.P. N.D.C.	216 Adde	ndum Included VOTES 104 52 0 156	0 % Of Votes Cast 66.67 33.33 0.00 100.00
Polling Division B09 (b) - Crochu Skills Training Number of Registered Voters NAME OF CANDIDATES Emmalin Pierre Patrick Simmons Rejected Ballots Total Ballots Cast Spoilt Ballots	Centre N.N.P. N.D.C.	217 Adde	ndum Included VOTES 115 58 0 173	0 % Of Votes Cast 66.47 33.53 0.00 100.00
Polling Division				

B10 - Hansel Japal's (Down Stairs)	, Mamma Cannes
Niversian of Danistoned Mateur	

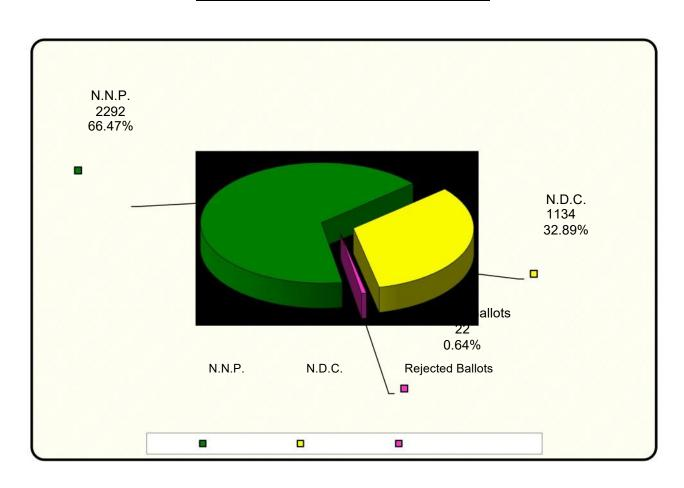
Number of Registered Voters	2	253 Addendum Included	0
NAME OF CANDIDATES	PARTY	VOTES	% Of Votes Cast
Emmalin Pierre	N.N.P.	150	69.77
Patrick Simmons	N.D.C.	64	29.77
Rejected Ballots		1	0.47
Total Ballots Cast		215	100.00
Spailt Pallata		0	

Spoilt Ballots 0

Constituency of Saint Andrew South East [B]

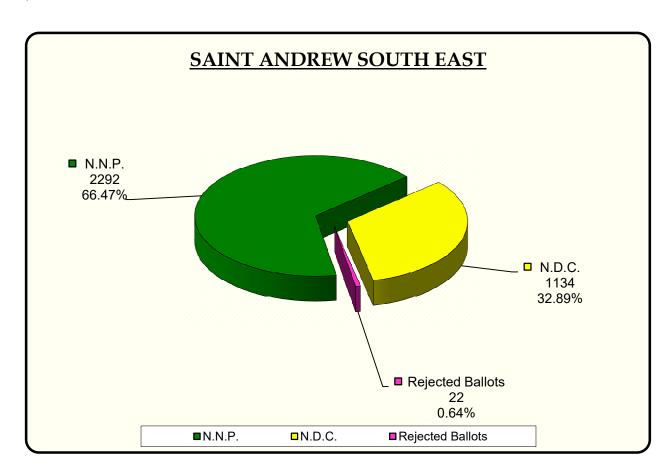
Polling Divisions B01 - B10		Police Included	56
Number of Registered Voters	4	534 Addendum Included	0
NAME OF CANDIDATES	PARTY	VOTES	% Of Votes Cast
Emmalin Pierre	N.N.P.	2292	66.47
Patrick Simmons	N.D.C.	1134	32.89
	Rejected Ballots	22	0.64
Total Ballots Cast		3448	100.00
Spoilt Ballots		9	

SAINT ANDREW SOUTH EAST



Constituency of Saint Andrew South East [B]

Polling Divisions B01 - B10		Police Included	56
Number of Registered Voters		4534 Addendum Included	0
NAME OF CANDIDATES	PARTY	VOTES	% Of Votes Cast
Emmalin Pierre	N.N.P.	2292	66.47
Patrick Simmons	N.D.C.	1134	32.89
	Rejected Ballots	22	0.64
Total Ballots Cast		3448	100.00
Spoilt Ballots		9	



GRENADA GENERAL ELECTIONS 2018

Constituency of Saint Andrew South West [C]

Spoilt Ballots 0

		0
PARTY	VOTES	% Of Votes Cast
N.N.P.	93	60.39
Independent	2	1.30
N.D.C.	58	37.66
	1	0.65
	154	100.00
0		
PARTY	VOTES	0 % Of Votes Cast
		64.58
-		0.00
N.D.C.		35.42
		0.00
	48	100.00
0		
208	adum Ingludad	0
		% Of Votes Cast
		48.05
		0.00
-	_	51.30
N.D.C.	_	0.65
	= -	100.00
ו היים היים היים היים היים היים היים היי	PARTY N.N.P. ndependent N.D.C. 70 Adder PARTY N.N.P. ndependent N.D.C.	N.N.P. 93 ndependent 2 N.D.C. 58 1 1 154 0 70 Addendum Included PARTY VOTES N.N.P. 31 ndependent 0 N.D.C. 17 0 48 0

1

Polling Division

CO4 Walker Church of God			
Number of Registered Voters	160 Add	dendum Included	0
NAME OF CANDIDATES	PARTY	VOTES	% Of Votes Cast
Yolande Bain-Horsford	N.N.P.	77	61.60
John Richard Arnold Fletcher	Independent	1	0.80
Sylvester Quarless	N.D.C.	46	36.80
Rejected Ballots		1	0.80
Total Ballots Cast		125	100.00
Spoilt Ballots 0	0		

Polling Division

C05	Mr.	Cuthbert	Alexis'	Shop,	Richmond
-----	-----	----------	---------	-------	----------

Number of Registered Voters 238 Add		lendum Included	0
NAME OF CANDIDATES	PARTY	VOTES	% Of Votes Cast
Yolande Bain-Horsford	N.N.P.	117	62.90
John Richard Arnold Fletcher	Independent	0	0.00
Sylvester Quarless	N.D.C.	69	37.10
Rejected Ballots		0	0.00
Total Ballots Cast		186	100.00
Spoilt Ballots 0	0		

Polling Division

229 Addendum Included		0
PARTY	VOTES	% Of Votes Cast
N.N.P.	110	65.09
Independent	2	1.18
N.D.C.	56	33.14
	1	0.59
	169	100.00
0		
	PARTY N.N.P. Independent N.D.C.	PARTY VOTES N.N.P. 110 Independent 2 N.D.C. 56 1 169

Polling Division

CO7 (a) Grenville Pre-Primary School, Cook Hill Road (upPolice Included			76
Number of Registered Voters	404 Ad	dendum Included	0
NAME OF CANDIDATES	PARTY	VOTES	% Of Votes Cast
Yolande Bain-Horsford	N.N.P.	194	61.59
John Richard Arnold Fletcher	Independent	4	1.27
Sylvester Quarless	N.D.C.	114	36.19
Rejected Ballots		3	0.95
Total Ballots Cast		315	100.00
Spoilt Ballots 0	0		

Polling Division			
Polling Division CO7 (b) Grenville Pre-Primary School, (Cook Hill Dood (uper	taire)	
CO7 (b) Grenville Pre-Primary School, (Number of Registered Voters		ddendum Included	0
NAME OF CANDIDATES	PARTY	VOTES	% Of Votes Cast
Yolande Bain-Horsford	N.N.P.	159	67.09
John Richard Arnold Fletcher	Independent	0	
Sylvester Quarless	N.D.C.	77	
Rejected Ballots	N.D.C.	1	0.42
Total Ballots Cast		237	100.00
Spoilt Ballots 0	1	237	100.00
Spoin Ballots 0	ľ		
Polling Division			
CO8 (a) Harford Village Community Ce	ntre (upstairs)		
Number of Registered Voters		ddendum Included	0
NAME OF CANDIDATES	PARTY	VOTES	% Of Votes Cast
Yolande Bain-Horsford	N.N.P.	86	
John Richard Arnold Fletcher	Independent	3	1.71
Sylvester Quarless	N.D.C.	86	49.14
Rejected Ballots		0	0.00
Total Ballots Cast		175	100.00
Spoilt Ballots 0	0		
·			
Polling Division			
CO8 (b) Harford Village Community Ce	ntre (upstairs)		
Number of Registered Voters	223 Ad	dendum Included	0
NAME OF CANDIDATES	PARTY	VOTES	% Of Votes Cast
Yolande Bain-Horsford	N.N.P.	80	50.96
John Richard Arnold Fletcher	Independent	4	2.55
Sylvester Quarless	N.D.C.	72	45.86
Rejected Ballots		1	0.64
Total Ballots Cast		157	100.00
Spoilt Ballots 0	2		
Polling Division			

Polling Division			
CO9 (a) Grand Bras Health Centre			
Number of Registered Voters	239 Add	dendum Included	0
NAME OF CANDIDATES	PARTY	VOTES	% Of Votes Cast
Yolande Bain-Horsford	N.N.P.	92	50.00
John Richard Arnold Fletcher	Independent	5	2.72
Sylvester Quarless	N.D.C.	87	47.28
Rejected Ballots		0	0.00
Total Ballots Cast		184	100.00
Spoilt Ballots 0	0		

Polling Division C09 (b) Grand Bras Health Centre Number of Registered Voters NAME OF CANDIDATES Yolande Bain-Horsford John Richard Arnold Fletcher Sylvester Quarless Rejected Ballots Total Ballots Cast Spoilt Ballots 0	248 Add PARTY N.N.P. Independent N.D.C.	lendum Included VOTES 58 0 109 0	0 % Of Votes Cast 34.73 0.00 65.27 0.00 100.00
Polling Division C10 (a) Forde Pre-Primary School Number of Registered Voters NAME OF CANDIDATES Yolande Bain-Horsford John Richard Arnold Fletcher Sylvester Quarless Rejected Ballots Total Ballots Cast Spoilt Ballots 0	233 Add PARTY N.N.P. Independent N.D.C.	lendum Included VOTES 89 3 89 0 181	0 % Of Votes Cast 49.17 1.66 49.17 0.00 100.00
Polling Division C10 (b) Forde Pre-Primary School Number of Registered Voters NAME OF CANDIDATES Yolande Bain-Horsford John Richard Arnold Fletcher Sylvester Quarless Rejected Ballots Total Ballots Cast Spoilt Ballots 0	227 Add PARTY N.N.P. Independent N.D.C.	lendum Included VOTES 64 3 89 2 158	0 % Of Votes Cast 40.51 1.90 56.33 1.27 100.00
Polling Division C11 (a) Grenville Secondary School Number of Registered Voters NAME OF CANDIDATES Yolande Bain-Horsford John Richard Arnold Fletcher Sylvester Quarless Rejected Ballots Total Ballots Cast	PARTY N.N.P. Independent N.D.C.	lendum Included VOTES 98 0 71 0 169	0 % Of Votes Cast 57.99 0.00 42.01 0.00 100.00

0

Spoilt Ballots 0

Polling Division C11 (b) Grenville Secondary School Number of Registered Voters NAME OF CANDIDATES Yolande Bain-Horsford John Richard Arnold Fletcher Sylvester Quarless Rejected Ballots Total Ballots Cast Spoilt Ballots 0	PARTY N.N.P. Independent N.D.C.	endum Included VOTES 81 74 1 157	0 % Of Votes Cast 51.59 0.64 47.13 0.64 100.00
Polling Division C12 Holy Innocents Anglican School Number of Registered Voters NAME OF CANDIDATES Yolande Bain-Horsford John Richard Arnold Fletcher Sylvester Quarless Rejected Ballots Total Ballots Cast Spoilt Ballots 0	316 Add PARTY N.N.P. Independent N.D.C.	endum Included VOTES 119 3 96 0 218	0 % Of Votes Cast 54.59 1.38 44.04 0.00 100.00
Polling Division C13 St. James Community Centre Number of Registered Voters NAME OF CANDIDATES Yolande Bain-Horsford John Richard Arnold Fletcher Sylvester Quarless Rejected Ballots Total Ballots Cast Spoilt Ballots 0	372 Add PARTY N.N.P. Independent N.D.C.	lendum Included VOTES 148 3 126 1 278	0 % Of Votes Cast 53.24 1.08 45.32 0.36 100.00
Polling Division C14 (a) Birchgrove Community Centre Number of Registered Voters NAME OF CANDIDATES Yolande Bain-Horsford John Richard Arnold Fletcher Sylvester Quarless Rejected Ballots Total Ballots Cast	PARTY N.N.P. Independent N.D.C.	lendum Included VOTES 110 0 53 1	0 % Of Votes Cast 67.07 0.00 32.32 0.61 100.00

Spoilt Ballots 0

2

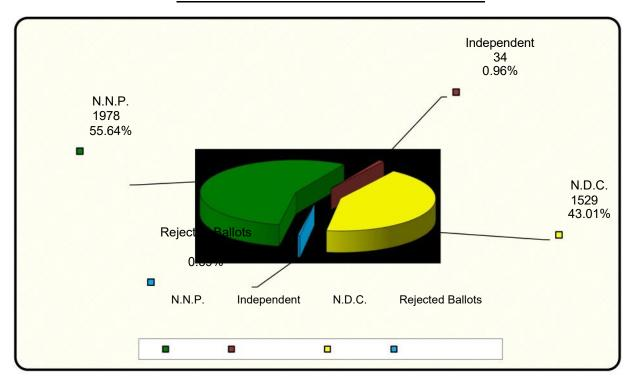
Polling Division C14 (b) Birchgrove Community Centre

Number of Registered Voters 211 Adde		dendum Included	0
NAME OF CANDIDATES	PARTY	VOTES	% Of Votes Cast
Yolande Bain-Horsford	N.N.P.	98	61.64
John Richard Arnold Fletcher	Independent	0	0.00
Sylvester Quarless	N.D.C.	61	38.36
Rejected Ballots		0	0.00
Total Ballots Cast		159	100.00
Spoilt Ballots 0	3		

Constituency of Saint Andrew South West [C]

Polling Divisions CO1 - C14	Pol	76	
Number of Registered Voters	4818 Add	lendum Included	0
NAME OF CANDIDATES	PARTY	VOTES	% Of Votes Cast
Yolande Bain-Horsford	N.N.P.	1978	55.64
John Richard Arnold Fletcher	Independent	34	0.96
Sylvester Quarless	N.D.C.	1529	43.01
_	Rejected Ballots	14	0.39
Total Ballots Cast		3555	100.00
Spoilt Ballots 0	11		

SAINT ANDREW SOUTH WEST



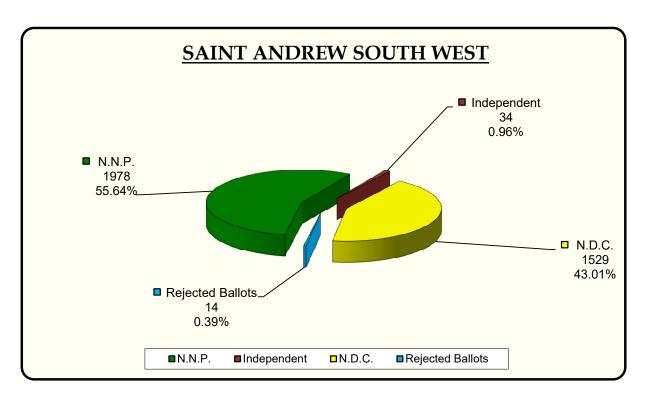
Polling Division

C14 (b) Birchgrove Community Centre

Number of Registered Voters	211 Addendum Included		0
NAME OF CANDIDATES	PARTY	VOTES	% Of Votes Cast
Yolande Bain-Horsford	N.N.P.	98	61.64
John Richard Arnold Fletcher	Independent	0	0.00
Sylvester Quarless	N.D.C.	61	38.36
Rejected Ballots		0	0.00
Total Ballots Cast		159	100.00
Spoilt Ballots 0	3		

Constituency of Saint Andrew South West [C]

Polling Divisions CO1 - C14 Number of Registered Voters	Police Included 4818 Addendum Included		76 0
NAME OF CANDIDATES	PARTY	VOTES	% Of Votes Cast
Yolande Bain-Horsford	N.N.P.	1978	55.64
John Richard Arnold Fletcher	Independent	34	0.96
Sylvester Quarless	N.D.C.	1529	43.01
	Rejected Ballots	14	0.39
Total Ballots Cast		3555	100.00
Spoilt Ballots 0	11		



GRENADA GENERAL ELECTIONS 2018

Constituency of Saint Andrew North East [D]

Polling Division D01 (a) The Orchid Lodge Number of Registered Voters NAME OF CANDIDATES Terry Glenroy Hillaire Kate Skeeter Lewis Rejected Ballots Total Ballots Cast Spoilt Ballots	PARTY N.D.C. N.N.P.	320 Addendum Included VOTES 100 156 2 258	0 % Of Votes Cast 38.76 60.47 0.78 100.00
Polling Division D01 (b) Paradise Pre-Primary Sch Number of Registered Voters NAME OF CANDIDATES Terry Glenroy Hillaire Kate Skeeter Lewis Rejected Ballots Total Ballots Cast Spoilt Ballots	nool PARTY N.D.C. N.N.P.	345 Addendum Included VOTES 85 192 1 278	0 % Of Votes Cast 30.58 69.06 0.36 100.00
Polling Division D01 [c] Paradise Pre-Primary Sch Number of Registered Voters NAME OF CANDIDATES Terry Glenroy Hillaire Kate Skeeter Lewis Rejected Ballots Total Ballots Cast Spoilt Ballots	hool PARTY N.D.C. N.N.P.	331 Addendum Included VOTES 73 187 1 261	0 % Of Votes Cast 27.97 71.65 0.38 100.00

Polling Division D02 (a) Belair Government School Number of Registered Voters NAME OF CANDIDATES Terry Glenroy Hillaire Kate Skeeter Lewis Rejected Ballots Total Ballots Cast Spoilt Ballots	PARTY N.D.C. N.N.P.	322 Addendum Included VOTES 113 137 0 250	0 % Of Votes Cast 45.20 54.80 0.00 100.00
Polling Division D02 (b) Belair Government School Number of Registered Voters NAME OF CANDIDATES Terry Glenroy Hillaire Kate Skeeter Lewis Rejected Ballots Total Ballots Cast Spoilt Ballots	PARTY N.D.C. N.N.P.	327 Addendum Included VOTES 117 130 0 247	0 % Of Votes Cast 47.37 52.63 0.00 100.00
Polling Division D02 (c) Belair Government So Number of Registered Voters NAME OF CANDIDATES Terry Glenroy Hillaire Kate Skeeter Lewis Rejected Ballots Total Ballots Cast Spoilt Ballots	chool PARTY N.D.C. N.N.P.	314 Addendum Included VOTES 129 122 3 254	0 % Of Votes Cast 50.79 48.03 1.18 100.00
Polling Division D03 (a) Pearls Community Centre Number of Registered Voters NAME OF CANDIDATES Terry Glenroy Hillaire Kate Skeeter Lewis Rejected Ballots Total Ballots Cast	PARTY N.D.C. N.N.P.	345 Addendum Included VOTES 116 161 1 278	0 % Of Votes Cast 41.73 57.91 0.36 100.00

1

Spoilt Ballots

Polling Division D03 (b) Pearls Community Cen Number of Registered Voters NAME OF CANDIDATES Terry Glenroy Hillaire Kate Skeeter Lewis Rejected Ballots Total Ballots Cast Spoilt Ballots	tre PARTY N.D.C. N.N.P.	Police Included 424 Addendum Included VOTES 110 249 3 362	87 0 % Of Votes Cast 30.39 68.78 0.83 100.00
Polling Division D04 (a) Tivoli R.C. School Number of Registered Voters NAME OF CANDIDATES Terry Glenroy Hillaire Kate Skeeter Lewis Rejected Ballots Total Ballots Cast Spoilt Ballots	PARTY N.D.C. N.N.P.	368 Addendum Included VOTES 139 156 1 296	0 % Of Votes Cast 46.96 52.70 0.34 100.00
Polling Division D04 (b) Tivoli R.C. School Number of Registered Voters NAME OF CANDIDATES Terry Glenroy Hillaire Kate Skeeter Lewis Rejected Ballots Total Ballots Cast Spoilt Ballots	PARTY N.D.C. N.N.P.	361 Addendum Included VOTES 146 132 1 279	0 % Of Votes Cast 52.33 47.31 0.36 100.00
Polling Division D04 (c) Tivoli R.C. School Number of Registered Voters NAME OF CANDIDATES Terry Glenroy Hillaire Kate Skeeter Lewis Rejected Ballots Total Ballots Cast	PARTY N.D.C. N.N.P.	357 Addendum Included VOTES 162 115 0 277	0 % Of Votes Cast 58.48 41.52 0.00 100.00

Spoilt Ballots

Polling Division D05 (a) La Poterie Community Ce Number of Registered Voters NAME OF CANDIDATES Terry Glenroy Hillaire Kate Skeeter Lewis Rejected Ballots Total Ballots Cast Spoilt Ballots	entre PARTY N.D.C. N.N.P.	264 Addendum Included VOTES 58 163 1 222	0 % Of Votes Cast 26.13 73.42 0.45 100.00
Polling Division D05 (b) La Poterie Community Ce Number of Registered Voters NAME OF CANDIDATES Terry Glenroy Hillaire Kate Skeeter Lewis Rejected Ballots Total Ballots Cast Spoilt Ballots	entre PARTY N.D.C. N.N.P.	263 Addendum Included VOTES 57 153 0 210	0 % Of Votes Cast 27.14 72.86 0.00 100.00
Polling Division D06 Upper St. John Community Number of Registered Voters NAME OF CANDIDATES Terry Glenroy Hillaire Kate Skeeter Lewis Rejected Ballots Total Ballots Cast Spoilt Ballots	Centre PARTY N.D.C. N.N.P.	357 Addendum Included VOTES 147 155 1 303	0 % Of Votes Cast 48.51 51.16 0.33 100.00
Polling Division D07 Paraclete Medical Station Number of Registered Voters NAME OF CANDIDATES Terry Glenroy Hillaire Kate Skeeter Lewis	PARTY N.D.C. N.N.P.	248 Addendum Included VOTES 123 93	0 % Of Votes Cast 56.94 43.06

Rejected Ballots

Spoilt Ballots

Total Ballots Cast

0.00

100.00

0

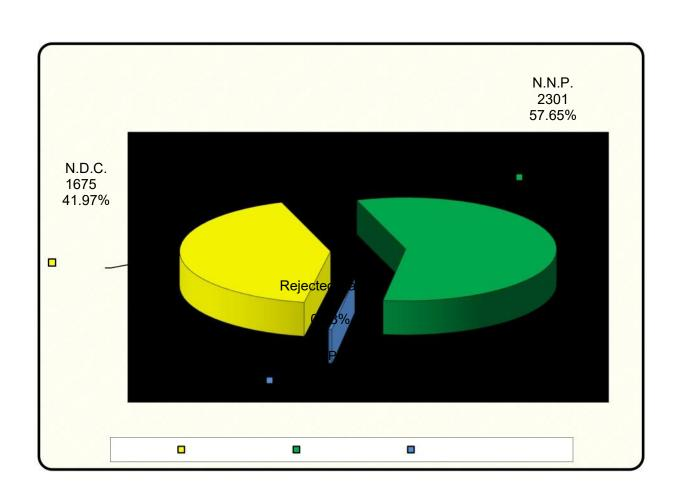
216

0

Constituency of Saint Andrew North East [D]

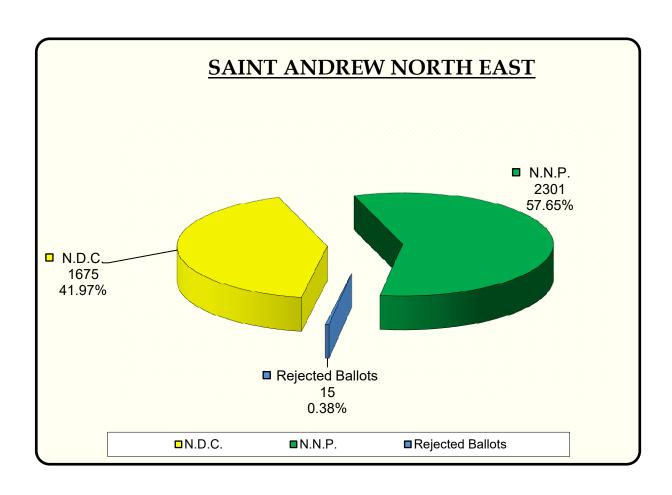
Polling Divisions D01 - D07		Police Included	87
Number of Registered Voters	4946 Addendum Included		0
NAME OF CANDIDATES	PARTY	VOTES	% Of Votes Cast
Terry Glenroy Hillaire	N.D.C.	1675	41.97
Kate Skeeter Lewis	N.N.P.	2301	57.65
	Rejected Ballots	15	0.38
Total Ballots Cast	-	3991	100.00
Spoilt Ballots	11		

SAINT ANDREW NORTH EAST



Constituency of Saint Andrew North East [D]

Polling Divisions D01 - D07		Police Included	87
Number of Registered Voters	4946	Addendum Included	0
NAME OF CANDIDATES	PARTY	VOTES	% Of Votes Cast
Terry Glenroy Hillaire	N.D.C.	1675	41.97
Kate Skeeter Lewis	N.N.P.	2301	57.65
	Rejected Ballots	15	0.38
Total Ballots Cast	-	3991	100.00
Spoilt Ballots	11		



GRENADA GENERAL ELECTIONS 2018

Constituency of Saint Andrew North West [E]

Polling Division E01 Paraclete Government School Number of Registered Voters NAME OF CANDIDATES Phillip Reginald Alexander Delma Thomas Rejected Ballots Total Ballots Cast Spoilt Ballots	PARTY N.D.C. N.N.P.	218 Addendum Included VOTES 47 126 0 173	0 % Of Votes Cast 27.17 72.83 0.00 100.00
Polling Division E02 (a) La Fillette R.C. School Number of Registered Voters NAME OF CANDIDATES Phillip Reginald Alexander Delma Thomas Rejected Ballots Total Ballots Cast Spoilt Ballots	PARTY N.D.C. N.N.P.	317 Addendum Included VOTES 98 160 1 259	0 % Of Votes Cast 37.84 61.78 0.39 100.00
Polling Division E02 (b) La Fillette R.C. School Number of Registered Voters NAME OF CANDIDATES Phillip Reginald Alexander Delma Thomas Rejected Ballots Total Ballots Cast Spoilt Ballots	PARTY N.D.C. N.N.P.	317 Addendum Included VOTES 100 160 0 260	0 % Of Votes Cast 38.46 61.54 0.00 100.00

Polling Division E02 (c) La Fillette R.C. School Number of Registered Voters NAME OF CANDIDATES Phillip Reginald Alexander Delma Thomas Rejected Ballots Total Ballots Cast Spoilt Ballots	PARTY N.D.C. N.N.P.	322 Addendum Included VOTES 118 144 1 263	0 % Of Votes Cast 44.87 54.75 0.38 100.00
Polling Division E02 (d) La Fillette R.C. School Number of Registered Voters NAME OF CANDIDATES Phillip Reginald Alexander Delma Thomas Rejected Ballots Total Ballots Cast Spoilt Ballots	PARTY N.D.C. N.N.P.	318 Addendum Included VOTES 98 163 1 262	0 % Of Votes Cast 37.40 62.21 0.38 100.00
Polling Division E03 (a) Byelands R. C. School Number of Registered Voters NAME OF CANDIDATES Phillip Reginald Alexander Delma Thomas Rejected Ballots Total Ballots Cast Spoilt Ballots	PARTY N.D.C. N.N.P.	253 Addendum Included VOTES 93 109 0 202	0 % Of Votes Cast 46.04 53.96 0.00 100.00
Polling Division E03 (b) Byelands R. C. School Number of Registered Voters NAME OF CANDIDATES Phillip Reginald Alexander Delma Thomas Rejected Ballots Total Ballots Cast Spoilt Ballots	PARTY N.D.C. N.N.P.	256 Addendum Included VOTES 90 113 0 203	0 % Of Votes Cast 44.33 55.67 0.00 100.00

Polling Division E04 (a) Paradise Medical Static Number of Registered Voters NAME OF CANDIDATES Phillip Reginald Alexander Delma Thomas Rejected Ballots Total Ballots Cast Spoilt Ballots	on PARTY N.D.C. N.N.P.	329 Addendum Included VOTES 113 140 0 253	0 % Of Votes Cast 44.66 55.34 0.00 100.00
Polling Division E04 (b) Paradise Medical Static Number of Registered Voters NAME OF CANDIDATES Phillip Reginald Alexander Delma Thomas Rejected Ballots Total Ballots Cast Spoilt Ballots	PARTY N.D.C. N.N.P.	328 Addendum Included VOTES 129 124 1 254	0 % Of Votes Cast 50.79 48.82 0.39 100.00
Polling Division E05 (a) - Mirabeau Agricultural S Number of Registered Voters NAME OF CANDIDATES Phillip Reginald Alexander Delma Thomas Rejected Ballots Total Ballots Cast Spoilt Ballots	Station PARTY N.D.C. N.N.P.	312 Addendum Included VOTES 88 147 1 236	0 % Of Votes Cast 37.29 62.29 0.42 100.00
Polling Division E05 (b) - Mirabeau Agricultural S Number of Registered Voters NAME OF CANDIDATES Phillip Reginald Alexander Delma Thomas Rejected Ballots Total Ballots Cast Spoilt Ballots	Station PARTY N.D.C. N.N.P.	309 Addendum Included VOTES 109 131 0 240	0 % Of Votes Cast 45.42 54.58 0.00 100.00

		ь.	•	
וחט	IIDA	1) 1 1	/IC	IOD
ГОІ	ling	$\boldsymbol{\nu}$	/13	1011

E05 (c) - Mirabeau Agricultural S	tation	Police Included	69
Number of Registered Voters		380 Addendum Included	0
NAME OF CANDIDATES	PARTY	VOTES	% Of Votes Cast
Phillip Reginald Alexander	N.D.C.	120	40.40
Delma Thomas	N.N.P.	176	59.26
Rejected Ballots		1	0.34
Total Ballots Cast		297	100.00
Spoilt Ballots		1	

Polling DivisionE06 Sio's Bar, Birchgrove

EU6 SIOS Bar, Bir chigrove			
Number of Registered Voters		391 Addendum Included	0
NAME OF CANDIDATES	PARTY	VOTES	% Of Votes Cast
Phillip Reginald Alexander	N.D.C.	148	46.98
Delma Thomas	N.N.P.	167	53.02
Rejected Ballots		0	0.00
Total Ballots Cast		315	100.00
Spoilt Ballots		1	

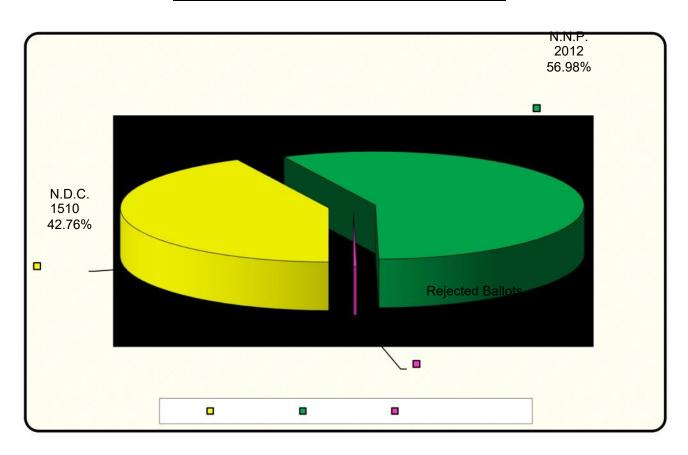
Polling Division

E07 Paul"s Bakery, Birchgrove	Bamboo Bar, Bird	chgrove	
Number of Registered Voters		387 Addendum Included	0
NAME OF CANDIDATES	PARTY	VOTES	% Of Votes Cast
Phillip Reginald Alexander	N.D.C.	159	50.64
Delma Thomas	N.N.P.	152	48.41
Rejected Ballots		3	0.96
Total Ballots Cast		314	100.00
Spoilt Ballots		0	

Constituency of Saint Andrew North West [E]

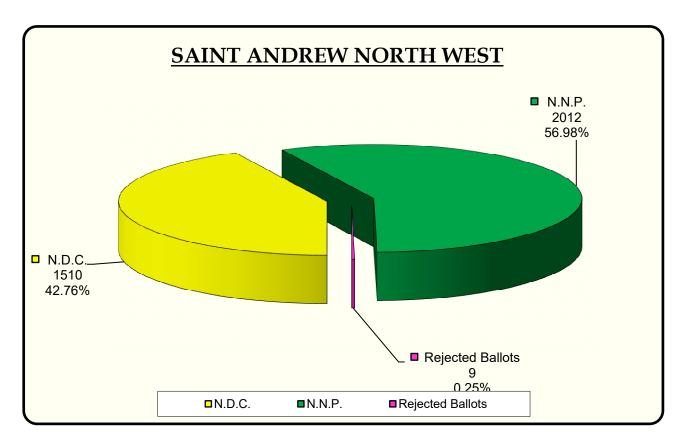
Polling Divisions E01 - E07		Police Included	69
Number of Registered Voters		4437 Addendum Included	0
NAME OF CANDIDATES	PARTY	VOTES	% Of Votes Cast
Phillip Reginald Alexander	N.D.C.	1510	42.76
Delma Thomas	N.N.P.	2012	56.98
	Rejected Ballots	9	0.25
Total Ballots Cast		3531	100.00
Spoilt Ballots		11	

SAINT ANDREW NORTH WEST



Constituency of Saint Andrew North West [E]

Polling Divisions E01 - E07		Police Included	69
Number of Registered Voters		4437 Addendum Included	0
NAME OF CANDIDATES	PARTY	VOTES	% Of Votes Cast
Phillip Reginald Alexander	N.D.C.	1510	42.76
Delma Thomas	N.N.P.	2012	56.98
	Rejected Ballots	9	0.25
Total Ballots Cast		3531	100.00
Spoilt Ballots		11	



GRENADA GENERAL ELECTIONS 2018

Constituency of Saint David [F]

Total Ballots Cast

Spoilt Ballots

Polling Division F01 Perdmontemps Health Centre Number of Registered Voters NAME OF CANDIDATES Junior Francis Oliver Thomas Joseph Adrian Augustine Thomas Joslyn Raphael Whiteman Rejected Ballots Total Ballots Cast Spoilt Ballots	PARTY G.R.P. N.N.P. N.D.C. Independen		dum Included VOTES 0 156 114 2 3 275	41.45 0.73 1.09
Polling Division F02 (a) St. Dominic's R.C. Church 0	Centre			
Number of Registered Voters	Jorna	373 Addend	dum Included	0
NAME OF CANDIDATES	PARTY		VOTES	% Of Votes Cast
Junior Francis	G.R.P.		0	0.00
Oliver Thomas Joseph	N.N.P.		148	
Adrian Augustine Thomas	N.D.C.		127	46.01
Joslyn Raphael Whiteman	Independen	t	1	0.36
Rejected Ballots	•		0	0.00
Total Ballots Cast			276	100.00
Spoilt Ballots		0		
Polling Division F02 (b) St. Dominic's R.C. Church (Centre			
Number of Registered Voters		382 Addend	dum Included	0
NAME OF CANDIDATES	PARTY	,	VOTES	% Of Votes Cast
Junior Francis	G.R.P.		0	0.00
Oliver Thomas Joseph	N.N.P.		168	
Adrian Augustine Thomas	N.D.C.		117	
Joslyn Raphael Whiteman	Independen	t	3	1.04
Rejected Ballots			1	0.35

289

0

100.00

Polling Division F03 (a) St. Dominic's R.C. School Number of Registered Voters NAME OF CANDIDATES Junior Francis Oliver Thomas Joseph Adrian Augustine Thomas Joslyn Raphael Whiteman Rejected Ballots Total Ballots Cast Spoilt Ballots	PARTY G.R.P. N.N.P. N.D.C. Independen	t	0 % Of Votes Cast 0 0.00 98 56.65 75 43.35 0 0.00 0 0.00
Polling Division F03 (b) St. Dominic's R.C. School Number of Registered Voters NAME OF CANDIDATES Junior Francis Oliver Thomas Joseph Adrian Augustine Thomas Joslyn Raphael Whiteman Rejected Ballots Total Ballots Cast Spoilt Ballots	PARTY G.R.P. N.N.P. N.D.C. Independent	t	0 % Of Votes Cast 0 0.00 81 51.59 76 48.41 0 0.00 0 0.00
Polling Division F04 (a) Windsor Forest Pre School Number of Registered Voters NAME OF CANDIDATES Junior Francis Oliver Thomas Joseph Adrian Augustine Thomas Joslyn Raphael Whiteman Rejected Ballots Total Ballots Cast Spoilt Ballots	PARTY G.R.P. N.N.P. N.D.C. Independent	t	9 0 % Of Votes Cast 2 0.91 117 53.18 97 44.09 2 0.91 2 0.91 2 0.91 2 100.00
Polling Division F04 (b) Windsor Forest Pre School Number of Registered Voters NAME OF CANDIDATES Junior Francis Oliver Thomas Joseph Adrian Augustine Thomas Joslyn Raphael Whiteman Rejected Ballots Total Ballots Cast	PARTY G.R.P. N.N.P. N.D.C. Independen	1 t	0 % Of Votes Cast 0 0.00 06 50.24 04 49.29 0 0.00 1 0.47

Polling Division F04 (c) Windsor Forest Pre School Number of Registered Voters NAME OF CANDIDATES Junior Francis Oliver Thomas Joseph Adrian Augustine Thomas Joslyn Raphael Whiteman	PARTY G.R.P. N.N.P. N.D.C. Independen	272 Addendum Included VOTES 1 103 105	0 % Of Votes Cast 0.48 49.05 50.00 0.00
Rejected Ballots Total Ballots Cast Spoilt Ballots	maoponaon	1 210	0.48 100.00
Polling Division F05 (a) St. Theresa's R.C. School, Vi Number of Registered Voters NAME OF CANDIDATES	incennes PARTY	329 Addendum Included VOTES	0 % Of Votes Cast
Junior Francis	G.R.P.	3	1.19
Oliver Thomas Joseph	N.N.P.	129	50.99
Adrian Augustine Thomas	N.D.C.	120	47.43
Joslyn Raphael Whiteman	Independen	t 1	0.40
Rejected Ballots		0	0.00
Total Ballots Cast		253 <i>O</i>	100.00
F05 (b) St. Theresa's R.C. School, V Number of Registered Voters NAME OF CANDIDATES Junior Francis Oliver Thomas Joseph Adrian Augustine Thomas	PARTY G.R.P. N.N.P. N.D.C.	335 Addendum Included VOTES 1 106 151	0 % Of Votes Cast 0.39 40.93 58.30
Joslyn Raphael Whiteman	Independen		0.39
Rejected Ballots		0	0.00
Total Ballots Cast Spoilt Ballots		259 <i>3</i>	100.00
Polling Division F06 (a) Corinth Government School	ıl	22.4	
Number of Registered Voters	DADTV	294 Addendum Included	0 06) (-1 0+
NAME OF CANDIDATES	PARTY	VOTES	% Of Votes Cast
Junior Francis Oliver Thomas Joseph	G.R.P. N.N.P.	0 121	0.00 52.61
Adrian Augustine Thomas	N.D.C.	121	52.61 46.96
Joslyn Raphael Whiteman	Independen		46.96 0.43
Rejected Ballots	maepenaen	0	0.43
Total Ballots Cast		220	100.00

Total Ballots Cast

Spoilt Ballots

39

230

0

100.00

Polling Division F06 (b) Corinth Government Scho Number of Registered Voters NAME OF CANDIDATES Junior Francis Oliver Thomas Joseph Adrian Augustine Thomas Joslyn Raphael Whiteman Rejected Ballots Total Ballots Cast Spoilt Ballots	ol PARTY G.R.P. N.N.P. N.D.C. Independen	315 Addendum Includ VOTES t	0 % Of Votes Cast 0.00 55.36 43.78 0.43 0.43 100.00
Polling Division F06 (c) Corinth Government School Number of Registered Voters NAME OF CANDIDATES Junior Francis Oliver Thomas Joseph Adrian Augustine Thomas Joslyn Raphael Whiteman Rejected Ballots Total Ballots Cast Spoilt Ballots	PARTY G.R.P. N.N.P. N.D.C. Independen	305 Addendum Includ VOTES t	0 % Of Votes Cast 0.00 47.16 51.53 1.31 0.00 100.00
Polling Division F06 (d) Corinth Government School Number of Registered Voters NAME OF CANDIDATES Junior Francis Oliver Thomas Joseph Adrian Augustine Thomas Joslyn Raphael Whiteman Rejected Ballots Total Ballots Cast Spoilt Ballots Polling Division F07 St. David's R.C. School	PARTY G.R.P. N.N.P. N.D.C. Independen	284 Addendum Includ VOTES t	0 % Of Votes Cast 0.00 61.35 38.65 0.00 0.00 100.00

Polling Division			
F07 St. David's R.C. School			
Number of Registered Voters	3	379 Addendum Included	0
NAME OF CANDIDATES	PARTY	VOTES	% Of Votes Cast
Junior Francis	G.R.P.	0	0.00
Oliver Thomas Joseph	N.N.P.	92	32.17
Adrian Augustine Thomas	N.D.C.	188	65.73
Joslyn Raphael Whiteman	Independent	1	0.35
Rejected Ballots		5	1.75
Total Ballots Cast		286	100.00
Spoilt Ballots		1	

	ision

F08 (a) Magistrate's Court, St.	David's	Police Included	109
Number of Registered Voters	4	160 Addendum Included	0
NAME OF CANDIDATES	PARTY	VOTES	% Of Votes Cast
Junior Francis	G.R.P.	0	0.00
Oliver Thomas Joseph	N.N.P.	172	50.44
Adrian Augustine Thomas	N.D.C.	166	48.68
Joslyn Raphael Whiteman	Independent	1	0.29
Rejected Ballots		2	0.59
Total Ballots Cast		341	100.00
Spoilt Ballots		0	

Polling Division F08 (b) - Magistrate's Court, St. David's

340	Addendum Included	0
PARTY	VOTES	% Of Votes Cast
G.R.P.	1	0.44
N.N.P.	111	48.47
N.D.C.	116	50.66
Independent	1	0.44
	0	0.00
	229	100.00
7	1	
	PARTY G.R.P. N.N.P. N.D.C.	340 Addendum Included PARTY VOTES G.R.P. 1 N.N.P. 111 N.D.C. 116 Independent 1

Polling Division

F09 (a)	Berean	Pre-School,	Marlmount
---------	--------	-------------	-----------

Number of Registered Voters	24	8 Addendum Included	0
NAME OF CANDIDATES	PARTY	VOTES	% Of Votes Cast
Junior Francis	G.R.P.	0	0.00
Oliver Thomas Joseph	N.N.P.	114	61.29
Adrian Augustine Thomas	N.D.C.	72	38.71
Joslyn Raphael Whiteman	Independent	0	0.00
Rejected Ballots		0	0.00
Total Ballots Cast		186	100.00
Spoilt Ballots	(0	

Polling Division

F09 (b) Berean Pre-School, Marlmount				
Number of Registered Voters		244 Addendum Included	0	
NAME OF CANDIDATES	PARTY	VOTES	% Of Votes Cast	
Junior Francis	G.R.P.	0	0.00	
Oliver Thomas Joseph	N.N.P.	110	66.27	
Adrian Augustine Thomas	N.D.C.	54	32.53	
Joslyn Raphael Whiteman	Independent	1	0.60	
Rejected Ballots		1	0.60	
Total Ballots Cast		166	100.00	

Polling Division F10 (a) Pomme Rose R. C. School Number of Registered Voters NAME OF CANDIDATES Junior Francis Oliver Thomas Joseph Adrian Augustine Thomas Joslyn Raphael Whiteman Rejected Ballots Total Ballots Cast Spoilt Ballots	PARTY G.R.P. N.N.P. N.D.C. Independen	337 Addendum Included VOTES 0 144 102 t 0 246	0 % Of Votes Cast 0.00 58.54 41.46 0.00 0.00 100.00
Polling Division F10 (b) Pomme Rose R. C. School Number of Registered Voters NAME OF CANDIDATES Junior Francis Oliver Thomas Joseph Adrian Augustine Thomas Joslyn Raphael Whiteman Rejected Ballots Total Ballots Cast Spoilt Ballots	PARTY G.R.P. N.N.P. N.D.C. Independen	349 Addendum Included VOTES 0 176 100 t 2 0 278	0 % Of Votes Cast 0.00 63.31 35.97 0.72 0.00 100.00
Polling Division F11 (a) Melting Pot, La Tante Number of Registered Voters NAME OF CANDIDATES Junior Francis Oliver Thomas Joseph Adrian Augustine Thomas Joslyn Raphael Whiteman Rejected Ballots Total Ballots Cast Spoilt Ballots	PARTY G.R.P. N.N.P. N.D.C. Independen	300 Addendum Included VOTES 0 112 95 t 1 0 208	0 % Of Votes Cast 0.00 53.85 45.67 0.48 0.00 100.00
Polling Division F11 (b) Melting Pot, La Tante Number of Registered Voters NAME OF CANDIDATES Junior Francis Oliver Thomas Joseph Adrian Augustine Thomas Joslyn Raphael Whiteman Rejected Ballots	PARTY G.R.P. N.N.P. N.D.C. Independen	305 Addendum Included VOTES 0 128 79 t 1	0 % Of Votes Cast 0.00 61.24 37.80 0.48 0.48

Total Ballots Cast

Spoilt Ballots

209

0

100.00

Polling Division			
F12 (a) Westerhall Secondary Scho	ol		
Number of Registered Voters	•	310 Addendum Included	0
NAME OF CANDIDATES	PARTY	VOTES	% Of Votes Cast
Junior Francis	G.R.P.	1	0.45
Oliver Thomas Joseph	N.N.P.	108	48.21
Adrian Augustine Thomas	N.D.C.	113	50.45
Joslyn Raphael Whiteman	Independent		
Rejected Ballots		0	
Total Ballots Cast		224	100.00
Spoilt Ballots		0	
Delline Division			
Polling Division F12 (b) Westerhall Secondary Scho	ol.		
Number of Registered Voters	IOI	308 Addendum Included	0
NAME OF CANDIDATES	PARTY	VOTES	% Of Votes Cast
Junior Francis	G.R.P.	0	0.00
Oliver Thomas Joseph	N.N.P.	97	44.09
Adrian Augustine Thomas	N.D.C.	117	53.18
Joslyn Raphael Whiteman	Independent	t 6	2.73
Rejected Ballots		0	
Total Ballots Cast		220	100.00
Spoilt Ballots		0	
Polling Division			
F12 (c) Westerhall Secondary Scho	ool		
Number of Registered Voters		307 Addendum Included	0
NAME OF CANDIDATES	PARTY	VOTES	% Of Votes Cast
Junior Francis	G.R.P.	0	0.00
Oliver Thomas Joseph	N.N.P.	115	53.99
Adrian Augustine Thomas	N.D.C.	98	46.01
Joslyn Raphael Whiteman	Independent		0.00
Rejected Ballots		0	
Total Ballots Cast Spoilt Ballots		213	100.00
эрот ранов		۷	
Polling Division			
F12 (d) Westerhall Secondary Scho	ool		
Number of Degistered Voters		040 4 1 1 1 1 1 1	^

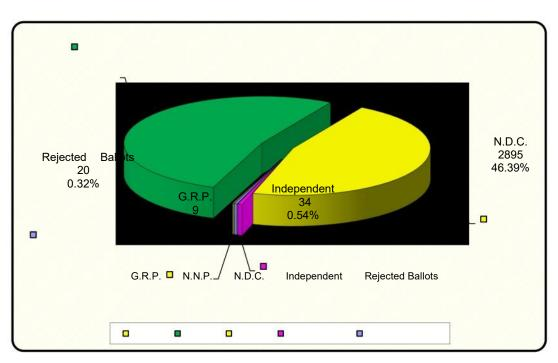
1 Offing Division			
F12 (d) Westerhall Secondary Sch	nool		
Number of Registered Voters	;	310 Addendum Included	0
NAME OF CANDIDATES	PARTY	VOTES	% Of Votes Cast
Junior Francis	G.R.P.	0	0.00
Oliver Thomas Joseph	N.N.P.	106	50.00
Adrian Augustine Thomas	N.D.C.	101	47.64
Joslyn Raphael Whiteman	Independent	3	1.42
Rejected Ballots		2	0.94
Total Ballots Cast		212	100.00
Spoilt Ballots		2	

Constituency of Saint David [F]

Polling Divisions F01 - F12		Police Included	109
Number of Registered Voters	84	42 Addendum Included	0
NAME OF CANDIDATES	PARTY	VOTES	% Of Votes Cast
Junior Francis	G.R.P.	9	0.14
Oliver Thomas Joseph	N.N.P.	3282	52.60
Adrian Augustine Thomas	N.D.C.	2895	46.39
Joslyn Raphael Whiteman	Independent	34	0.54
	Rejected Ballots	20	0.32
Total Ballots Cast		6240	100.00
Spoilt Ballots		15	

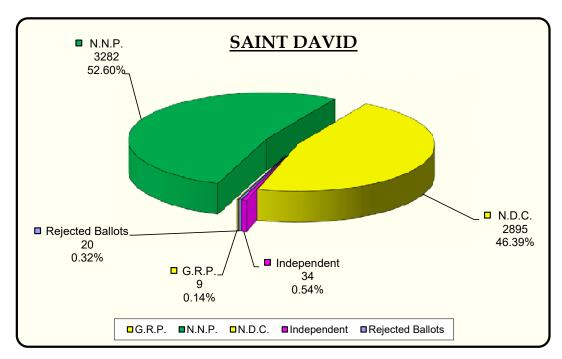
N.N.P. 3282 52.60%

SAINT DAVID




Constituency of Saint David [F]

Polling Divisions F01 - F12		Police Included	109
Number of Registered Voters	84	42 Addendum Included	0
NAME OF CANDIDATES	PARTY	VOTES	% Of Votes Cast
Junior Francis	G.R.P.	9	0.14
Oliver Thomas Joseph	N.N.P.	3282	52.60
Adrian Augustine Thomas	N.D.C.	2895	46.39
Joslyn Raphael Whiteman	Independent	34	0.54
	Rejected Ballots	20	0.32
Total Ballots Cast		6240	100.00
Spoilt Ballots		15	



Constituency of Saint David [F]

Polling Divisions F01 - F12		Police Included	109
Number of Registered Voters	84	42 Addendum Included	0
NAME OF CANDIDATES	PARTY	VOTES	% Of Votes Cast
Junior Francis	G.R.P.	9	0.14
Oliver Thomas Joseph	N.N.P.	3282	52.60
Adrian Augustine Thomas	N.D.C.	2895	46.39
Joslyn Raphael Whiteman	Independent	34	0.54
	Rejected Ballots	20	0.32
Total Ballots Cast		6240	100.00
Spoilt Ballots		15	



GRENADA GENERAL ELECTIONS 2018

Constituency of Town of Saint George [G]

Polling Division G01 Magistrate's Court #1 Number of Registered Voters NAME OF CANDIDATES Peter David Venescia Christine Francis-Banfield Claudette Joseph Rejected Ballots Total Ballots Cast Spoilt Ballots	PARTY N.N.P. T.L.P. N.D.C.	133 Addendum Included VOTES 48 0 36 0 84	0.00 42.86 0.00
Polling Division G02 (a) - St. George's Anglican Senior School Number of Registered Voters NAME OF CANDIDATES Peter David Venescia Christine Francis-Banfield Claudette Joseph Rejected Ballots Total Ballots Cast Spoilt Ballots	PARTY N.N.P. T.L.P. N.D.C.	235 Addendum Included VOTES 108 0 60 2 170	0.00 35.29 1.18
Polling Division G02 (b) - St. George's Anglican Senior School Number of Registered Voters NAME OF CANDIDATES Peter David Venescia Christine Francis-Banfield Claudette Joseph Rejected Ballots Total Ballots Cast Spoilt Ballots	PARTY N.N.P. T.L.P. N.D.C.	233 Addendum Included VOTES 87 1 65 1 154	0.65 42.21 0.65

Polling Division G03 (a) National Stadium, River Road End Number of Registered Voters NAME OF CANDIDATES Peter David Venescia Christine Francis-Banfield Claudette Joseph Rejected Ballots Total Ballots Cast Spoilt Ballots	PARTY N.N.P. T.L.P. N.D.C.	328 Addendum Included VOTES 174 9 74 0 257	3.50 28.79 0.00
Polling Division G03 (b) National Stadium, River Road End Number of Registered Voters NAME OF CANDIDATES Peter David Venescia Christine Francis-Banfield Claudette Joseph Rejected Ballots Total Ballots Cast Spoilt Ballots	PARTY N.N.P. T.L.P. N.D.C.	340 Addendum Included VOTES 191 11 58 4 264	4.17 21.97 1.52
Polling Division G03 (c) National Stadium, River Road End Number of Registered Voters NAME OF CANDIDATES Peter David Venescia Christine Francis-Banfield Claudette Joseph Rejected Ballots Total Ballots Cast Spoilt Ballots	PARTY N.N.P. T.L.P. N.D.C.	335 Addendum Included VOTES 180 7 72 0 259	2.70
Polling Division G03 (d) National Stadium, River Road End Number of Registered Voters NAME OF CANDIDATES Peter David Venescia Christine Francis-Banfield Claudette Joseph Rejected Ballots Total Ballots Cast Spoilt Ballots	PARTY N.N.P. T.L.P. N.D.C.	334 Addendum Included VOTES 178 6 60 0 244	2.46 24.59 0.00

Polling Division G03 (e) National Stadium, River Road End Number of Registered Voters NAME OF CANDIDATES Peter David Venescia Christine Francis-Banfield Claudette Joseph Rejected Ballots Total Ballots Cast Spoilt Ballots	PARTY N.N.P. T.L.P. N.D.C.	326 Addendum Included VOTES 185 9 55 0 249	0 % Of Votes Cast 74.30 3.61 22.09 0.00 100.00
Polling Division G04 Marryshow House Number of Registered Voters NAME OF CANDIDATES Peter David Venescia Christine Francis-Banfield Claudette Joseph Rejected Ballots Total Ballots Cast Spoilt Ballots	PARTY N.N.P. T.L.P. N.D.C.	Police Included 181 Addendum Included VOTES 95 1 40 1 137	34 0 % Of Votes Cast 69.34 0.73 29.20 0.73 100.00
Polling Division G05 Parliamentary Elections Office, GUT Bu Number of Registered Voters NAME OF CANDIDATES Peter David Venescia Christine Francis-Banfield Claudette Joseph Rejected Ballots Total Ballots Cast Spoilt Ballots	ilding PARTY N.N.P. T.L.P. N.D.C.	246 Addendum Included VOTES 93 2 73 1 169	0 % Of Votes Cast 55.03 1.18 43.20 0.59 100.00
Polling Division G06 Berean Christian Academy, Lucas Stree Number of Registered Voters NAME OF CANDIDATES Peter David Venescia Christine Francis-Banfield Claudette Joseph Rejected Ballots Total Ballots Cast	PARTY N.N.P. T.L.P. N.D.C.	341 Addendum Included VOTES 118 0 92 0 210	0 % Of Votes Cast 56.19 0.00 43.81 0.00 100.00

Polling Division

Spoilt Ballots

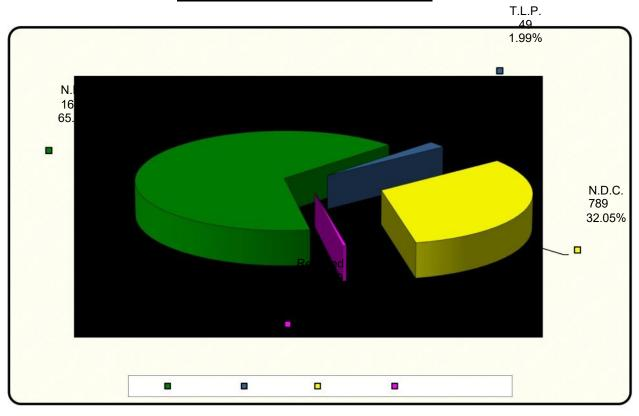
GO7 St. George's Anglican Senior School			
Number of Registered Voters	38	33 Addendum Included	0
NAME OF CANDIDATES	PARTY	VOTES	% Of Votes Cast
Peter David	N.N.P.	158	59.62
Venescia Christine Francis-Banfield	T.L.P.	3	1.13
Claudette Joseph	N.D.C.	104	39.25
Rejected Ballots		0	0.00
Total Ballots Cast		265	100.00

Constituency of Town of Saint George [G]

0

Polling Divisions G01 - G10	Р	olice Included	34
Number of Registered Voters	3415 A	ddendum Included	0
NAME OF CANDIDATES	PARTY	VOTES	% Of Votes Cast
Peter David	N.N.P.	1615	65.60
Venescia Christine Francis-Banfield	T.L.P.	49	1.99
Claudette Joseph	N.D.C.	789	32.05
	Rejected Ballots	9	0.37
Total Ballots Cast		2462	100.00
Spoilt Ballots	4		

TOWN OF SAINT GEORGE



Polling Division

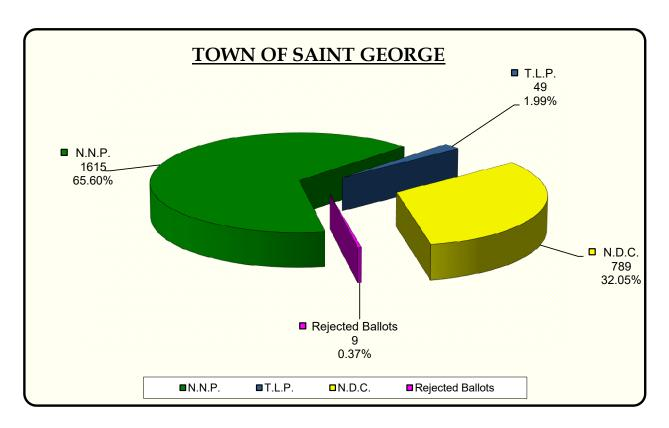
Spoilt Ballots

G07 St. George's Anglican Senior School **Number of Registered Voters** 383 Addendum Included NAME OF CANDIDATES **PARTY VOTES** % Of Votes Cast Peter David N.N.P. 158 59.62 Venescia Christine Francis-Banfield T.L.P. 3 1.13 Claudette Joseph N.D.C. 104 39.25 **Rejected Ballots** 0 0.00 **Total Ballots Cast** 265 100.00

Constituency of Town of Saint George [G]

0

Polling Divisions G01 - G10	Р	olice Included	34
Number of Registered Voters	3415 A	ddendum Included	0
NAME OF CANDIDATES	PARTY	VOTES	% Of Votes Cast
Peter David	N.N.P.	1615	65.60
Venescia Christine Francis-Banfield	T.L.P.	49	1.99
Claudette Joseph	N.D.C.	789	32.05
	Rejected Ballots	9	0.37
Total Ballots Cast		2462	100.00
Spoilt Ballots	4		



GRENADA GENERAL ELECTIONS 2018

Constituency of Saint George North East (H)

Polling Division			
H01 Vendome Community Centre			
Number of Registered Voters		419 Addendum Included	0
NAME OF CANDIDATES	PARTY	VOTES	% Of Votes Cast
Nazim V. Burke	N.D.C.	160	48.63
Tobias Clement	N.N.P.	164	49.85
Martin Washington Edwards	G.R.P.	2	0.61
Earl Joseph Maitland	G.E.M.	0	0.00
Basil Williams	T.P.P.	2	0.61
Rejected Ballots		1	0.30
Total Ballots Cast		329	100.00
Spoilt Ballots		0	
Polling Division			
H02 (a) - New Hampshire Medica	l Station		
Number of Registered Voters	· otation	398 Addendum Included	0
NAME OF CANDIDATES	PARTY	VOTES	% Of Votes Cast
Nazim V. Burke	N.D.C.	125	42.52
Tobias Clement	N.N.P.	164	55.78
Martin Washington Edwards	G.R.P.	0	0.00
Earl Joseph Maitland	G.E.M.	0	0.00
Basil Williams	T.P.P.	3	1.02
Rejected Ballots		2	0.68
Total Ballots Cast		294	100.00
Spoilt Ballots		3	
,			
Polling Division			
H02 (b) - New Hampshire Medical	Station		
Number of Registered Voters		388 Addendum Included	0
NAME OF CANDIDATES	PARTY	VOTES	% Of Votes Cast
Nazim V. Burke	N.D.C.	125	42.96
Tobias Clement	N.N.P.	159	54.64
Martin Washington Edwards	G.R.P.	0	0.00
Earl Joseph Maitland	G.E.M.	0	0.00
Basil Williams	T.P.P.	6	2.06
Rejected Ballots		1	0.34
Total Ballots Cast		291	100.00
Spoilt Ballots		1	

Polling Division H03 Constantine Methodist School Number of Registered Voters NAME OF CANDIDATES Nazim V. Burke Tobias Clement Martin Washington Edwards Earl Joseph Maitland Basil Williams Rejected Ballots Total Ballots Cast Spoilt Ballots	PARTY N.D.C. N.N.P. G.R.P. G.E.M. T.P.P.	158 Addendum Included VOTES 46 87 0 0 1 0 134	0 % Of Votes Cast 34.33 64.93 0.00 0.00 0.75 0.00 100.00
Polling Division H04 (a) Boca Secondary School Number of Registered Voters NAME OF CANDIDATES Nazim V. Burke Tobias Clement Martin Washington Edwards Earl Joseph Maitland Basil Williams Rejected Ballots Total Ballots Cast Spoilt Ballots	PARTY N.D.C. N.N.P. G.R.P. G.E.M. T.P.P.	328 Addendum Included VOTES 159 96 2 0 1 1 259	0 % Of Votes Cast 61.39 37.07 0.77 0.00 0.39 0.39 100.00
Polling Division H04 (b) Boca Secondary School Number of Registered Voters NAME OF CANDIDATES Nazim V. Burke Tobias Clement Martin Washington Edwards Earl Joseph Maitland Basil Williams Rejected Ballots Total Ballots Cast Spoilt Ballots	PARTY N.D.C. N.N.P. G.R.P. G.E.M. T.P.P.	304 Addendum Included VOTES 115 109 0 0 2 226	0 % Of Votes Cast 50.88 48.23 0.00 0.00 0.00 0.88 100.00
Polling Division H05 (a) Beaulieu R.C. School Number of Registered Voters NAME OF CANDIDATES Nazim V. Burke Tobias Clement Martin Washington Edwards Earl Joseph Maitland Basil Williams Rejected Ballots Total Ballots Cast Spoilt Ballots	PARTY N.D.C. N.N.P. G.R.P. G.E.M. T.P.P.	358 Addendum Included VOTES 117 135 4 0 2 1 259	0 % Of Votes Cast 45.17 52.12 1.54 0.00 0.77 0.39 100.00

Polling Division H05 (b) Beaulieu R.C. School Number of Registered Voters NAME OF CANDIDATES Nazim V. Burke Tobias Clement Martin Washington Edwards Earl Joseph Maitland Basil Williams Rejected Ballots Total Ballots Cast Spoilt Ballots	PARTY N.D.C. N.N.P. G.R.P. G.E.M. T.P.P.	350 Addendum Included VOTES 111 163 1 0 1 0 276	0 % Of Votes Cast 40.22 59.06 0.36 0.00 0.36 0.00 100.00
Polling Division H05 (c) Beaulieu R.C. School, Pre S Number of Registered Voters NAME OF CANDIDATES Nazim V. Burke Tobias Clement Martin Washington Edwards Earl Joseph Maitland Basil Williams Rejected Ballots Total Ballots Cast Spoilt Ballots	PARTY N.D.C. N.N.P. G.R.P. G.E.M. T.P.P.	ent 374 Addendum Included VOTES 129 170 0 1 0 300	0 % Of Votes Cast 43.00 56.67 0.00 0.33 0.00 0.00 100.00
Polling Division H06 (a) L.A. Purcell's Building, La Number of Registered Voters NAME OF CANDIDATES Nazim V. Burke Tobias Clement Martin Washington Edwards Earl Joseph Maitland Basil Williams Rejected Ballots Total Ballots Cast Spoilt Ballots	PARTY N.D.C. N.N.P. G.R.P. G.E.M. T.P.P.	317 Addendum Included VOTES 102 135 0 0 0 237	0 % Of Votes Cast 43.04 56.96 0.00 0.00 0.00 0.00 100.00
Polling Division H06 (b) - L.A. Purcell's Building, La Number of Registered Voters NAME OF CANDIDATES Nazim V. Burke Tobias Clement Martin Washington Edwards Earl Joseph Maitland Basil Williams	Mode PARTY N.D.C. N.N.P. G.R.P. G.E.M. T P P	293 Addendum Included VOTES 127 77 1 0	0 % Of Votes Cast 61.06 37.02 0.48 0.00

T.P.P.

0

Basil Williams

Total Ballots Cast

Rejected Ballots

Spoilt Ballots

1

2

208

0.48

0.96

100.00

Polling Division H07 (a) St. Mary's R. C. School, Te Number of Registered Voters NAME OF CANDIDATES Nazim V. Burke Tobias Clement Martin Washington Edwards Earl Joseph Maitland Basil Williams Rejected Ballots Total Ballots Cast Spoilt Ballots	PARTY N.D.C. N.N.P. G.R.P. G.E.M. T.P.P.	385 Addendum Included VOTES 121 135 0 3 0 1 260	0.00 1.15 0.00
Polling Division H07 (b) St. Mary's R. C. School, To Number of Registered Voters NAME OF CANDIDATES Nazim V. Burke Tobias Clement Martin Washington Edwards Earl Joseph Maitland Basil Williams Rejected Ballots Total Ballots Cast Spoilt Ballots	PARTY N.D.C. N.N.P. G.R.P. G.E.M. T.P.P.	374 Addendum Included VOTES 116 143 0 2 0 3 264	0.00 0.76 0.00
Polling Division H07 (c) St. Mary's R. C. School, Te Number of Registered Voters NAME OF CANDIDATES Nazim V. Burke Tobias Clement Martin Washington Edwards Earl Joseph Maitland Basil Williams Rejected Ballots Total Ballots Cast Spoilt Ballots	MPE PARTY N.D.C. N.N.P. G.R.P. G.E.M. T.P.P.	390 Addendum Included VOTES 129 135 0 2 0 2 6 2 66	0.00 0.75
Polling Division H07 (d) St. Mary's R. C. School, To Number of Registered Voters NAME OF CANDIDATES Nazim V. Burke Tobias Clement Martin Washington Edwards Earl Joseph Maitland Basil Williams Rejected Ballots Total Ballots Cast Spoilt Ballots	empe PARTY N.D.C. N.N.P. G.R.P. G.E.M. T.P.P.	Police Included 457 Addendum Included VOTES 176 163 0 1 1 342	0.00 0.29

Polling Division H08 (a) Alpha Junior School, Mt. Number of Registered Voters NAME OF CANDIDATES Nazim V. Burke Tobias Clement Martin Washington Edwards Earl Joseph Maitland Basil Williams Rejected Ballots Total Ballots Cast Spoilt Ballots	Parnassus PARTY N.D.C. N.N.P. G.R.P. G.E.M. T.P.P.	293 Addendum Included VOTES 121 84 0 0 0 205	0.00 0.00 0.00 0.00
Polling Division H08 (b) Alpha Junior School, Mt. Number of Registered Voters NAME OF CANDIDATES Nazim V. Burke Tobias Clement Martin Washington Edwards Earl Joseph Maitland Basil Williams Rejected Ballots Total Ballots Cast Spoilt Ballots	Parnassus PARTY N.D.C. N.N.P. G.R.P. G.E.M. T.P.P.	298 Addendum Included VOTES 120 97 0 0 0 217	44.70 0.00 0.00 0.00 0.00
Polling Division H08 (c) Alpha Junior School, Mt. Number of Registered Voters NAME OF CANDIDATES Nazim V. Burke Tobias Clement Martin Washington Edwards Earl Joseph Maitland Basil Williams Rejected Ballots Total Ballots Cast Spoilt Ballots	Parnassus PARTY N.D.C. N.N.P. G.R.P. G.E.M. T.P.P.	295 Addendum Included VOTES 115 101 0 0 0 216	46.76 0.00 0.00 0.00
Polling Division H09 (a) St. Paul's Government Sc. Number of Registered Voters NAME OF CANDIDATES Nazim V. Burke Tobias Clement Martin Washington Edwards Earl Joseph Maitland Basil Williams Rejected Ballots Total Ballots Cast Spailt Ballots	PARTY N.D.C. N.N.P. G.R.P. G.E.M. T.P.P.	276 Addendum Included VOTES 93 100 0 3 0 196	51.02 0.00 1.53 0.00 0.00

H09 (b)	St. Paul's	Government	School
---------	------------	------------	--------

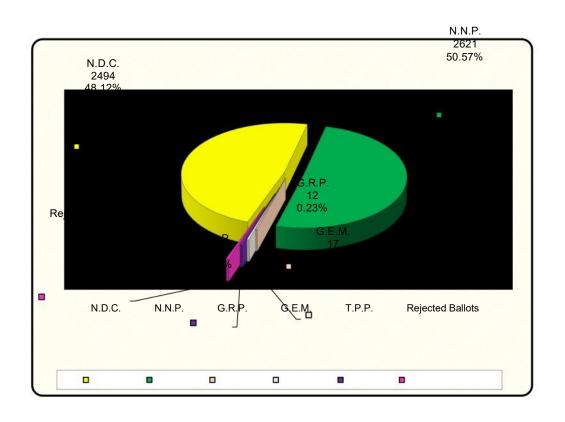
Number of Registered Voters		291 Addendum I	ncluded	0
NAME OF CANDIDATES	PARTY	TOV	ES	% Of Votes Cast
Nazim V. Burke	N.D.C.		92	44.66
Tobias Clement	N.N.P.		102	49.51
Martin Washington Edwards	G.R.P.		1	0.49
Earl Joseph Maitland	G.E.M.		5	2.43
Basil Williams	T.P.P.		1	0.49
Rejected Ballots			5	2.43
Total Ballots Cast			206	100.00
Spoilt Ballots		0		

Polling Division H09 (c) St. Paul's Government Scl Number of Registered Voters	hool	283 Addendum Included	0
NAME OF CANDIDATES	PARTY	VOTES	% Of Votes Cast
Nazim V. Burke	N.D.C.	95	47.98
Tobias Clement	N.N.P.	102	51.52
Martin Washington Edwards	G.R.P.	1	0.51
Earl Joseph Maitland	G.E.M.	0	0.00
Basil Williams	T.P.P.	0	0.00
Rejected Ballots		0	0.00
Total Ballots Cast		198	100.00
Spoilt Ballots		1	

Constituency of Saint George North East (H)

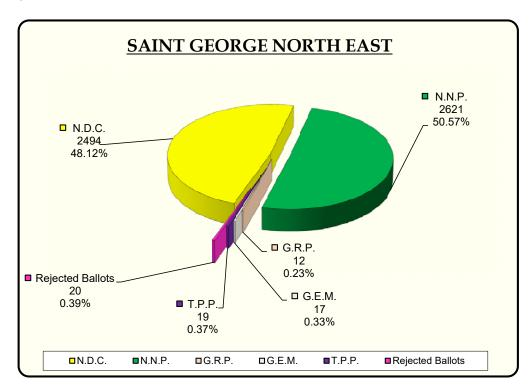
Polling Divisions H01 - H09		Polic	e Included	72
Number of Registered Voters		7029 Adde	endum Included	0
NAME OF CANDIDATES	PARTY		VOTES	% Of Votes Cast
Nazim V. Burke	N.D.C.		2494	48.12
Tobias Clement	N.N.P.		2621	50.57
Martin Washington Edwards	G.R.P.		12	0.23
Earl Joseph Maitland	G.E.M.		17	0.33
Basil Williams	T.P.P.		19	0.37
	Rejected Ballots		20	0.39
Total Ballots Cast			5183	100.00
Spoilt Ballots		18		

SAINT GEORGE NORTH EAST



Constituency of Saint George North East (H)

Polling Divisions H01 - H09		Police Included	72
Number of Registered Voters	7	7029 Addendum Included	0
NAME OF CANDIDATES	PARTY	VOTES	% Of Votes Cast
Nazim V. Burke	N.D.C.	2494	48.12
Tobias Clement	N.N.P.	2621	50.57
Martin Washington Edwards	G.R.P.	12	0.23
Earl Joseph Maitland	G.E.M.	17	0.33
Basil Williams	T.P.P.	19	0.37
	Rejected Ballots	20	0.39
Total Ballots Cast		5183	100.00
Spoilt Ballots		18	



GRENADA GENERAL ELECTIONS 2018

Constituency of Saint George North West [J]

Polling Division					
J01 (a) - Fontenoy Community Center					
Number of Registered Voters	DADTV	367 Addendum Included	0		
NAME OF CANDIDATES	PARTY	VOTES	% Of Votes Cast		
Ali Anthony Brian Dowden	N.D.C.	39	15.35		
Keith Claudius Mitchell	N.N.P.	213	83.86		
Oswald Peter	GUPM	0	0.00		
Rejected Ballots		2	0.79		
Total Ballots Cast		254	100.00		
Spoilt Ballots		1			
Polling Division J01 (b) - Fontenoy Community (Number of Registered Voters NAME OF CANDIDATES Ali Anthony Brian Dowden Keith Claudius Mitchell Oswald Peter Rejected Ballots Total Ballots Cast Spoilt Ballots	Centre PARTY N.D.C. N.N.P. GUPM	366 Addendum Included VOTES 38 230 0 0 268	0 % Of Votes Cast 14.18 85.82 0.00 0.00 100.00		
Polling Division J02 (a) - La Qua Building Number of Registered Voters NAME OF CANDIDATES Ali Anthony Brian Dowden Keith Claudius Mitchell Oswald Peter Rejected Ballots Total Ballots Cast Spoilt Ballots	PARTY N.D.C. N.N.P. GUPM	340 Addendum Included VOTES 27 199 2 0 228	0 % Of Votes Cast 11.84 87.28 0.88 0.00 100.00		

Polling Division J02 (b) - La Qua Building Number of Registered Voters NAME OF CANDIDATES Ali Anthony Brian Dowden Keith Claudius Mitchell Oswald Peter Rejected Ballots Total Ballots Cast Spoilt Ballots	PARTY N.D.C. N.N.P. GUPM	332 Addendum Included VOTES 15 228 0 1 244	0 % Of Votes Cast 6.15 93.44 0.00 0.41 100.00
Polling Division J02 (c) - La Qua Building Number of Registered Voters NAME OF CANDIDATES Ali Anthony Brian Dowden Keith Claudius Mitchell Oswald Peter Rejected Ballots Total Ballots Cast Spoilt Ballots	PARTY N.D.C. N.N.P. GUPM	337 Addendum Included VOTES 31 205 1 0 237	0 % Of Votes Cast 13.08 86.50 0.42 0.00 100.00
Polling Division J03 (a) - Mt. Moritz Anglican Son Number of Registered Voters NAME OF CANDIDATES Ali Anthony Brian Dowden Keith Claudius Mitchell Oswald Peter Rejected Ballots Total Ballots Cast Spoilt Ballots	hool PARTY N.D.C. N.N.P. GUPM	225 Addendum Included VOTES 38 130 1 2 171	0 % Of Votes Cast 22.22 76.02 0.58 1.17 100.00
Polling Division J03 (b) - Mt. Moritz Anglican Son Number of Registered Voters NAME OF CANDIDATES Ali Anthony Brian Dowden Keith Claudius Mitchell Oswald Peter Rejected Ballots Total Ballots Cast Spoilt Ballots	chool PARTY N.D.C. N.N.P. GUPM	228 Addendum Included VOTES 44 129 0 1 174	0 % Of Votes Cast 25.29 74.14 0.00 0.57 100.00

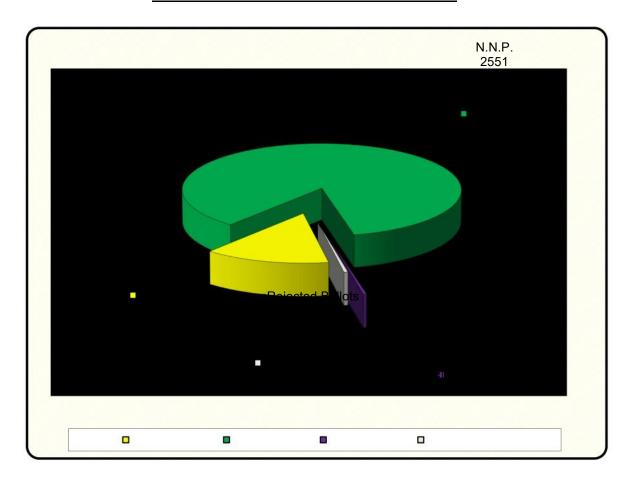
Polling Division J04 (a) - Happy Hill R.C. School Number of Registered Voters NAME OF CANDIDATES Ali Anthony Brian Dowden Keith Claudius Mitchell Oswald Peter Rejected Ballots Total Ballots Cast Spoilt Ballots	PARTY N.D.C. N.N.P. GUPM	Police Included 361 Addendum Included VOTES 26 228 0 2 256	31 0 % Of Votes Cast 10.16 89.06 0.00 0.78 100.00
Polling Division J04 (b) - Happy Hill R.C. School Number of Registered Voters NAME OF CANDIDATES Ali Anthony Brian Dowden Keith Claudius Mitchell Oswald Peter Rejected Ballots Total Ballots Cast Spoilt Ballots	PARTY N.D.C. N.N.P. GUPM	337 Addendum Included VOTES 21 221 1 244	0 % Of Votes Cast 8.61 90.57 0.41 0.41 100.00
Polling Division J04 (c) - Happy Hill R.C. School Number of Registered Voters NAME OF CANDIDATES Ali Anthony Brian Dowden Keith Claudius Mitchell Oswald Peter Rejected Ballots Total Ballots Cast Spoilt Ballots	PARTY N.D.C. N.N.P. GUPM	326 Addendum Included VOTES 8 187 1 0 196	0 % Of Votes Cast 4.08 95.41 0.51 0.00 100.00
Polling Division J05 (a) - Brizan Community Cel Number of Registered Voters NAME OF CANDIDATES Ali Anthony Brian Dowden Keith Claudius Mitchell Oswald Peter Rejected Ballots Total Ballots Cast	ntre PARTY N.D.C. N.N.P. GUPM	269 Addendum Included VOTES 20 176 3 1	0 % Of Votes Cast 10.00 88.00 1.50 0.50 100.00

Polling Division J05 (b) - Brizan Community Cel Number of Registered Voters NAME OF CANDIDATES Ali Anthony Brian Dowden Keith Claudius Mitchell Oswald Peter Rejected Ballots Total Ballots Cast Spoilt Ballots	PARTY N.D.C. N.N.P. GUPM	291 Addendum Includ VOTES	0 % Of Votes Cast 5.50 93.58 0.00 0.92 100.00
Polling Division J06 - St. Luke's Anglican Churc Number of Registered Voters NAME OF CANDIDATES Ali Anthony Brian Dowden Keith Claudius Mitchell Oswald Peter Rejected Ballots Total Ballots Cast Spoilt Ballots	h PARTY N.D.C. N.N.P. GUPM	81 Addendum Includ VOTES	0 % Of Votes Cast 28.13 71.88 0.00 0.00 100.00
Polling Division J07 - Willis Community Centre Number of Registered Voters NAME OF CANDIDATES Ali Anthony Brian Dowden Keith Claudius Mitchell Oswald Peter Rejected Ballots Total Ballots Cast Spoilt Ballots	PARTY N.D.C. N.N.P. GUPM	311 Addendum Includ VOTES	0 % Of Votes Cast 32.33 66.81 0.43 0.43 100.00

Constituency of Saint George North West [J]

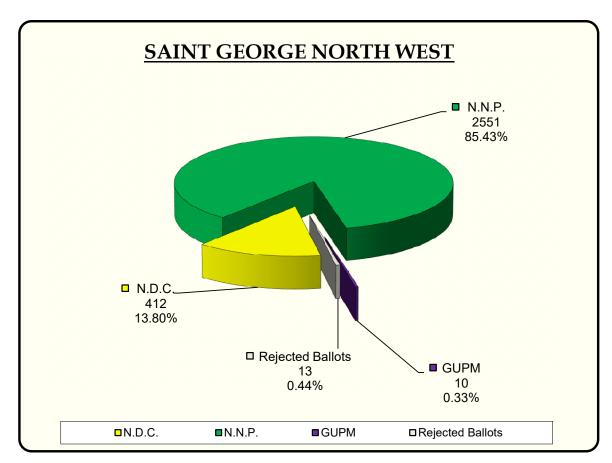
Polling Divisions J01 - J07		Police Included	31
Number of Registered Voters		4171 Addendum Included	0
NAME OF CANDIDATES	PARTY	VOTES	% Of Votes Cast
Ali Anthony Brian Dowden	N.D.C.	412	13.80
Keith Claudius Mitchell	N.N.P.	2551	85.43
Oswald Peter	GUPM	10	0.33
	Rejected Ballots	13	0.44
Total Ballots Cast		2986	100.00
Spoilt Ballots		8	

SAINT GEORGE NORTH WEST



Constituency of Saint George North West [J]

Polling Divisions J01 - J07		Police Included	31
Number of Registered Voters		4171 Addendum Included	0
NAME OF CANDIDATES	PARTY	VOTES	% Of Votes Cast
Ali Anthony Brian Dowden	N.D.C.	412	13.80
Keith Claudius Mitchell	N.N.P.	2551	85.43
Oswald Peter	GUPM	10	0.33
	Rejected Ballots	13	0.44
Total Ballots Cast		2986	100.00
Spoilt Ballots		8	



GRENADA GENERAL ELECTIONS 2018

Constituency of Saint George South East [K]

Total Ballots Cast

Spoilt Ballots

•	0		
Polling Division K01 - Anglican High School Number of Registered Voters NAME OF CANDIDATES Franka E.R. Alexis-Bernadine Clarence Gregory Bowen Dennyka Checkley Kevin Peterkin Rosemarie Rohilia Rajwant Rejected Ballots Total Ballots Cast Spoilt Ballots	PARTY N.D.C. N.N.P. G.R.P. T.P.P. G.E.M.	187 Addendum Included VOTES 40 89 0 0 129	0 % Of Votes Cast 31.01 68.99 0.00 0.00 0.00 100.00
Polling Division K02 - Springs Open Bible Church Number of Registered Voters NAME OF CANDIDATES Franka E.R. Alexis-Bernadine Clarence Gregory Bowen Dennyka Checkley Kevin Peterkin Rosemarie Rohilia Rajwant Rejected Ballots Total Ballots Cast Spoilt Ballots	PARTY N.D.C. N.N.P. G.R.P. T.P.P. G.E.M.	362 Addendum Included VOTES 105 155 0 0 0 260	0 % Of Votes Cast 40.38 59.62 0.00 0.00 0.00 0.00 100.00
Polling Division K03 - Calivigny Community Center Number of Registered Voters NAME OF CANDIDATES Franka E.R. Alexis-Bernadine Clarence Gregory Bowen Dennyka Checkley Kevin Peterkin Rosemarie Rohilia Rajwant Rejected Ballots	PARTY N.D.C. N.N.P. G.R.P. T.P.P. G.E.M.	336 Addendum Included VOTES 125 114 0 2 0 1	0 % Of Votes Cast 51.65 47.11 0.00 0.83 0.00 0.41

242

100.00

Polling Division						
K04 (a) - St. Paul's Anglican Pre-Sch	nool					
Number of Registered Voters		382 Addendum Include	d 0			
NAME OF CANDIDATES	PARTY		% Of Votes Cast			
Franka E.R. Alexis-Bernadine	N.D.C.	1	34 48.55			
Clarence Gregory Bowen	N.N.P.	1	42 51.45			
Dennyka Checkley	G.R.P.		0.00			
Kevin Peterkin	T.P.P.		0.00			
Rosemarie Rohilia Rajwant	G.E.M.		0.00			
Rejected Ballots Total Ballots Cast			0 0.00 276 100.00			
Spoilt Ballots		1	.70 100.00			
<i>Зрот вано</i> сэ		,				
Polling Division						
KO4 (b) - St. Paul's Anglican Church						
Number of Registered Voters		403 Addendum Include	d 0			
NAME OF CANDIDATES	PARTY		% Of Votes Cast			
Franka E.R. Alexis-Bernadine	N.D.C.		21 41.58			
Clarence Gregory Bowen	N.N.P. G.R.P.	1	65 56.70			
Dennyka Checkley Kevin Peterkin	T.P.P.		0 0.00 0 0.00			
Rosemarie Rohilia Rajwant	G.E.M.		3 1.03			
Rejected Ballots	O.L.IVII		2 0.69			
Total Ballots Cast		2	91 100.00			
Spoilt Ballots		0				
Polling Division						
K05 - Bethel Methodist Church Hal	I	Police Included 377 Addendum Include	44 d 0			
Number of Registered Voters NAME OF CANDIDATES	PARTY		% Of Votes Cast			
Franka E.R. Alexis-Bernadine	N.D.C.		14 42.38			
Clarence Gregory Bowen	N.N.P.	-	53 56.88			
Dennyka Checkley	G.R.P.		0.00			
Kevin Peterkin	T.P.P.		0.00			
Rosemarie Rohilia Rajwant	G.E.M.		2 0.74			
Rejected Ballots			0.00			
Total Ballots Cast			69 100.00			
Spoilt Ballots		1				
Polling Division						
K06 - Mr. Stephen Gellineau's Shop, Hope Vale						
Number of Registered Voters	•	198 Addendum Include	d 0			

K06 - Mr. Stephen Gellineau's Shop, Hope Vale						
Number of Registered Voters	198 Addendum Included		0			
NAME OF CANDIDATES	PARTY	VOTES	% Of Votes Cast			
Franka E.R. Alexis-Bernadine	N.D.C.	66	44.30			
Clarence Gregory Bowen	N.N.P.	80	53.69			
Dennyka Checkley	G.R.P.	0	0.00			
Kevin Peterkin	T.P.P.	0	0.00			
Rosemarie Rohilia Rajwant	G.E.M.	0	0.00			
Rejected Ballots		3	2.01			
Total Ballots Cast		149	100.00			
Spoilt Ballots		0				

Polling Division				
K07 (a) - La Borie Community Cen	tre			
Number of Registered Voters		306 Add	endum Included	0
NAME OF CANDIDATES	PART		VOTES	% Of Votes Cast
Franka E.R. Alexis-Bernadine	N.D.C.		69	30.40
Clarence Gregory Bowen	N.N.P.		157	69.16
Dennyka Checkley	G.R.P.		0	0.00
Kevin Peterkin	T.P.P.		0	0.00
Rosemarie Rohilia Rajwant	G.E.M.		0	0.00
Rejected Ballots			1	0.44
Total Ballots Cast		0	227	100.00
Spoilt Ballots		0		
Polling Division				
K07 (b) - La Borie Community Cent	re			
Number of Registered Voters		307 Add	endum Included	0
NAME OF CANDIDATES	PART'	Y	VOTES	% Of Votes Cast
Franka E.R. Alexis-Bernadine	N.D.C.		67	27.92
Clarence Gregory Bowen	N.N.P.		172	71.67
Dennyka Checkley	G.R.P.		0	0.00
Kevin Peterkin	T.P.P.		1	0.42
Rosemarie Rohilia Rajwant	G.E.M.		0	0.00
Rejected Ballots			0	0.00
Total Ballots Cast		0	240	100.00
Spoilt Ballots		0		
Polling Division				
K07 (c) - La Borie Community Cent	tre			
Number of Registered Voters		304 Add	endum Included	0
NAME OF CANDIDATES	PART	Y	VOTES	% Of Votes Cast
Franka E.R. Alexis-Bernadine	N.D.C.		70	30.70
Clarence Gregory Bowen	N.N.P.		153	67.11
Dennyka Checkley	G.R.P.		0	0.00
Kevin Peterkin	T.P.P. G.E.M.		1 2	0.44
Rosemarie Rohilia Rajwant Rejected Ballots	G.E.IVI.		2	0.88 0.88
Total Ballots Cast			228	100.00
Spoilt Ballots		0	220	100.00
oponi bunoto		J		
Polling Division				
K08 (a) - Marian Multipurpose Cer	ntre			

Rosemarie Rohilia Rajwant G.E.M.

Number of Registered Voters 381 Addendum Included NAME OF CANDIDATES **PARTY** VOTES % Of Votes Cast Franka E.R. Alexis-Bernadine N.D.C. 117 43.33 Clarence Gregory Bowen N.N.P. 149 55.19 Dennyka Checkley G.R.P. 0 0.00 Kevin Peterkin T.P.P. 0 0.00 1 0.37 **Rejected Ballots** 3 1.11 **Total Ballots Cast** 270 100.00 0

Spoilt Ballots

Polling Division			
K08 (b) - Marian Multipurpose Cer	ntre		
Number of Registered Voters		374 Addendum Included	0
NAME OF CANDIDATES	PARTY		% Of Votes Cast
Franka E.R. Alexis-Bernadine	N.D.C.	101	36.59
Clarence Gregory Bowen	N.N.P.	174	63.04
Dennyka Checkley	G.R.P.	1	0.36
Kevin Peterkin	T.P.P.	0	0.00
Rosemarie Rohilia Rajwant	G.E.M.	0	0.00
Rejected Ballots Total Ballots Cast		0	0.00
		276	100.00
Spoilt Ballots		O .	
Polling Division			
K09 - NADMA Building, Richmond	Hill		
Number of Registered Voters		302 Addendum Included	0
NAME OF CANDIDATES	PARTY		% Of Votes Cast
Franka E.R. Alexis-Bernadine	N.D.C.	100	49.26
Clarence Gregory Bowen	N.N.P.	100	49.26
Dennyka Checkley	G.R.P.	0	0.00
Kevin Peterkin	T.P.P.	2	0.99
Rosemarie Rohilia Rajwant	G.E.M.	0	0.00
Rejected Ballots		1	0.49
Total Ballots Cast		203	100.00
Spoilt Ballots		1	
Polling Division			
K10 (a) - Morne Jaloux R.C. School			
Number of Registered Voters		367 Addendum Included	0
NAME OF CANDIDATES	PARTY		% Of Votes Cast
Franka E.R. Alexis-Bernadine	N.D.C.	102	39.38
Clarence Gregory Bowen	N.N.P.	152	58.69
Dennyka Checkley	G.R.P.	1	0.39
Kevin Peterkin	T.P.P.	1	0.39
Rosemarie Rohilia Rajwant	G.E.M.	0	0.00
Rejected Ballots		3	1.16
Total Ballots Cast		259	100.00
Spoilt Ballots		0	
Polling Division			
K10 (b) - Morne Jaloux R.C. School			
Number of Registered Voters		364 Addendum Included	0
NAME OF CANDIDATES	PARTY	VOTES	% Of Votes Cast
Franka E.R. Alexis-Bernadine	N.D.C.	99	40.08
Clarence Gregory Bowen	N.N.P.	148	59.92
Dennyka Checkley	0.00	_	
	G.R.P.	0	0.00
Kevin Peterkin Rosemarie Rohilia Rajwant	G.R.P. T.P.P. G.E.M.	0 0 0	0.00 0.00 0.00

0

Rejected Ballots

Spoilt Ballots

Total Ballots Cast

0

247

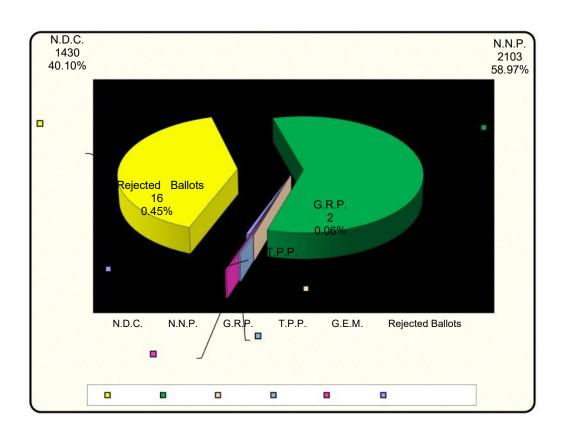
0.00

100.00

Constituency of Saint George South East [K]

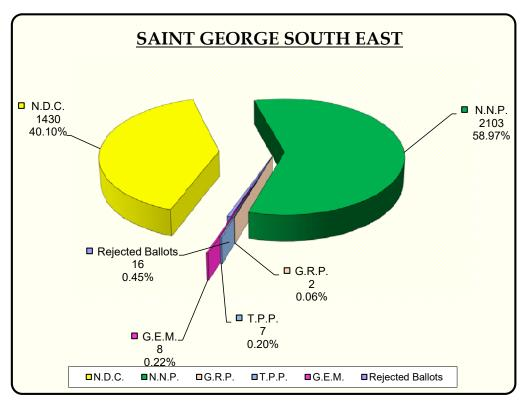
Polling Divisions K01 - K10		Police Included	44
Number of Registered Voters	4950	Addendum Included	0
NAME OF CANDIDATES	PARTY	VOTES	% Of Votes Cast
Franka E.R. Alexis-Bernadine	N.D.C.	1430	40.10
Clarence Gregory Bowen	N.N.P.	2103	58.97
Dennyka Checkley	G.R.P.	2	0.06
Kevin Peterkin	T.P.P.	7	0.20
Rosemarie Rohilia Rajwant	G.E.M.	8	0.22
	Rejected Ballots	16	0.45
Total Ballots Cast		3566	100.00
Spoilt Ballots	5		

SAINT GEORGE SOUTH EAST



Constituency of Saint George South East [K]

Polling Divisions K01 - K10	F	Police Included	44
Number of Registered Voters	4950 A	Addendum Included	0
NAME OF CANDIDATES	PARTY	VOTES	% Of Votes Cast
Franka E.R. Alexis-Bernadine	N.D.C.	1430	40.10
Clarence Gregory Bowen	N.N.P.	2103	58.97
Dennyka Checkley	G.R.P.	2	0.06
Kevin Peterkin	T.P.P.	7	0.20
Rosemarie Rohilia Rajwant	G.E.M.	8	0.22
	Rejected Ballots	16	0.45
Total Ballots Cast		3566	100.00
Spoilt Ballots	5		



Constituency of Saint George South [L]

Polling Division			
L01 (a) - South St. George Governm	nent School		
Number of Registered Voters		374 Addendum Included	0
NAME OF CANDIDATES	PARTY	VOTES	% Of Votes Cast
Terrance A.C. Forrester	G.P.M.	5	1.91
Nyasha A.R. Paul	G.R.P.	0	0.00
Philip Raymond Roberts	N.D.C.	124	47.33
Nickolas Tang Conway Steele	N.N.P.	132	50.38
Rejected Ballots		1	0.38
Total Ballots Cast		262	100.00
Spoilt Ballots		3	
Polling Division L01 (b) - South St. George Governm	ent School		
Number of Registered Voters		381 Addendum Included	0
NAME OF CANDIDATES	PARTY	VOTES	% Of Votes Cast
Terrance A.C. Forrester	G.P.M.	4	1.59
Nyasha A.R. Paul	G.R.P.	1	0.40
Philip Raymond Roberts	N.D.C.	87	34.52
Nickolas Tang Conway Steele	N.N.P.	160	63.49
Rejected Ballots		0	0.00
Total Ballots Cast		252	100.00
Spoilt Ballots		1	
Polling Division L01 (c) - South St. George Governm	nent School		
Number of Registered Voters		376 Addendum Included	0
NAME OF CANDIDATES	PARTY	VOTES	% Of Votes Cast
Terrance A.C. Forrester	G.P.M.	6	2.43
Nyasha A.R. Paul	G.R.P.	0	0.00
Philip Raymond Roberts	N.D.C.	114	46.15
Nickolas Tang Conway Steele	N.N.P.	123	49.80
Rejected Ballots		4	1.62
Total Ballots Cast		247	100.00
Spoilt Ballots		1	

Polling Division			
L02 - Springs Child Development	Centre		
Number of Registered Voters		382 Addendum Included	0
NAME OF CANDIDATES	PARTY	VOTES	% Of Votes Cast
Terrance A.C. Forrester	G.P.M.		2 0.87
Nyasha A.R. Paul	G.R.P.		1 0.43
Philip Raymond Roberts	N.D.C.	1	10 47.62
Nickolas Tang Conway Steele	N.N.P.		17 50.65
Rejected Ballots		'	1 0.43
Total Ballots Cast		•	31 100.00
Spoilt Ballots		0	.01
Spoilt Dallots		O	
Polling Division			
L03 (a) - Woburn Community Cen	tre		
Number of Registered Voters		281 Addendum Included	0
NAME OF CANDIDATES	PARTY	VOTES	% Of Votes Cast
Terrance A.C. Forrester	G.P.M.		2 1.08
Nyasha A.R. Paul	G.R.P.		1 0.54
Philip Raymond Roberts	N.D.C.		95 51.35
Nickolas Tang Conway Steele	N.N.P.		87 47.03
Rejected Ballots			0.00
Total Ballots Cast		18	35 100.00
Spoilt Ballots		2	
Sport Buriots		2	
5 W 5: : :			
Polling Division			
L03 (b) - Woburn Community Cen	tre	000	
Number of Registered Voters	D 4 D T) /	280 Addendum Included	0
NAME OF CANDIDATES	PARTY	VOTES	% Of Votes Cast
Terrance A.C. Forrester	G.P.M.		3 1.56
Nyasha A.R. Paul	G.R.P.		0 0.00
Philip Raymond Roberts	N.D.C.		90 46.88
Nickolas Tang Conway Steele	N.N.P.		99 51.56
Rejected Ballots			0.00
Total Ballots Cast		1'	92 100.00
Spoilt Ballots		1	
Dalling Division			
Polling Division 1.04 (a) - Woburn Methodist Churc	ch and Church Ha	Ш	

i dililig Division				
L04 (a) - Woburn Methodist Churc	h and Church Hal	1		
Number of Registered Voters		335 Adder	ndum Included	0
NAME OF CANDIDATES	PARTY		VOTES	% Of Votes Cast
Terrance A.C. Forrester	G.P.M.		3	1.33
Nyasha A.R. Paul	G.R.P.		0	0.00
Philip Raymond Roberts	N.D.C.		109	48.23
Nickolas Tang Conway Steele	N.N.P.		111	49.12
Rejected Ballots			3	1.33
Total Ballots Cast			226	100.00
Spoilt Ballots		0		

Polling Division

LO4 (b) - Woburn Methodist Church and Church Hall

Number of Registered Voters		329 Addendum Included	0
NAME OF CANDIDATES	PARTY	VOTES	% Of Votes Cast
Terrance A.C. Forrester	G.P.M.		1 0.47
Nyasha A.R. Paul	G.R.P.		0.00
Philip Raymond Roberts	N.D.C.		87 41.04
Nickolas Tang Conway Steele	N.N.P.	1	23 58.02
Rejected Ballots			1 0.47
Total Ballots Cast		21	100.00
Spoilt Ballots		1	

Polling Division

L04 (c) - Woburn Methodist Church and Church Hall

Number of Registered Voters		336 Addendum Included	0
NAME OF CANDIDATES	PARTY	VOTES	% Of Votes Cast
Terrance A.C. Forrester	G.P.M.		0.00
Nyasha A.R. Paul	G.R.P.		0.00
Philip Raymond Roberts	N.D.C.	9	3 38.91
Nickolas Tang Conway Steele	N.N.P.	14	5 60.67
Rejected Ballots			1 0.42
Total Ballots Cast		239	9 100.00
Spoilt Ballots		0	

Polling Division

LO5 (a) - The Church of Jesus Christ of Latter Day Saints

	· · · · · · · · · · · · · · · · · · ·			
Number of Registered Voters		311 Addend	um Included	0
NAME OF CANDIDATES	PARTY		VOTES	% Of Votes Cast
Terrance A.C. Forrester	G.P.M.		0	0.00
Nyasha A.R. Paul	G.R.P.		0	0.00
Philip Raymond Roberts	N.D.C.		110	52.13
Nickolas Tang Conway Steele	N.N.P.		100	47.39
Rejected Ballots			1	0.47
Total Ballots Cast			211	100.00
Spoilt Ballots		1		

Polling Division

LO5 (b) - The Church of Jesus Christ of Latter Day Saints

Number of Registered Voters		297 Addendu	m Included	0
NAME OF CANDIDATES	PARTY		VOTES	% Of Votes Cast
Terrance A.C. Forrester	G.P.M.		3	1.45
Nyasha A.R. Paul	G.R.P.		0	0.00
Philip Raymond Roberts	N.D.C.		108	52.17
Nickolas Tang Conway Steele	N.N.P.		96	46.38
Rejected Ballots			0	0.00
Total Ballots Cast			207	100.00
Spoilt Ballots		0		

Polling Division L06 (a) - School for Special Educat Number of Registered Voters NAME OF CANDIDATES Terrance A.C. Forrester Nyasha A.R. Paul Philip Raymond Roberts Nickolas Tang Conway Steele Rejected Ballots Total Ballots Cast Spoilt Ballots	PARTY G.P.M. G.R.P. N.D.C. N.N.P.	367 Addendum Included VOTES 4 0 107 139 251	0.00 42.63 55.38 0.40
Polling Division	ion The Livres	5 th 1 th 1 th	22
L06 (b) - School for Special Educat	ion , The Limes	Police Included	63 0
Number of Registered Voters NAME OF CANDIDATES	PARTY	435 Addendum Included VOTES	% Of Votes Cast
Terrance A.C. Forrester	G.P.M.	20123	
Nyasha A.R. Paul	G.R.P.	0	
Philip Raymond Roberts	N.D.C.	127	
Nickolas Tang Conway Steele	N.N.P.	180	57.88
Rejected Ballots		2	0.64
Total Ballots Cast		311	100.00
Spoilt Ballots		0	
Polling Division L06 (c) - School for Special Educat Number of Registered Voters NAME OF CANDIDATES Terrance A.C. Forrester Nyasha A.R. Paul Philip Raymond Roberts Nickolas Tang Conway Steele Rejected Ballots Total Ballots Cast Spoilt Ballots	PARTY G.P.M. G.R.P. N.D.C. N.N.P.	374 Addendum Included VOTES 2 (102 136 (240 2	0.00 2 42.50 56.67 0.00
LO6 (c) - School for Special Educat Number of Registered Voters NAME OF CANDIDATES Terrance A.C. Forrester Nyasha A.R. Paul Philip Raymond Roberts Nickolas Tang Conway Steele Rejected Ballots Total Ballots Cast Spoilt Ballots Polling Division	PARTY G.P.M. G.R.P. N.D.C. N.N.P.	VOTES 2 (102 136 (240	% Of Votes Cast 2 0.83 0 0.00 2 42.50 56.67 0 0.00
L06 (c) - School for Special Educat Number of Registered Voters NAME OF CANDIDATES Terrance A.C. Forrester Nyasha A.R. Paul Philip Raymond Roberts Nickolas Tang Conway Steele Rejected Ballots Total Ballots Cast Spoilt Ballots	PARTY G.P.M. G.R.P. N.D.C. N.N.P.	VOTES 2 (102 136 (240	% Of Votes Cast 2 0.83 0 0.00 2 42.50 56.67 0 0.00
LO6 (c) - School for Special Educate Number of Registered Voters NAME OF CANDIDATES Terrance A.C. Forrester Nyasha A.R. Paul Philip Raymond Roberts Nickolas Tang Conway Steele Rejected Ballots Total Ballots Cast Spoilt Ballots Polling Division LO6 (d) - School for Special Educate Number of Registered Voters NAME OF CANDIDATES	PARTY G.P.M. G.R.P. N.D.C. N.N.P.	VOTES 2 102 136 2 2 2	% Of Votes Cast 2
LO6 (c) - School for Special Educate Number of Registered Voters NAME OF CANDIDATES Terrance A.C. Forrester Nyasha A.R. Paul Philip Raymond Roberts Nickolas Tang Conway Steele Rejected Ballots Total Ballots Cast Spoilt Ballots Polling Division LO6 (d) - School for Special Educate Number of Registered Voters NAME OF CANDIDATES Terrance A.C. Forrester	PARTY G.P.M. G.R.P. N.D.C. N.N.P.	VOTES 2 102 136 2 240 2 354 Addendum Included VOTES	% Of Votes Cast 2
L06 (c) - School for Special Educate Number of Registered Voters NAME OF CANDIDATES Terrance A.C. Forrester Nyasha A.R. Paul Philip Raymond Roberts Nickolas Tang Conway Steele Rejected Ballots Total Ballots Cast Spoilt Ballots Polling Division L06 (d) - School for Special Educate Number of Registered Voters NAME OF CANDIDATES Terrance A.C. Forrester Nyasha A.R. Paul	PARTY G.P.M. G.R.P. N.D.C. N.N.P.	VOTES 2 102 136 2 240 2 354 Addendum Included VOTES	% Of Votes Cast 2
L06 (c) - School for Special Educat Number of Registered Voters NAME OF CANDIDATES Terrance A.C. Forrester Nyasha A.R. Paul Philip Raymond Roberts Nickolas Tang Conway Steele Rejected Ballots Total Ballots Cast Spoilt Ballots Polling Division L06 (d) - School for Special Educat Number of Registered Voters NAME OF CANDIDATES Terrance A.C. Forrester Nyasha A.R. Paul Philip Raymond Roberts	PARTY G.P.M. G.R.P. N.D.C. N.N.P.	VOTES 2 102 136 2 2 2 354 Addendum Included VOTES	% Of Votes Cast 2
L06 (c) - School for Special Educat Number of Registered Voters NAME OF CANDIDATES Terrance A.C. Forrester Nyasha A.R. Paul Philip Raymond Roberts Nickolas Tang Conway Steele Rejected Ballots Total Ballots Cast Spoilt Ballots Polling Division L06 (d) - School for Special Educat Number of Registered Voters NAME OF CANDIDATES Terrance A.C. Forrester Nyasha A.R. Paul Philip Raymond Roberts Nickolas Tang Conway Steele	PARTY G.P.M. G.R.P. N.D.C. N.N.P.	VOTES 2 102 136 2 2 2 354 Addendum Included VOTES	% Of Votes Cast 2
LO6 (c) - School for Special Educate Number of Registered Voters NAME OF CANDIDATES Terrance A.C. Forrester Nyasha A.R. Paul Philip Raymond Roberts Nickolas Tang Conway Steele Rejected Ballots Total Ballots Cast Spoilt Ballots Polling Division LO6 (d) - School for Special Educate Number of Registered Voters NAME OF CANDIDATES Terrance A.C. Forrester Nyasha A.R. Paul Philip Raymond Roberts Nickolas Tang Conway Steele Rejected Ballots	PARTY G.P.M. G.R.P. N.D.C. N.N.P.	VOTES 2 102 136 2 2 2 354 Addendum Included VOTES	% Of Votes Cast 2
L06 (c) - School for Special Educat Number of Registered Voters NAME OF CANDIDATES Terrance A.C. Forrester Nyasha A.R. Paul Philip Raymond Roberts Nickolas Tang Conway Steele Rejected Ballots Total Ballots Cast Spoilt Ballots Polling Division L06 (d) - School for Special Educat Number of Registered Voters NAME OF CANDIDATES Terrance A.C. Forrester Nyasha A.R. Paul Philip Raymond Roberts Nickolas Tang Conway Steele	PARTY G.P.M. G.R.P. N.D.C. N.N.P.	VOTES 2 102 136 2 2 2 354 Addendum Included VOTES	% Of Votes Cast 2

Polling Division LO7 (a) - Sandino Plant Number of Registered Voters NAME OF CANDIDATES Terrance A.C. Forrester Nyasha A.R. Paul Philip Raymond Roberts Nickolas Tang Conway Steele Rejected Ballots Total Ballots Cast Spoilt Ballots	PARTY G.P.M. G.R.P. N.D.C. N.N.P.	364 Addendum Included VOTES 9991300 22236	0.42 9 41.95 0 55.08 2 0.85
Polling Division L07 (b) - Sandino Plant Number of Registered Voters NAME OF CANDIDATES Terrance A.C. Forrester Nyasha A.R. Paul Philip Raymond Roberts Nickolas Tang Conway Steele Rejected Ballots Total Ballots Cast Spoilt Ballots	PARTY G.P.M. G.R.P. N.D.C. N.N.P.	364 Addendum Included VOTES 6 6 82 151 1 240	0.00 2 34.17 1 62.92 0.42
Polling Division L07 (c) - Sandino Plant Number of Registered Voters NAME OF CANDIDATES Terrance A.C. Forrester Nyasha A.R. Paul Philip Raymond Roberts Nickolas Tang Conway Steele Rejected Ballots Total Ballots Cast Spoilt Ballots	PARTY G.P.M. G.R.P. N.D.C. N.N.P.	368 Addendum Included VOTES 82 144 3 234	0.00 2 35.04 4 61.54 3 1.28
Polling Division L07 (d) - Sandino Plant Number of Registered Voters NAME OF CANDIDATES Terrance A.C. Forrester Nyasha A.R. Paul Philip Raymond Roberts Nickolas Tang Conway Steele Rejected Ballots Total Ballots Cast Spoilt Ballots	PARTY G.P.M. G.R.P. N.D.C. N.N.P.	361 Addendum Included VOTES 86 142 2 237	1 0.42 6 36.29 2 59.92 2 0.84

Polling Division L07 (e) - Sandino Plant Number of Registered Voters		366 Addendum Included	0
NAME OF CANDIDATES	PARTY	VOTES	% Of Votes Cast
Terrance A.C. Forrester	G.P.M.	1	0.43
Nyasha A.R. Paul	G.R.P.	1	0.43
Philip Raymond Roberts	N.D.C.	82	
Nickolas Tang Conway Steele	N.N.P.	147	
Rejected Ballots		0	
Total Ballots Cast		231 <i>O</i>	100.00
Spoilt Ballots		U	
Polling Division L07 (f) - Sandino Plant			
Number of Registered Voters	DADTV	364 Addendum Included	0 06) (- 4 - 5) 0
NAME OF CANDIDATES Terrance A.C. Forrester	PARTY G.P.M .	VOTES	% Of Votes Cast
Nyasha A.R. Paul	G.P.IVI. G.R.P.	11	
Philip Raymond Roberts	N.D.C.	95	
Nickolas Tang Conway Steele	N.N.P.	142	
Rejected Ballots		0	0.00
Total Ballots Cast		248	100.00
Spoilt Ballots		5	
Polling Division L08 (a) - Calliste Government Sch	ool	370 Addendum Included	0
Number of Registered Voters NAME OF CANDIDATES	PARTY	VOTES	% Of Votes Cast
Terrance A.C. Forrester	G.P.M.	0	
Nyasha A.R. Paul	G.R.P.	0	
Philip Raymond Roberts	N.D.C.	105	
NICOLOGICO TORROS OCURS CONTRA		100	
Nickolas Tang Conway Steele	N.N.P.	146	57.71
Rejected Ballots	N.N.P.		
	N.N.P.	146	0.79
Rejected Ballots	N.N.P.	146 2	0.79
Rejected Ballots Total Ballots Cast		146 2 253	0.79
Rejected Ballots Total Ballots Cast Spoilt Ballots Polling Division		146 2 253	0.79
Rejected Ballots Total Ballots Cast Spoilt Ballots Polling Division L08 (b) - Calliste Government Sch		146 2 253 <i>O</i>	0.79 100.00
Rejected Ballots Total Ballots Cast Spoilt Ballots Polling Division L08 (b) - Calliste Government Sch Number of Registered Voters NAME OF CANDIDATES Terrance A.C. Forrester	nool PARTY G.P.M .	146 2 253 <i>O</i> 328 Addendum Included	0.79 100.00 0 % Of Votes Cast
Rejected Ballots Total Ballots Cast Spoilt Ballots Polling Division L08 (b) - Calliste Government Sch Number of Registered Voters NAME OF CANDIDATES Terrance A.C. Forrester Nyasha A.R. Paul	nool PARTY G.P.M. G.R.P.	146 2 253 O 328 Addendum Included VOTES 4	0.79 100.00 0 % Of Votes Cast 1.77 0.00
Rejected Ballots Total Ballots Cast Spoilt Ballots Polling Division L08 (b) - Calliste Government Sch Number of Registered Voters NAME OF CANDIDATES Terrance A.C. Forrester Nyasha A.R. Paul Philip Raymond Roberts	PARTY G.P.M. G.R.P. N.D.C.	146 2 253 O 328 Addendum Included VOTES 4 0 94	0.79 100.00 0 % Of Votes Cast 1.77 0.00 41.59
Rejected Ballots Total Ballots Cast Spoilt Ballots Polling Division L08 (b) - Calliste Government Sch Number of Registered Voters NAME OF CANDIDATES Terrance A.C. Forrester Nyasha A.R. Paul Philip Raymond Roberts Nickolas Tang Conway Steele	nool PARTY G.P.M. G.R.P.	146 2 253 0 328 Addendum Included VOTES 4 0 94 128	0.79 100.00 0 % Of Votes Cast 1.77 0.00 41.59 56.64
Rejected Ballots Total Ballots Cast Spoilt Ballots Polling Division L08 (b) - Calliste Government Sch Number of Registered Voters NAME OF CANDIDATES Terrance A.C. Forrester Nyasha A.R. Paul Philip Raymond Roberts	PARTY G.P.M. G.R.P. N.D.C.	146 2 253 O 328 Addendum Included VOTES 4 0 94	0.79 100.00 0 % Of Votes Cast 1.77 0.00 41.59 56.64 0.00

Spoilt Ballots

0

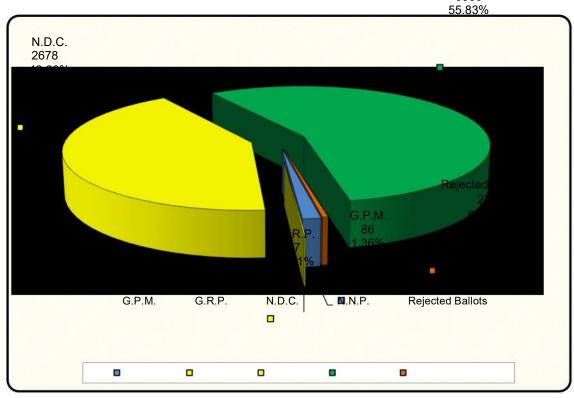
Polling Division L08 (c) - Calliste Government Sch Number of Registered Voters NAME OF CANDIDATES Terrance A.C. Forrester Nyasha A.R. Paul Philip Raymond Roberts Nickolas Tang Conway Steele Rejected Ballots Total Ballots Cast Spoilt Ballots	PARTY G.P.M. G.R.P. N.D.C. N.N.P.	386 Addendum Included VOTES (107 155 (263	0 0.00 7 40.68 5 58.94 0 0.00
Polling Division L08 (d) - Calliste Government Sch Number of Registered Voters NAME OF CANDIDATES Terrance A.C. Forrester Nyasha A.R. Paul Philip Raymond Roberts Nickolas Tang Conway Steele Rejected Ballots Total Ballots Cast Spoilt Ballots	PARTY G.P.M. G.R.P. N.D.C. N.N.P.	354 Addendum Included VOTES 98 138 0 246	3 40.83 57.50 0 0.00
Polling Division L08 (e) - Calliste Government School Number of Registered Voters NAME OF CANDIDATES Terrance A.C. Forrester Nyasha A.R. Paul Philip Raymond Roberts Nickolas Tang Conway Steele Rejected Ballots Total Ballots Cast Spoilt Ballots	PARTY G.P.M. G.R.P. N.D.C. N.N.P.	342 Addendum Included VOTES 2 9 138 0 239	0.00 9 41.42 57.74 0 0.00
Polling Division L08 (F) - Calliste Government School Number of Registered Voters NAME OF CANDIDATES Terrance A.C. Forrester Nyasha A.R. Paul Philip Raymond Roberts Nickolas Tang Conway Steele Rejected Ballots Total Ballots Cast Spoilt Ballots	PARTY G.P.M. G.R.P. N.D.C. N.N.P.	285 Addendum Included VOTES 2 0 88 109 191	0.00 5 43.15 55.33 0.51

Constituency of Saint George South [L]

Polling Divisions L01 - L08		Police	Included	63
Number of Registered Voters		9464 Adder	ndum Included	0
NAME OF CANDIDATES	PARTY		VOTES	% Of Votes Cast
Terrance A.C. Forrester	G.P.M.		86	1.36
Nyasha A.R. Paul	G.R.P.		7	0.11
Philip Raymond Roberts	N.D.C.		2678	42.28
Nickolas Tang Conway Steele	N.N.P.		3536	55.83
	Rejected Ballots		27	0.43
Total Ballots Cast			6334	100.00
Spoilt Ballots		22		

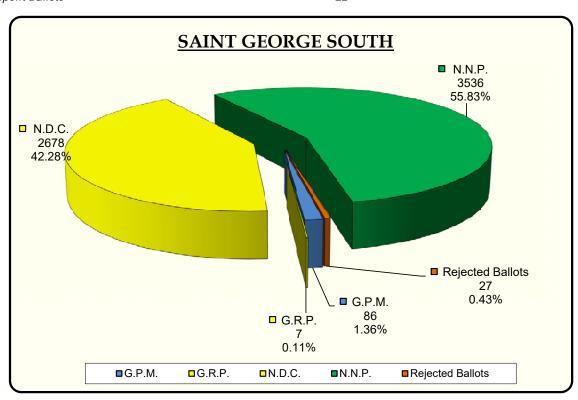
SAINT GEORGE SOUTH

N.N.P. 3536 55.83%



Constituency of Saint George South [L]

Polling Divisions L01 - L08	Police Included			63
Number of Registered Voters		9464 Adde	ndum Included	0
NAME OF CANDIDATES	PARTY		VOTES	% Of Votes Cast
Terrance A.C. Forrester	G.P.M.		86	1.36
Nyasha A.R. Paul	G.R.P.		7	0.11
Philip Raymond Roberts	N.D.C.		2678	42.28
Nickolas Tang Conway Steele	N.N.P.		3536	55.83
	Rejected Ballots		27	0.43
Total Ballots Cast			6334	100.00
Spoilt Ballots		22		



Constituency of Saint John [M]

Polling Division M01 (a) - St. John's Anglican School Number of Registered Voters NAME OF CANDIDATES Alvin Martin Da Breo George Anthony Edward Vincent Rejected Ballots Total Ballots Cast Spoilt Ballots	PARTY N.N.P. N.D.C.	Police Included 309 Addendum Included VOTES 124 109 0 233	61 0 % Of Votes Cast 53.22 46.78 0.00 100.00
Polling Division M01 (b) - St. John's Anglican School Number of Registered Voters NAME OF CANDIDATES Alvin Martin Da Breo George Anthony Edward Vincent Rejected Ballots Total Ballots Cast Total Ballots Cast Spoilt Ballots	PARTY N.N.P. N.D.C.	266 Addendum Included VOTES 92 104 0 196	0 % Of Votes Cast 46.94 53.06 0.00 100.00
Polling Division M02 (a) - St. John's R.C. School - Pre- Number of Registered Voters NAME OF CANDIDATES Alvin Martin Da Breo George Anthony Edward Vincent Rejected Ballots Total Ballots Cast Spoilt Ballots	School Departme PARTY N.N.P. N.D.C.	ent 283 Addendum Included VOTES 111 82 2 195	0 % Of Votes Cast 56.92 42.05 1.03 100.00

Polling Division M02 (b) - St. John's R.C. School - Pre- Number of Registered Voters NAME OF CANDIDATES Alvin Martin Da Breo George Anthony Edward Vincent Rejected Ballots Total Ballots Cast Spoilt Ballots	School Departmer PARTY N.N.P. N.D.C.	at 285 Addendum Included VOTES 99 97 1 1	0 % Of Votes Cast 50.25 49.24 0.51 100.00
Polling Division M02 (c) - St. John's R.C. School - Pre- Number of Registered Voters NAME OF CANDIDATES Alvin Martin Da Breo George Anthony Edward Vincent Rejected Ballots Total Ballots Cast Spoilt Ballots	School Departmen PARTY N.N.P. N.D.C.	275 Addendum Included VOTES 103 95 5 203	0 % Of Votes Cast 50.74 46.80 2.46 100.00
Polling Division M03 (a) - Gouyave Methodist Church Number of Registered Voters NAME OF CANDIDATES Alvin Martin Da Breo George Anthony Edward Vincent Rejected Ballots Total Ballots Cast Spoilt Ballots	PARTY N.N.P. N.D.C.	316 Addendum Included VOTES 144 94 1 239	0 % Of Votes Cast 60.25 39.33 0.42 100.00
Polling Division M03 (b) - Gouyave Methodist Church Number of Registered Voters NAME OF CANDIDATES Alvin Martin Da Breo George Anthony Edward Vincent Rejected Ballots Total Ballots Cast Spoilt Ballots	PARTY N.N.P. N.D.C.	314 Addendum Included VOTES 131 99 0 230	0 % Of Votes Cast 56.96 43.04 0.00 100.00

Polling Division M04 (a) - Grand Roy Government Schoo Number of Registered Voters NAME OF CANDIDATES Alvin Martin Da Breo George Anthony Edward Vincent Rejected Ballots Total Ballots Cast Spoilt Ballots	PARTY N.N.P. N.D.C.	346 Addendum Included VOTES 137 112 4 253	0 % Of Votes Cast 54.15 44.27 1.58 100.00
Polling Division M04 (b) - Grand Roy Government School Number of Registered Voters NAME OF CANDIDATES Alvin Martin Da Breo George Anthony Edward Vincent Rejected Ballots Total Ballots Cast Spoilt Ballots	PARTY N.N.P. N.D.C.	348 Addendum Included VOTES 158 95 4 257	0 % Of Votes Cast 61.48 36.96 1.56 100.00
Polling Division M04 (c) - Grand Roy Government Scho Number of Registered Voters NAME OF CANDIDATES Alvin Martin Da Breo George Anthony Edward Vincent Rejected Ballots Total Ballots Cast Spoilt Ballots	ol PARTY N.N.P. N.D.C.	331 Addendum Included VOTES 130 95 7 232	0 % Of Votes Cast 56.03 40.95 3.02 100.00
Polling Division M05 (a) - Concord Government Schoo Number of Registered Voters NAME OF CANDIDATES Alvin Martin Da Breo George Anthony Edward Vincent Rejected Ballots Total Ballots Cast Spoilt Ballots	PARTY N.N.P. N.D.C.	299 Addendum Included VOTES 155 63 1 219	0 % Of Votes Cast 70.78 28.77 0.46 100.00

Polling Division M05 (b) - Concord Government School Number of Registered Voters NAME OF CANDIDATES Alvin Martin Da Breo George Anthony Edward Vincent Rejected Ballots Total Ballots Cast Spoilt Ballots	PARTY N.N.P. N.D.C.	294 Addendum Included VOTES 162 66 2 230	0 % Of Votes Cast 70.43 28.70 0.87 100.00
Polling Division M05 (c) - Concord Government School Number of Registered Voters NAME OF CANDIDATES Alvin Martin Da Breo George Anthony Edward Vincent Rejected Ballots Total Ballots Cast Spoilt Ballots	PARTY N.N.P. N.D.C.	297 Addendum Included VOTES 150 57 1 208	0 % Of Votes Cast 72.12 27.40 0.48 100.00
Polling Division M06 - Florida Medical Station Number of Registered Voters NAME OF CANDIDATES Alvin Martin Da Breo George Anthony Edward Vincent Rejected Ballots Total Ballots Cast Spoilt Ballots	PARTY N.N.P. N.D.C.	235 Addendum Included VOTES 126 51 3 180	0 % Of Votes Cast 70.00 28.33 1.67 100.00
Polling Division M07 (a) - Cocoa Grove Community Centr Number of Registered Voters NAME OF CANDIDATES Alvin Martin Da Breo George Anthony Edward Vincent Rejected Ballots Total Ballots Cast Spoilt Ballots	PARTY N.N.P. N.D.C.	277 Addendum Included VOTES 119 83 0 202	0 % Of Votes Cast 58.91 41.09 0.00 100.00

Polling Division M07 (b) - Cocoa Grove Community Centr Number of Registered Voters NAME OF CANDIDATES Alvin Martin Da Breo George Anthony Edward Vincent Rejected Ballots Total Ballots Cast Spoilt Ballots	PARTY N.N.P. N.D.C.	292 Addendum Included VOTES 106 96 0 202	0 % Of Votes Cast 52.48 47.52 0.00 100.00
Polling Division M07 (c) - Cocoa Grove Community Centr Number of Registered Voters NAME OF CANDIDATES Alvin Martin Da Breo George Anthony Edward Vincent Rejected Ballots Total Ballots Cast Spoilt Ballots	e PARTY N.N.P. N.D.C.	279 Addendum Included VOTES 96 100 2 198	0 % Of Votes Cast 48.48 50.51 1.01 100.00
Polling Division M08 (a) - Mt. Nesbit Community Centre Number of Registered Voters NAME OF CANDIDATES Alvin Martin Da Breo George Anthony Edward Vincent Rejected Ballots Total Ballots Cast Spoilt Ballots	PARTY N.N.P. N.D.C.	298 Addendum Included VOTES 120 95 1 216	0 % Of Votes Cast 55.56 43.98 0.46 100.00
Polling Division M08 (b) - Mt. Nesbit Community Centre Number of Registered Voters NAME OF CANDIDATES Alvin Martin Da Breo George Anthony Edward Vincent Rejected Ballots Total Ballots Cast Spoilt Ballots	PARTY N.N.P. N.D.C.	295 Addendum Included VOTES 114 105 2 221	0 % Of Votes Cast 51.58 47.51 0.90 100.00

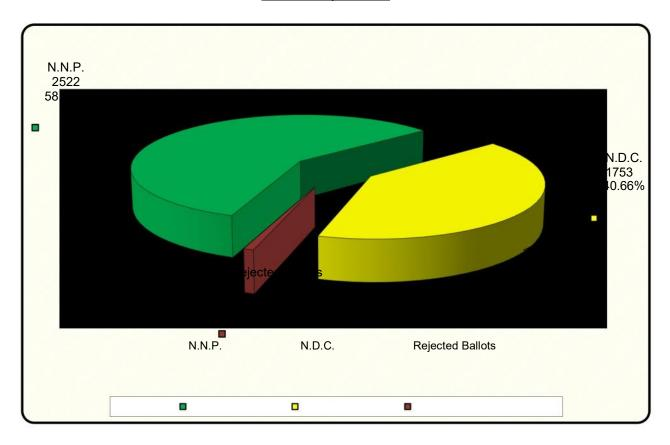
Polling Division

MO9 - Clozier Community Centre				
Number of Registered Voters		257 Adde	ndum Included	0
NAME OF CANDIDATES	PARTY		VOTES	% Of Votes Cast
Alvin Martin Da Breo	N.N.P.		145	72.50
George Anthony Edward Vincent	N.D.C.		55	27.50
Rejected Ballots			0	0.00
Total Ballots Cast			200	100.00
Spoilt Ballots		0		

Constituency of Saint John [M]


Polling Divisions M01 - M09		Police	Included	61
Number of Registered Voters		5896 Adden	dum Included	0
NAME OF CANDIDATES	PARTY	,	VOTES	% Of Votes Cast
Alvin Martin Da Breo	N.N.P.		2522	58.50
George Anthony Edward Vincent	N.D.C.		1753	40.66
	Rejected Ballots		36	0.84
Total Ballots Cast	-		4311	100.00
Spoilt Ballots		18		

SAINT JOHN



Constituency of Saint George South [L]

Polling Divisions L01 - L08		Police	Included	63
Number of Registered Voters		9464 Adde	ndum Included	0
NAME OF CANDIDATES	PARTY		VOTES	% Of Votes Cast
Terrance A.C. Forrester	G.P.M.		86	1.36
Nyasha A.R. Paul	G.R.P.		7	0.11
Philip Raymond Roberts	N.D.C.		2678	42.28
Nickolas Tang Conway Steele	N.N.P.		3536	55.83
	Rejected Ballots		27	0.43
Total Ballots Cast			6334	100.00
Spoilt Ballots		22		

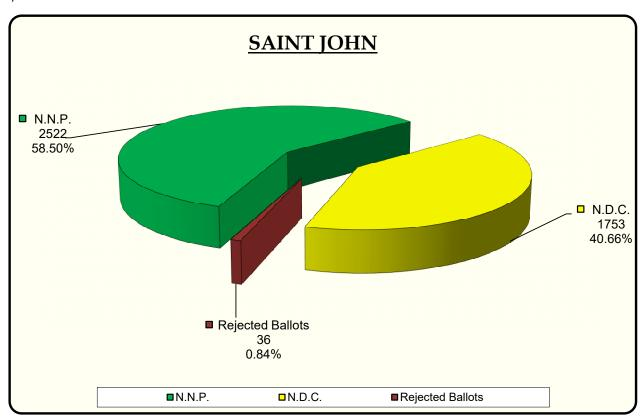


Polling Division

M09 - Clozier Community Centre			
Number of Registered Voters		257 Addendum Included	0
NAME OF CANDIDATES	PARTY	VOTES	% Of Votes Cast
Alvin Martin Da Breo	N.N.P.	145	72.50
George Anthony Edward Vincent	N.D.C.	55	27.50
Rejected Ballots		0	0.00
Total Ballots Cast		200	100.00
Spoilt Ballots		0	

Constituency of Saint John [M]

Polling Divisions M01 - M09		Police Included	61
Number of Registered Voters		5896 Addendum Included	0
NAME OF CANDIDATES	PARTY	VOTES	% Of Votes Cast
Alvin Martin Da Breo	N.N.P.	2522	58.50
George Anthony Edward Vincent	N.D.C.	1753	40.66
	Rejected Ballots	36	0.84
Total Ballots Cast		4311	100.00
Spoilt Ballots		18	



Constituency of Saint Mark [N]

Polling Station N01 - Maran Community Centre Number of Registered Voters NAME OF CANDIDATES Clarice Modeste-Curwen Jerome Augustine Thomas Rejected Ballots Total Ballots Cast Spoilt Ballots	N.N.P. N.D.C.	PARTY	273 Adder	ndum Included VOTES 145 51 1	0 % Of Votes Cast 73.60 25.89 0.51 100.00
Polling Station NO2 (a) - Victoria Pre Primary S Number of Registered Voters NAME OF CANDIDATES Clarice Modeste-Curwen Jerome Augustine Thomas Rejected Ballots Total Ballots Cast Spoilt Ballots	chool N.N.P. N.D.C.	PARTY	288 Adder	ndum Included VOTES 136 62 0 198	0 % Of Votes Cast 68.69 31.31 0.00 100.00
Polling Station NO2 (b) - Victoria Pre Primary S Number of Registered Voters NAME OF CANDIDATES Clarice Modeste-Curwen Jerome Augustine Thomas Rejected Ballots Total Ballots Cast Spoilt Ballots	chool N.N.P. N.D.C.	PARTY	287 Adder	ndum Included VOTES 136 68 3 207	0 % Of Votes Cast 65.70 32.85 1.45 100.00

Polling Station NO2 (c) - Victoria Pre Primary Sch Number of Registered Voters NAME OF CANDIDATES Clarice Modeste-Curwen Jerome Augustine Thomas Rejected Ballots Total Ballots Cast Spoilt Ballots	nool N.N.P. N.D.C.	285 Addendum Included VOTES 146 64 2 212	0 % Of Votes Cast 68.87 30.19 0.94 100.00
Polling Station NO3 (a) - Victoria Hotel Number of Registered Voters NAME OF CANDIDATES Clarice Modeste-Curwen Jerome Augustine Thomas Rejected Ballots Total Ballots Cast Spoilt Ballots	N.N.P. N.D.C.	Police Included 305 Addendum Included VOTES 160 55 2 217	
Polling Station NO3 (b) - Victoria Hotel Number of Registered Voters NAME OF CANDIDATES Clarice Modeste-Curwen Jerome Augustine Thomas Rejected Ballots Total Ballots Cast Spoilt Ballots	N.N.P. N.D.C.	269 Addendum Included VOTES 114 70 0 184	0 % Of Votes Cast 61.96 38.04 0.00 100.00
Polling Station NO4 (a) - St. Mark's Secondary S Number of Registered Voters NAME OF CANDIDATES Clarice Modeste-Curwen Jerome Augustine Thomas Rejected Ballots Total Ballots Cast Spoilt Ballots	School N.N.P. N.D.C.	253 Addendum Included VOTES 135 38 0 173	21.97

Polling Station NO4 (b) - St. Mark's Secondary Sch Number of Registered Voters NAME OF CANDIDATES Clarice Modeste-Curwen Jerome Augustine Thomas Rejected Ballots Total Ballots Cast Spoilt Ballots	PARTY N.N.P. N.D.C.	266 Addendum Included VOTES 132 50 0 182	27.47
Polling Station NO4 (c) - St. Mark's Secondary Sch Number of Registered Voters NAME OF CANDIDATES Clarice Modeste-Curwen Jerome Augustine Thomas Rejected Ballots Total Ballots Cast Spoilt Ballots	ool PARTY N.N.P. N.D.C.	269 Addendum Included VOTES 130 41 2 173	23.70 1.16
Polling Station N05 (a) - Mrs. De Allie's Residence Number of Registered Voters NAME OF CANDIDATES Clarice Modeste-Curwen Jerome Augustine Thomas Rejected Ballots Total Ballots Cast Spoilt Ballots	PARTY PARTY N.N.P. N.D.C.	275 Addendum Included VOTES 145 51 0 196	26.02 0.00
Polling Station N05 (b) - Mrs. De Allie's Residence Number of Registered Voters NAME OF CANDIDATES Clarice Modeste-Curwen Jerome Augustine Thomas Rejected Ballots Total Ballots Cast Spoilt Ballots	e, Duquesnse PARTY N.N.P. N.D.C.	273 Addendum Included VOTES 147 42 0 189	22.22

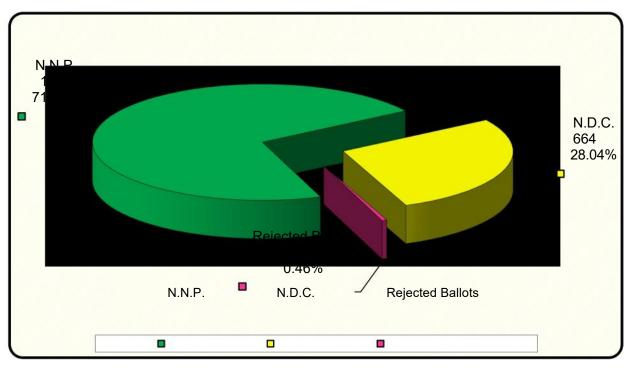
Polling Station

N06 - Samaritan Presbyterian Scho	ool			
Number of Registered Voters		339 Adde	ndum Included	0
NAME OF CANDIDATES	PARTY		VOTES	% Of Votes Cast
Clarice Modeste-Curwen	N.N.P.		167	69.58
Jerome Augustine Thomas	N.D.C.		72	30.00
Rejected Ballots			1	0.42
Total Ballots Cast			240	100.00
Spoilt Ballots		2		

Constituency of Saint Mark [N]

Polling Station NO1 - NO6		Police	Included	37
Number of Registered Voters		3382 Adder	ndum Included	0
NAME OF CANDIDATES	PARTY		VOTES	% Of Votes Cast
Clarice Modeste-Curwen	N.N.P.		1693	71.49
Jerome Augustine Thomas	N.D.C.		664	28.04
	Rejected Ballots		11	0.46
Total Ballots Cast			2368	100.00
Spoilt Ballots		6		

SAINT MARK




Polling Division

M09 - Clozier Community Centre			
Number of Registered Voters		257 Addendum Included	0
NAME OF CANDIDATES	PARTY	VOTES	% Of Votes Cast
Alvin Martin Da Breo	N.N.P.	145	72.50
George Anthony Edward Vincent	N.D.C.	55	27.50
Rejected Ballots		0	0.00
Total Ballots Cast		200	100.00
Spoilt Ballots		0	

Constituency of Saint John [M]

Polling Divisions M01 - M09		Police Included	61
Number of Registered Voters		5896 Addendum Included	0
NAME OF CANDIDATES	PARTY	VOTES	% Of Votes Cast
Alvin Martin Da Breo	N.N.P.	2522	58.50
George Anthony Edward Vincent	N.D.C.	1753	40.66
	Rejected Ballots	36	0.84
Total Ballots Cast		4311	100.00
Spoilt Ballots		18	

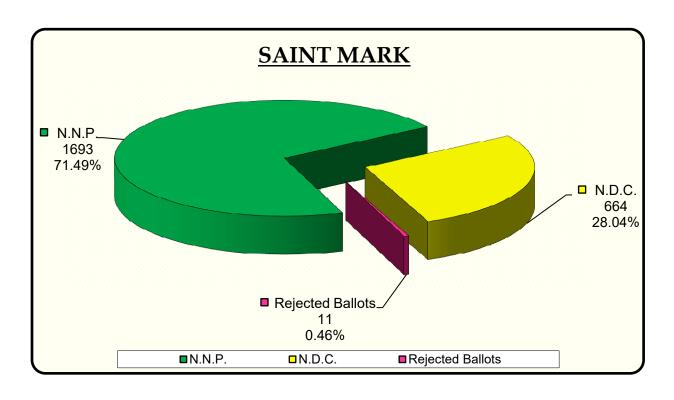


Polling Station

N06 - Samaritan Presbyterian Scho	ool			
Number of Registered Voters		339 Adde	ndum Included	0
NAME OF CANDIDATES	PARTY		VOTES	% Of Votes Cast
Clarice Modeste-Curwen	N.N.P.		167	69.58
Jerome Augustine Thomas	N.D.C.		72	30.00
Rejected Ballots			1	0.42
Total Ballots Cast			240	100.00
Spoilt Ballots		2		

Constituency of Saint Mark [N]

Polling Station NO1 - NO6		Police Includ	led	37
Number of Registered Voters		3382 Addendum li	ncluded	0
NAME OF CANDIDATES	PARTY	VOT	ES	% Of Votes Cast
Clarice Modeste-Curwen	N.N.P.		1693	71.49
Jerome Augustine Thomas	N.D.C.		664	28.04
	Rejected Ballots		11	0.46
Total Ballots Cast			2368	100.00
Spoilt Ballots		6		



Constituency of Saint Patrick East [P]

Spoilt Ballots

Polling Station P01 - Hermitage Government S Number of Registered Voters	chool	380 Addendum Included	0
NAME OF CANDIDATES	PARTY	VOTES	% Of Votes Cast
Cecilia Ann John	N.D.C.	163	51.91
Pamela Moses	N.N.P.	151	48.09
Oral James Roberts	G.R.P.	0	0.00
Rejected Ballots		0	0.00
Total Ballots Cast		314	100.00
Spoilt Ballots		0	
Polling Station P02 - Mt. Rose S.D.A. School Number of Registered Voters NAME OF CANDIDATES Cecilia Ann John Pamela Moses Oral James Roberts Rejected Ballots Total Ballots Cast Spoilt Ballots	PARTY N.D.C. N.N.P. G.R.P.	418 Addendum Included VOTES 182 144 2 3 331	0 % Of Votes Cast 54.98 43.50 0.60 0.91 100.00
Polling Station P03 (a) - Mt. Rose S.D.A. School Number of Registered Voters	l	339 Addendum Included	0
NAME OF CANDIDATES	PARTY	VOTES	% Of Votes Cast
Cecilia Ann John	N.D.C.	70	26.92
Pamela Moses	N.N.P.	182	70.00
Oral James Roberts	G.R.P.	4	1.54
Rejected Ballots		4	1.54
Total Ballots Cast		260	100.00

1

Polling Station P03 (b) - River Sallee Government Number of Registered Voters NAME OF CANDIDATES Cecilia Ann John Pamela Moses Oral James Roberts Rejected Ballots Total Ballots Cast Spoilt Ballots	PARTY N.D.C. N.N.P. G.R.P.	325 Addendum Included VOTES 80 184 4 1 269	0 % Of Votes Cast 29.74 68.40 1.49 0.37 100.00
Polling Station P03 (c) - River Sallee Government Number of Registered Voters NAME OF CANDIDATES Cecilia Ann John Pamela Moses Oral James Roberts Rejected Ballots Total Ballots Cast Spoilt Ballots	PARTY N.D.C. N.N.P. G.R.P.	331 Addendum Included VOTES 97 153 2 0 252	0 % Of Votes Cast 38.49 60.71 0.79 0.00 100.00
Polling Station P04 - New Testament Church, Number of Registered Voters NAME OF CANDIDATES Cecilia Ann John Pamela Moses Oral James Roberts Rejected Ballots Total Ballots Cast Spoilt Ballots	Norne Fendue PARTY N.D.C. N.N.P. G.R.P.	362 Addendum Included VOTES 112 139 2 0 253	0 % Of Votes Cast 44.27 54.94 0.79 0.00 100.00
Polling Station P05 (a) - St. Ann's Pre Primary Rumber of Registered Voters NAME OF CANDIDATES Cecilia Ann John Pamela Moses Oral James Roberts Rejected Ballots Total Ballots Cast	School PARTY N.D.C. N.N.P. G.R.P.	393 Addendum Included VOTES 120 190 0 0 310	0 % Of Votes Cast 38.71 61.29 0.00 0.00 100.00

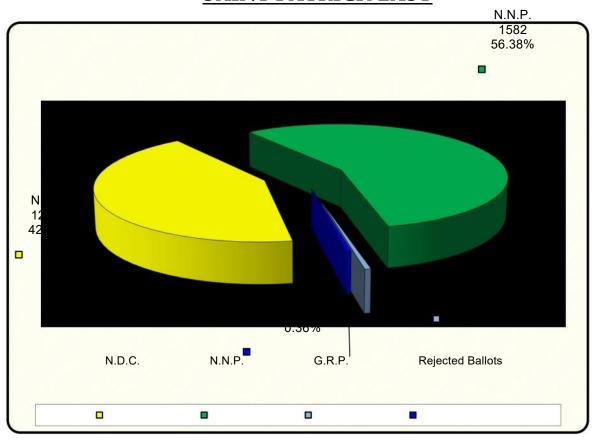
Spoilt Ballots

Polling Station					
P05 (b) - St. Ann's Pre Primary	School				
Number of Registered Voters			385 Addendum Includ	led	0
NAME OF CANDIDATES		PARTY	VOTES		% Of Votes Cast
Cecilia Ann John	N.D.C.			120	40.54
Pamela Moses	N.N.P.			174	58.78
Oral James Roberts	G.R.P.			0	0.00
Rejected Ballots				2	0.68
Total Ballots Cast				296	100.00
Spoilt Ballots			0		
Dolling Station					
Polling Station P06 (a) - St. Patrick's Anglica	an School		Police Included		48
Number of Registered Voters	311 3011001		357 Addendum Includ	lad	40
NAME OF CANDIDATES		PARTY	VOTES		% Of Votes Cast
Cecilia Ann John	N.D.C.		10.20	120	44.61
Pamela Moses	N.N.P.			149	55.39
Oral James Roberts	G.R.P.			0	0.00
Rejected Ballots				0	0.00
Total Ballots Cast				269	100.00
Spoilt Ballots			0		
Polling Station					
P06 (b) - St. Patrick's Anglica	an School				
Number of Registered Voters	,	D 4 D T \ /	319 Addendum Includ		0
NAME OF CANDIDATES		PARTY	VOTES		% Of Votes Cast
Cecilia Ann John	N.D.C.			136	53.97
Pamela Moses	N.N.P.			116	46 03

Constituency of Saint Patrick East [P]

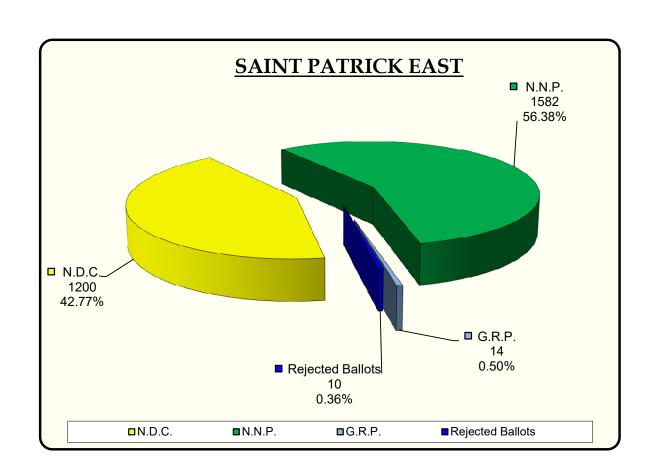
Polling Stations P01 - P06		Police Included	48
Number of Registered Voters		3609 Addendum Included	0
NAME OF CANDIDATES	PARTY	VOTES	% Of Votes Cast
Cecilia Ann John	N.D.C.	1200	42.77
Pamela Moses	N.N.P.	1582	56.38
Oral James Roberts	G.R.P.	14	0.50
	Rejected Ballots	10	0.36
Total Ballots Cast		2806	100.00
Spoilt Ballots		4	

SAINT PATRICK EAST



Constituency of Saint Patrick East [P]

Polling Stations P01 - P06		Police Included	48
Number of Registered Voters		3609 Addendum Included	0
NAME OF CANDIDATES	PARTY	VOTES	% Of Votes Cast
Cecilia Ann John	N.D.C.	1200	42.77
Pamela Moses	N.N.P.	1582	56.38
Oral James Roberts	G.R.P.	14	0.50
	Rejected Ballots	10	0.36
Total Ballots Cast		2806	100.00
Spoilt Ballots		4	



Constituency of Saint Patrick West [R]

Spoilt Ballots

Polling Station R01 - Hermitage Medical Station Number of Registered Voters	1	Police Included 463 Addendum Included	69 0
NAME OF CANDIDATES	PARTY	VOTES	% Of Votes Cast
Joseph Andall	N.D.C.	140	37.84
Anthony Boatswain	N.N.P.	229	61.89
Rejected Ballots		1	0.27
Total Ballots Cast		370	100.00
Spoilt Ballots		0	
Polling Station			
RO2 (a) - Mt. Rich Pre Primary S	School		
Number of Registered Voters	54577	253 Addendum Included	0
NAME OF CANDIDATES	PARTY	VOTES	% Of Votes Cast
Joseph Andall	N.D.C.	96	46.83
Anthony Boatswain	N.N.P.	109	53.17
Rejected Ballots		0	0.00
Total Ballots Cast		205	100.00
Spoilt Ballots		1	
Polling Station			
RO2 (b) - Mt. Rich Pre Primary S	School		
Number of Registered Voters		257 Addendum Included	0
NAME OF CANDIDATES	PARTY	VOTES	% Of Votes Cast
Joseph Andall	N.D.C.	94	43.93
Anthony Boatswain	N.N.P.	118	55.14
Rejected Ballots		2	0.93
Total Ballots Cast		214	100.00

1

Polling Station RO3 (a) - TAMCC, St. Patrick's C Number of Registered Voters NAME OF CANDIDATES Joseph Andall Anthony Boatswain Rejected Ballots Total Ballots Cast Spoilt Ballots	Campus PARTY N.D.C. N.N.P.	372 Addendum Included VOTES 135 141 1 277	0 % Of Votes Cast 48.74 50.90 0.36 100.00
Polling Station RO3 (b) - TAMCC, St. Patrick's Number of Registered Voters NAME OF CANDIDATES Joseph Andall Anthony Boatswain Rejected Ballots Total Ballots Cast Spoilt Ballots	Campus PARTY N.D.C. N.N.P.	368 Addendum Included VOTES 137 118 2 257	0 % Of Votes Cast 53.31 45.91 0.78 100.00
Polling Station RO4 - St. Patrick's R. C. School Number of Registered Voters NAME OF CANDIDATES Joseph Andall Anthony Boatswain Rejected Ballots Total Ballots Cast Spoilt Ballots	PARTY N.D.C. N.N.P.	264 Addendum Included VOTES 105 75 0 180	0 % Of Votes Cast 58.33 41.67 0.00 100.00
Polling Station RO5 (a) - Mac Donald College Number of Registered Voters NAME OF CANDIDATES Joseph Andall Anthony Boatswain Rejected Ballots Total Ballots Cast Spoilt Ballots	PARTY N.D.C. N.N.P.	269 Addendum Included VOTES 74 131 0 205	0 % Of Votes Cast 36.10 63.90 0.00 100.00

Polling Station RO5 (b) - Mac Donald College Number of Registered Voters NAME OF CANDIDATES Joseph Andall Anthony Boatswain Rejected Ballots Total Ballots Cast Spoilt Ballots	PARTY N.D.C. N.N.P.	273 Addendum Included VOTES 80 120 0 200	0 % Of Votes Cast 40.00 60.00 0.00 100.00
Polling Station RO6 (a) - Fond Community Cent Number of Registered Voters NAME OF CANDIDATES Joseph Andall Anthony Boatswain Rejected Ballots Total Ballots Cast Spoilt Ballots	re PARTY N.D.C. N.N.P.	301 Addendum Included VOTES 102 136 0 238	0 % Of Votes Cast 42.86 57.14 0.00 100.00
Polling Station RO6 (b) - Fond Community Cent Number of Registered Voters NAME OF CANDIDATES Joseph Andall Anthony Boatswain Rejected Ballots Total Ballots Cast Spoilt Ballots	re PARTY N.D.C. N.N.P.	305 Addendum Included VOTES 104 127 4 235	0 % Of Votes Cast 44.26 54.04 1.70 100.00
Polling Station			

Polling	Station
----------------	---------

RO7 - IVII. Alexander Pentecosta	ii Church, Prospect		
Number of Registered Voters	27	6 Addendum Included	0
NAME OF CANDIDATES	PARTY	VOTES	% Of Votes Cast
Joseph Andall	N.D.C.	81	37.85
Anthony Boatswain	N.N.P.	132	61.68
Rejected Ballots		1	0.47
Total Ballots Cast		214	100.00
Spoilt Ballots		0	

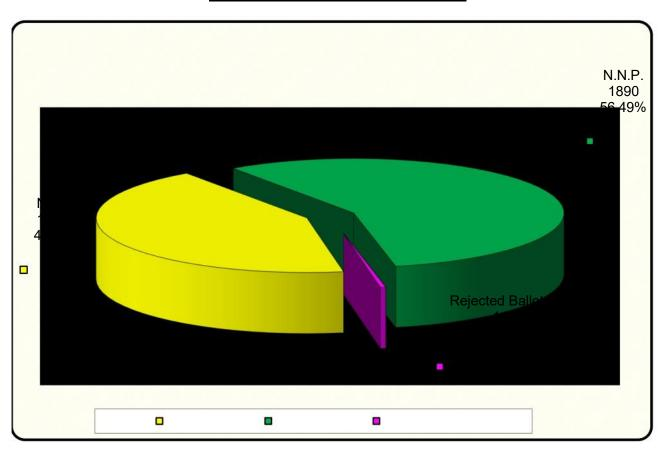
DΩ	lling	Sta	tion
PO	HHH	Sta	uon

Polling Station RO8 (a) - Chantimelle R. C. Schol Number of Registered Voters NAME OF CANDIDATES Joseph Andall Anthony Boatswain Rejected Ballots Total Ballots Cast Spoilt Ballots	PARTY N.D.C. N.N.P.	317 Addendum Included VOTES 107 152 2 261	0 % Of Votes Cast 41.00 58.24 0.77 100.00
Polling Station RO8 (b) - Chantimelle R. C. Schol Number of Registered Voters NAME OF CANDIDATES Joseph Andall Anthony Boatswain Rejected Ballots Total Ballots Cast Spoilt Ballots	PARTY N.D.C. N.N.P.	315 Addendum Included VOTES 76 173 1 250	0 % Of Votes Cast 30.40 69.20 0.40 100.00
Polling Station RO9 - Presbyterian Church Hall, Number of Registered Voters NAME OF CANDIDATES Joseph Andall Anthony Boatswain Rejected Ballots Total Ballots Cast	Samaritan PARTY N.D.C. N.N.P.	287 Addendum Included VOTES 111 129 0 240	0 % Of Votes Cast 46.25 53.75 0.00 100.00

Constituency of Saint Patrick West [R]

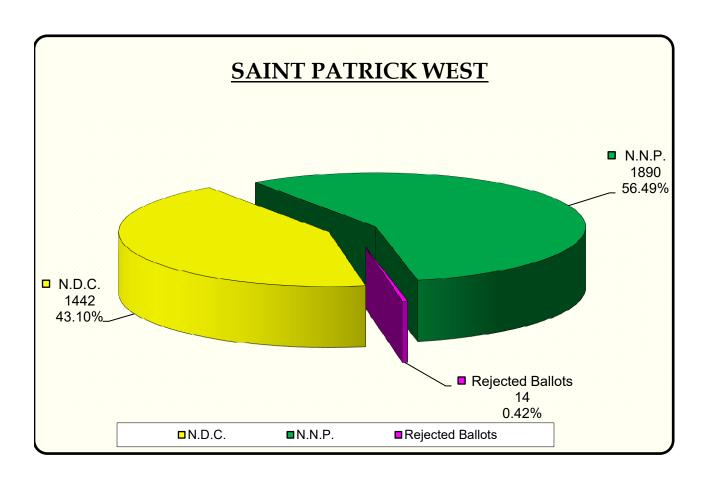
Polling Station R01 - R09	1	Police Included	69
Number of Registered Voters	4320 /	Addendum Included	0
NAME OF CANDIDATES	PARTY	VOTES	% Of Votes Cast
Joseph Andall	N.D.C.	1442	43.10
Anthony Boatswain	N.N.P.	1890	56.49
-	Rejected Ballots	14	0.42
Total Ballots Cast	•	3346	100.00
Spoilt Ballots	8		

SAINT PATRICK WEST



Constituency of Saint Patrick West [R]

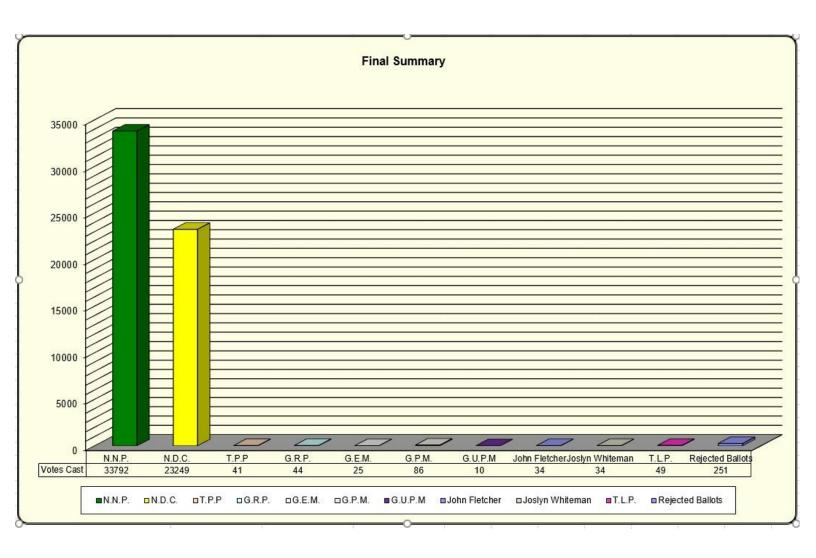
Polling Station R01 - R09 Number of Registered Voters	4220	69	
· ·		Addendum Included	0
NAME OF CANDIDATES	PARTY	VOTES	% Of Votes Cast
Joseph Andall	N.D.C.	1442	43.10
Anthony Boatswain	N.N.P.	1890	56.49
	Rejected Ballots	14	0.42
Total Ballots Cast		3346	100.00
Spoilt Ballots	8		



GRENADA GENERAL ELECTIONS 2018

FINAL SUMMARY

PARTY	Votes Cast	% Of Votes Cast	% Of Votes Registered		
N.N.P.	33792	58.65	43.16		
N.D.C.	23249	40.35	29.69		
T.P.P	41	0.07	0.05		
G.R.P.	44	0.08	0.06		
G.E.M.	25	0.04	0.03		
G.P.M.	86	0.15	0.11		
G.U.P.M	10	0.02	0.01		
John Fletcher	34	0.06	0.04		
Joslyn Whiteman	34	0.06	0.04		
T.L.P.	49	0.09	0.06		
Rejected Ballots	251	0.44	0.32		
Total	57615	100.00	73.59		
Number of Voters As Per List Dated 20th February 2018 (Addendum Included)					
TOTAL NUMBER OF REGISTERED	VOTERS		78295		



Acknowledgement

Elections 2018 was challenging and rewarding. The many changes that were taken on board with a view to improving the operations of the Electoral Office paid great dividends.

At no time were the Returning Officers and office staff doubtful that the task was achievable. Our Systems Administrator (Mr. Michael Millette) must be given high commendations for his innovation, dedication and going beyond the call of duty to ensure that everything was done to high standards and on time, in all areas. Our Senior Administrative Officer, Administrative Officer, Civic and Voter Registration Officer, Clerks, Assistant Supervisors and everyone at the office who ensured that everything went as planned must be complimented. The maintenance of a professional approach and commitment helped to make it happen. They were the driving force behind our achievement.

Our police officers under the command of Deputy Commissioner, Edvin Martin were there to assist at every step of the way. Thanks for that great partnership that ensured the integrity of the process. We applied the approach taken to serving and protecting. It couldn't be done without this high level of support.

The staff at the Government Printery, thanks for tolerating us and helping us to be ready in a timely manner. They did a great job.

To our election clerks, assistant registration officers, returning officers, presiding officers, poll clerks, marshals, media personnel, chauffeur and supporting staff, I thank you.

To all stakeholders, thank you once again for this opportunity to learn and share with you. The knowledge gained will be used to improve future elections. It is indeed a pleasure serving in this capacity – humbling and rewarding.

I believe that when the electorate believes that elections have been free and fair, they can be a powerful catalyst for better governance, greater security and human development.

Let us make democracy work. Let us be a nation of participants and not simply observers.

Looking forward to increasing inputs as together we strengthen our democracy, achieve and advance as one people with God as our guide.

Alex Philip (Mr.)

SUPERVISOR OF ELECTIONS (AG)

Appendix A

Returning Officers, Office Locations and Telephone Numbers

RETURNING OFFICERS, OFFICE LOCATIONS AND TELEPHONE NUMBERS					
CONSTITUENCY	RETURNING OFFICERS	OFFICE LOCATIONS	TEL NOS.		
Carriacou & Petite Martinique	Wilma Stewart	Kim's Building, Church Street	443-6430		
St. Andrew South East	Shirleen Robertson	In the Agriculture Office, Seaton James Street, Grenville	438-5248		
St. Andrew South West	Wayne Horsford	La Qua Building , Glad Stone Road, Grenville	438-5228		
St. Andrew North East	Evan George Matthew Bhola	Mr. Henroy Davis' Building, Junction of Paradise and Cocoa Road	442-4068		
St. Andrew North West	Marcia Francis	Annex next to Mr. Mitchell's shop, Mirabeau	442-4367		
St. David	Vincent Morain	The former NCB Building, Petite Esperance, St. David	444-6025		
Town of St. George	Sharon Duncan	Bruce Street, Exit of Sendall Tunnel	440-40 37		
St. George North East	Glenroy Johnson	Deco's Building Complex Tempe Dr. Alexis' Building, The Greens, St Paul's	435-5032 435-9476		
St. George North West	Kevin Francis	Two storey building, Happy Hill main road on the left after the Shenda Road in a northerly direction	440-5145		
St. George South East	Glen Alexander	Marian Community Centre Dr. Alexis' Building, The Greens, St. Paul's	440-6040 435-9477		
St. George South	Jennelle Cenac	Second building on the right entering the Limes Road Springs main road, Café Junction	439-7108 443-3726		
St. John	Catherine Hamlet	Downstairs Mr. Carlton Frederick's Residence, Langton Road	437-1319		
St. Mark	Samuel Britton	Downstairs Ms. Louis George Building, Queen Street, Victoria	437-1101		
St. Patrick East	Chrislyn LaBorde	IDC Building Sauteurs	442-0776		
St. Patrick West	Jennifer Charles	IDC Building Sauteurs	442-0777		

Appendix B

List of Polling Divisions, Polling Stations, Presiding Officers and Poll Clerks

	Constituency	Polling Division	Location of Polling Station	Presiding Officer	Poll Clerk
		A01	Windward Medical Station	Walt Williams	Vanessa Patrice
		A02	Bogles Community Centre	Gifford Andrew	Norissa Simon
		A03(a)	Dover Government School	Jennifer Noel	Melissa Haemer
		А03(Ъ)	Dover Government School	Cassandra Cox-Peters	Willian Stewart
		A04	Mt. Pleasant Community Centre	Mary Noel	Devon Matherson
		A05	Top Hill Senior Citizens Home	Wendy Andrew	Jennifer Ashby-Duncan
		A06(a)	Hillsborough Government School	Clairena Lewis	Clinton Hamilton
		A06(b)	Hillsborough Government School	Gavin Moses	Donis Romain
Α	Carriacou and	A07	Hillsborough Police Station	Klint Alexander	Patricia John
A	Petite	A08(a)	TAMCC Campus, Six Roads	Cosmos Bristol	Denesha John
	Martinique	А08(ъ)	TAMCC Campus, Six Roads	Ethlin Alexander	Susan Peters
		A09(a)	L'Esterre R.C. School	Athanasia Thomas	Veronica Julien
		А09(Ъ)	L'Esterre R.C. School	Lyandra Stiell	Rene Lewis
		A10(a)	Harvey Vale Government School	Christine Mc Farlane	Silma Alexander
		А10(ъ)	Harvey Vale Government School	Cleopatra Lambert	Vernilia Noel
		A11(a)	Petite Martinique R.C. School	Reuben Patrice	Elizabeth Walker
		А11(Ъ)	Petite Martinique R.C. School	Kathy Joseph	Lindy Hazel
		17	Special Polling Station (Police) Hillsborough Police Station	Maria Hamlet	Giel Guy-Charles
	Constituency	Polling Division	Location of Polling Station	Presiding Officer	Poll Clerk
		B01(a)	St. And. Anglican Secondary School	Dulice Phillip-Williams	Rickisha Phillip
		В01(b)	St. And. Anglican Secondary School	Susan Antoine	Lloydris Hamilton
		B01(c)	St. And. Anglican Secondary School	Desmond Isaac	Katisha Gabriel
		B02(a)	St. And. Anglican Primary School	Hazel-Ann Maxwell	Melissa Mc Intyre

	Constituency	Polling Division	Location of Polling Station	Presiding Officer	Poll Clerk
	constituency	Dividion	Education of Folling Station	Fresiding Officer	POII CICIK
		B01(a)	St. And. Anglican Secondary School	Dulice Phillip-Williams	Rickisha Phillip
		В01(b)	St. And. Anglican Secondary School	Susan Antoine	Lloydris Hamilton
		B01(c)	St. And. Anglican Secondary School	Desmond Isaac	Katisha Gabriel
		B02(a)	St. And. Anglican Primary School	Hazel-Ann Maxwell	Melissa Mc Intyre
		B02(b)	St. And. Anglican Primary School	Wendell Maxwell	Cheryl Lessey-Prince
		B03	R & J's Sports Bar, Soubise	Egbert Lageer	Alice Pierre
		B04	Post Royal Pre-School	Geraldine Rodney	Marva Harford
		B05	Marquis Pre-School	Vashti Stanislaus-Williams	Alison Smith-Mitchell
B	St. Andrew South East	B06(a)	St. Giles Anglican School	Jennifer Rodney	Melissa Tyson
		В06(ъ)	St. Giles Anglican School	Patrick Pysadee	Tamara Ruffin
		B07(a)	Grenada Baptist Church	Letha Mc Millan	Dessa Robertson
		В07(ъ)	Grenada Baptist Church	Rodney Mc Intyre	Ketisha Mc Queen
		B08	Crochu R.C. School	Francis Ruffin	Shevon Hypolite
		B09(a)	Crochu Skills Training Centre	Claudia Ross	Aliza Niles
		В09(Ъ)	Crochu Skills Training Centre	Dennie Walker	Anthea Thomas
		B10	Hansel Japal's Residence	Agatha John-Noel	Catherine Celestine
		16	Special Polling Station (Police) Grenville Police Station	Yolande Noel	Esther Hamilton

		Polling			
	Constituency	Division	Location of Polling Station	Presiding Officer	Poll Clerk
		C01	Munich R.C. School (downstairs)	Bernadette Mc Millan	Wendy Charles
		C02	Munich R.C. School (downstairs)	Lucius St. Cyr	Joseph Roberts
		C03	Mt. Carmel Medical Station	Claudene Paul	Irianisha Roberts-Gibbs
		C04	Walker Church of God	Wilma Pierre	Susanne G. Clarke
		C05	Cuthbert Alexis' Shop, Richmond	Joseph Harford	Salie Palmer
		C06	Union Community Centre	Evans Coutain	Martha Andrews
		C07(a)	Grenville Pre Primary School	Junior Alexis	Tracey Redhead
		С07(b)	Grenville Pre Primary School	Jacquelin Smith	Shaeba Bernard-Lawrence
		C08(a)	Harford Village Community Centre	Laurel George	Basil Calliste
		С08(Ъ)	Harford Village Community Centre	Ellis Ogilvie	Magiona Bernard
C	Saint Andrew South West	C09(a)	Grand Bras Health Centre	Dahlia George	Claudia Lewis
	South West	С09(ь)	Grand Bras Health Centre	Dale Lessey	Shiloni Joseph
		C10(a)	Ford Pre-Primary School	Desmond Lewis	Otis Primus
		С10(ь)	Ford Pre-Primary School	Glydon Christopher	Gillian Alexander
		C11(a)	Grenville Secondary School	Kim Roberts-Peters	Lisa St. Cyr
		С11(b)	Grenville Secondary School	Denise Roberts	Ruth Rennie
		C12	Holy Innocents Anglican School	Yvonne Paterson	Lyndonna La Guerre
		C13	St. James Community Centre	Gemma Charles	Rajh Lessey
		C14(a)	Birchgrove Community Centre	Goderick Pierre	Sheril Neckles
		С14(b)	Birchgrove Community Centre	Wayne Mc Sween	Angus Phillip
		20	Special Polling Station (Police) Parliamentary Elections Office - St. Andrew South West	Joseph Noel	Lisa Patterson

	Constituency	Polling Division	Location of Polling Station	Presiding Officer	Poll Clerk
		D01(a)	The Orchid Lodge	Maria Charles Viechweg	Estelita Rennie
		D01(b)	Paradise Pre-Primary School	Linda Lewis Sam	Bernadette Shockness
		D01(c)	Paradise Pre-Primary School	Victoria Williams	Calisha Daniel
		D02(a)	Belair Government School	Anastasia Gracie Sanderson	Malisa Thomas
		D02(b)	Belair Government School	Lynette Tyson	Abdon Thomas
		D02(c)	Belair Government School	Janet Lambert	Lydia Gill
		D03(a)	Pearls Community Centre	Ken Pope	La Bell Katisha Evans
Б	Saint Andrew	D03(b)	Pearls Community Centre	Eric St. Cyr	Desree Evans
ע	North East	D04(a)	Tivoli R.C. School	Theresa E. Baptiste	Adrian Bhola
		D04(b)	Tivoli R.C. School	Margaret Joseph	Persha De Gale
		D04(c)	Tivoli R.C. School	Maudlyn Baptiste	L. Roddy Samuel
		D05(a)	La Poterie Community Centre	Kester Lyons	Agmes T. Burke
		D05(b)	La Poterie Community Centre	Wendy Alleyne	Nathalee Peters
		D06	Upper St. John Community Centre	Natasha Thomas	Patrina Sookram
		D07	Paraclete Medical Station	Francis Pierre	Yoggie Charles-Brizan
		15	Special Polling Station (Police) Camp Raymond (SSU Camp)	Ron Alexander	Kerrisha De Gale

	Constituency	Polling Division	Location of Polling Station	Presiding Officer	Poll Clerk
		E01	Paraclete Gov't School	Michael Francis	Imron George
		E02(a)	St. Mary's R.C. School, La Fillette	Naomi Phillip	Sharon Gordon
		E02(b)	St. Mary's R.C. School, La Fillette	Louise Jones	Sandy Courtney
		E02(c)	St. Mary's R.C. School, La Fillette	Jessie Douglas	Alesha Alexander-Roberts
		E02(d)	St. Mary's R.C. School, La Fillette	Sherry Thomas	Calisa Smith
		E03(a)	St. Michael's R.C, Byelands	Ruthlyn Bubb-Lewis	Lindy Charles
		Е03(b)	St. Michael's R.C, Byelands	Patricia Neptune	Fabianne Lalite
E	Saint Andrew North West	E04(a)	Paradise Medical Station	Ricky Rennie	Trent Joseph
	North west	Е04(b)	Paradise Medical Station	Rhonda Farray-Herry	Kester Roberts
		E05(a)	Mirabeau Agricultural Station	Frank Jones	Ranold Wickham
		Е05(Ъ)	Mirabeau Agricultural Station	Pauline Hillaire	Glenda Francis-Adonis
		E05(e)	Mirabeau Agricultural Station	Lavern John	Karen Joseph
		E06(a)	Sio's Bar, Birchgrove	Henson Gittens	Lucinda Alexander
		E07(a)	Paul's Bakery, Birchgrove	Osborn Bridgeman	Carmeline Millette
			Special Polling Station (Police) Parliamentary Elections Office, St.		
		14	Andrew North West	Alexandrina Mc Sween	Vaughn Neckles

	Constituency	Polling Division	Location of Polling Station	Presiding Officer	Poll Clerk
		F01	Perdmontemps Health Centre	Merryl Baptiste Lord	Dawn Daniel
		F02(a)	St. Dominic's R.C. Church Centre	Asha Bailey	Carolyn Peters
		F02(b)	St. Dominic's R.C. Church Centre	Lorna Cyrus	Ann S. Gooding
		F03(a)	St. Dominic's R.C. School	Carmella Gittens-Paul	Agnes Fleming- Mitchell
		F03(b)	St. Dominic's R.C. School	Henva Simeon	Patricia Patrice
		F04(a)	Windsor Forest Pre School	Kemlyan Lisa Alexander	Galine Andrews
		F04(b)	Windsor Forest Pre School	Geoffrey Francis	Denky Fraser
		F04(c)	Windsor Forest Pre School	Nicholas Paul	Bernadette Joseph
		F05(a)	St. Theresa's R.C. School, Vincennes	Isaac Bhagwan	Tracey Lett
		F05(b)	St. Theresa's R.C. School, Vincennes	Tessa Mc Quilkin	Reon Radix
		F06(a)	Corinth Government School	Herbert Ishmael Pierre	Audrey Antoine
		F06(b)	Corinth Government School	Nerissa Celestine James	Cynthia Grenade Samuel
		F06(c)	Corinth Government School	Karen Celestine	Ann Marie Charles-Roberts
F	Saint David	F06(d)	Corinth Government School	Bernadette Charmain-Pierre	Anecia Jessamy-Francis
		F07	St. David's R.C. School	Indra Munroe	Eleonar Edgehill
		F08(a)	Magistrate's Court, St. David	Donysia Daniel	Patrina Florence Jacob
		F08(b)	Magistrate's Court, St. David	Peter Regis	Martin Isaac
		F09(a)	Berean Pre-School, Marlmount	Risha Regis	Kerry Augustus Modeste
		F09(b)	Berean Pre-School, Marlmount	Abigail Christopher	Denise Williams
		F10(a)	Pomme Rose R.C. School	Kurt Morain	Natanya Kingston
		F10(b)	Pomme Rose R.C. School	Alwyn Pierre	Kai Morain
		F11(a)	Melting Pot, La Tante	Joseph Ragbasingh	Susan Celestine
		F11(b)	Melting Pot, La Tante	Delon Edwards	Carol Johnross
		F12(a)	Westerhall Secondary School	Shanta Joy Williams	Helen Livingstone
		F12(b)	Westerhall Secondary School	Susan Donald	Joanna Forteau-Paul
		F12(c)	Westerhall Secondary School	Joan Gail Blackette	Kwamina Ogilvie
		F12(d)	Westerhall Secondary School	Lindona Simon	Finton Paul
		27	Special Polling Station (Police) - Magistrate's Court - St. David	Lurine Morain	Donysia Daniel

	Constituency	Polling Division	Location of Polling Station	Presiding Officer	Poll Clerk
		G01	Magistrate's Court #3, St. John St.	Michael Hankey	Celia Mitchell
		G02(a)	St. George's Anglican Senior School, Church St.	Glynis Pierre	Jillian Wilson
		G02(b)	St. George's Anglican Senior School, Church St.	Sherma Stephenson	Nevon Butler
		G03(a)	National Stadium, River Road End	Gerald Francois	Yvonne Thomas
		G03(b)	National Stadium, River Road End	Nola Bartholomew	Tashlyn Morgan
	Town of Saint	G03(c)	National Stadium, River Road End	Pearson Stroude	Monica Perrotte
G	George	G03(d)	National Stadium, River Road End	Janice Beharry	Tamikie Stephen
		G03(e)	National Stadium, River Road End	Dellon Douglas	Kesha Charles
		G04	Marryshow House (H.A. Blaize)	Valerie Joseph	Keri St. John-Wilson
		G05	St. Joseph's Convent, Upper Church St.	Martin Moore	Edith Mc Burnie-Haynes
		G06	Berean Christian Academy, Upper Lucas St.	Anne Pierre	Rachel Modeste
		G07	St. George's SDA School, Archibald Ave.	Suzan Bubb	Jacquelyn Forbes
		12	Special Polling Station (Police) Marryshow House	Sibyl Alexander	Sean Lewis

	0 17	Polling		B : F 000	D. II OI . I
	Constituency	Division	Location of Polling Station	Presiding Officer	Poll Clerk
		H01	Vendomme R. C. School	Dale Joseph-Lessey	Hermion Marryshow
		H02(a)	New Hampshire Medical Station	Shundalyn N. Niles	Rockeal Telesford
		H02(b)	New Hampshire Medical Station	Cecil W.Johnson	Loraine A. Lewis
		ноз	Constantine Methodist School	Marsha P.J. Noriega	Shermica Lewis
		H04(a)	Boca Secondary School	Agatha Paul-Prime	Amanda Noel
		H04(b)	Boca Secondary School	Gillian Peters	Iyana Langdon
		H05(a)	Beaulieu R.C. School	Rose C.Charles	Keisha Lawrence
		H05(b)	Beaulieu R.C. School	Peter Alexander Roberts	Anishca Charles
		H05(e)	Beaulieu R.C. School, Pre School	Gary E. Jones	Calista Jules
		H06(a)	L.A. Purcell's Building, La Mode	Dawne T. Cyrus	Nicol Alexander
н	Saint George North East	H06(b)	L.A. Purcell's Building, La Mode	Gloria Noray -Harry	Diane Jerome
	North East	H07(a)	St. Mary's R.C. School, Tempe	Carmen M. Lawrence	Jacintha Cyrus
		H07(b)	St. Mary's R.C. School, Tempe	Ian J. Marshall	Cecilia Arthur
		H07(e)	St. Mary's R.C. School, Tempe	Marcella Simmons	Karisha Cyrus
		H07(d)	St. Mary's R.C. School, Tempe	Lima L. A. Frederick	Sylvia James-Mitchell
		H08(a)	Alpha Junior School, Mt. Parnassus	Veronica Sandra Gabriel	Helen Richards
		H08(b)	Alpha Junior School, Mt. Parnassus	Veron L.Lewis	Rhonda Dominique
		H08(e)	Alpha Junior School, Mt. Parnassus	Earline Clare Gabriel	Ann Marie Hayling
		H09(a)	St. Paul's Government School	Ralph A. James	Marlene Cyrus
		H09(b)	St. Paul's Government School	Ann M Dufont	Beverly S. James
		H09(e)	St. Paul's Government School	Barbara A.A. Hobson	Kadijah C. James
			Special Polling Station (Police)		
	I	21	Parliamentary Elections Office -Tempe	Raphael Johnson	Beverly Scott

	Constituency	Polling Division	Location of Polling Station	Presiding Officer	Poll Clerk
		J01(a)	Fontency Community Center	Sybil Baptiste	Shalama Ragbasingh
		J01(b)	Fontency Community Center	Linda Jones	Sekou Thompson
		J02(a)	La Qua Building	Evelyn Barry	Wendy Thomas
		J02(b)	La Qua Building	Martin Thomas	Sharlene Barry
		J02(c)	La Qua Building	Ronnie Sylvester	Kendra Gibbs
		J03(a)	Mt. Moritz Anglican School	Allan Medford	Leslie Ann Harris
		J03(b)	Mt. Moritz Anglican School	Kelly Patrick	Julien Neptune
.T	Saint George North West	J04(a)	Happy Hill R.C. School	Wilfred Charles	Ena Bartholomew
	North west	Ј04(b)	Happy Hill R.C. School	Keith Edwards	Helena Sandy
		J04(c)	Happy Hill R.C. School	Ursula Antoine	Chevon Henry
		J05(a)	Brizan Community Centre-upstairs	Kennie Bowen	Rickey Sandy
		Ј05(Ь)	Brizan Community Centre-upstairs	Jennifer James	Sally Ann Haynes
		J06	St. Luke's Anglican Church	Atwell Redhead	Pamela Charles
		J07	Willis Community Centre	Shanel Franklyn	Fay-Anne Charles
		14	Special Polling Station (Police) Parliamentary Elections Office - Happy Hill	George La Rose	Maureen Neckles

	Constituency	Polling Division	Location of Polling Station	Presiding Officer	Poll Clerk
		K01	Anglican High School (top)	Davis Adams	Judy Fraser
		K 02	Springs Open Bible Church	Hudson McPhail	Judith Regis
		K 03	Calivigny Community Center	Debbie Fletcher	Keisha Joseph
		K 04 (a)	St. Paul's Anglican Pre School	Beverly Benoit	Charmian Bubb
		K 04 (b)	St. Paul's Anglican Church	Marcia Philbert	Thomas Alexis
		K 05	Bethel Methodist Church Hall	Clement Gabriel	Cecilia Francis
TZ.	St. George	K 06	Stephen Gellineau's Shop, Hope Vale	Mary Alexis	Kim Hopkin
V	South East	K 07 (a)	La Borie Community Center	Nigel DeGale	Esther Cox
		K 07 (lb)	La Borie Community Center	Joseph G.Lewis	Clare Adams
		K07 (c)	La Borie Community Center	Anderson Gibson	Rose Marie Andrew
		K 08 (a)	Marian Multipurpose Centre	Winston C St. Louis	Joy Hage
		K 08 (b)	Marian Multipurpose Centre	Laurel Gellineau	Raul Lewis
		K 09	NADMA Building, Richmond Hill	Joan Moore	Petra Lewis
		K 10 (a)	Morne Jaloux R.C. School	Maria Griffith	Shatonya Noel
		K 10 (b)	Morne Jaloux R.C School	Velma De Coteau	Rachel Worme
		15	Special Polling Station (Police) - St. Paul's Police Station	Jenlyn Morain	Brenda Scott

	Constituency	Polling Division	Location of Polling Station	Presiding Officer	Poll Clerk
		L01(a)	South St. George Gov't School	Anne Marie Daniel	Kerriann Pascal
		L01(b)	South St. George Gov't School	Mandy Henry	Dana Williams
		L01(c)	South St. George Gov't School	Pasty Alleyne	Imika Pascal
		L02	Springs Child Development Centre	Yvonne Thomas	Adeisha F. James
		L03(a)	Woburn Community Centre	Donna Calliste	Keteshia Munro
		L03(b)	Woburn Community Centre	Ethel Clare Joseph	Pattrine Alexander
		L04(a)	Woburn Methodist Church	Nina Calliste	Alice Alleyne
		L04(b)	Woburn Methodist Church	Arthur Pierre	Terel Moore
		L04(c)	Woburn Methodist Church	Suzette Roberts	Jozelle Payne
		L05(a)	The Church of Jesus Christ of Latter Day Saints	Arlene Daniel	Shemar Blackman
		L05(b)	The Church of Jesus Christ of Latter Day Saints	Valerie Lendore-Ramoo	Alice Roberts
		L06(a)	School for Special Edu. The Limes	Heather Mc Intyre	Chantel Joseph
		L06(b)	School for Special Edu. The Limes	AnnGail James	Marvin Phillip*
L	Saint George South	L06(c)	School for Special Edu. The Limes	Donna St. louis	Roxanne Bell
		L06(d)	School for Special Edu. The Limes	Decima Blake	Josh Bartholomew
		L07(a)	Sandino Block Plant	Monica Charles-Fletcher	Simone Blackette
		L07(b)	Sandino Block Plant	Stephen Rapheal Croney	Danya St. Louis
		L07(c)	Sandino Block Plant	Coline Joseph	Mervale Abraham
		L07(d)	Sandino Block Plant	Antoinette Perry-Lewis	Karina Munro
		L07(e)	Sandino Block Plant	Mesha Lazare	Sarana Andrews-Abraham
		L07(f)	Sandino Block Plant	Claudette Phillip	Daniela Binda
		L08(a)	Calliste Government School	Albert Alvin Joseph	Tessa Charles
		L08(b)	Calliste Government School	Roslyn Lazare	Mashiva Munro
		L08(c)	Calliste Government School	Cul Antoine	Patricia Thomas
		L08(d)	Calliste Government School	Donnan Kevin Andrew	Moliean Munroe
		L08(e)	Calliste Government School	Helen I. Brathwaite	Anne Bartholomew
		L08(f)	Calliste Government School	Conrad Francis	Cathyann Alexander- Pierre
		27	Special Polling Station (Police) South St. George Police Station	Veda Bruno Victor	Kadrina Lakisha Aban

	Constituency	Polling Division	Location of Polling Station	Presiding Officer	Poll Clerk
	,	M01(a)	St. John's Anglican School	Erma Mendes	Schonel Collins
		М01(b)	St. John's Anglican School	Leon De Coteau	Sherman Benjamin
		M02(a)	St. John's R.C. School – Pre- School Department	Gemma John	Jessril Welsh
		, ,	St. John's R.C. School – Pre- School		
		M02(b)	Department St. John's R.C. School – Pre- School	Ian George	Scharvel Joseph
		M02(c)	Department	Corine Mitchell	Jerry Alexis
		M03(a)	Gouyave Methodist Church	Wilma Sam Richard	Shane Mc Ewen
		МОЗ(b)	Gouyave Methodist Church	Martin Mendes	Alvin Ferguson
		M04(a)	Grand Roy Government School	Miliora DaBreo	Lystia Frederick
		М04(b)	Grand Roy Government School	Venita Ventour-Parkers	Cynthia James
3.4		M04(c)	Grand Roy Government School	Emmanuel Bain	Nigel Forrester
IXI	Saint John	M05(a)	Concord Government School	Deborah Cadore	Dale Cadore-Matthew
		М05(b)	Concord Government School	Pamela Duncan	Kieran Licorish
		M05(c)	Concord Government School	Vaughn Williams	Hubert Philbert
		M06	Florida Medical Station	Glenroy George	Norella De Gale-Philip
		M07(a)	Cocoa Grove Community Centre	Cheryl Pierre	Eunice Philbert
		М07(b)	Cocoa Grove Community Centre	Matthew Joseph	Tasha Thomas
		M07(c)	Cocoa Grove Community Centre	Debra De Coteau	Esterlyn Gibbs
		M08(a)	Mt. Nesbit Community Centre	Anne-Marie Francis-Benoit	Calvin Knight
		М08(b)	Mt. Nesbit Community Centre	Frances Taylor	Betty Charles
		M09	Clozier Community Centre	Peter James	Jeanette George
		20	Special Polling Station (Police) Gouyave Police Station	Henry Duncan	Matthew Joseph

	Constituency	Polling Division	Location of Polling Station	Presiding Officer	Poll Clerk
		N01	Maran Community Centre	Cherly Raymond	Tanika Straker
		N02(a)	Victoria Pre Primary School	Norril Wilson	Melinda Phillip
		NO2(b)	Victoria Pre Primary School	Kester Cyrus	Terry Francis
		N02(c)	Victoria Pre Primary School	Davis Phillip	Marcia Morris-Ogilvie
		N03(a)	Victoria Hotel	Louise George	Berlyn Mitchell
		N03(b)	Victoria Hotel	Michael Sylvester	Rodney Julien
N	St. Mark	N04(a)	St. Mark's Secondary School	Asif Welsh	Carnisha Phillip
14	D 01 2120222	NO4(b)	St. Mark's Secondary School	Suelin John	Mary Barry
		N04(c)	St. Mark's Secondary School	Gordon Welsh	Merle James
		N05(a)	Mrs. De Allie's Residence, Duquesne	Marvlyn Fletcher	Sheena Narayan
		NO5(b)	Mrs. De Allie's Residence, Duquesne	Alona De Allie	Oslyn Paul
		NO6	Samaritan Presbyterian School	Sasha Belfon	Rodica Narine
			Special Polling Station (Police)		
		12	Parliamentary Elections Office St. Mark	George Phillip	Agatha Mark

	Constituency	Polling Division	Location of Polling Station	Presiding Officer	Poll Clerk
		P01	Hermitage Government School	Denise Mason	Shannel Thomas
		P02	Mt. Rose SDA School	Austine Lewis	Cordelia Rhamdat
		P03(a)	River Sallee Government School	Meryl Cornwall	Anasia Toussaint
		Р03(b)	River Sallee Government School	Carl Andall	Delis Peters
		P03(c)	River Sallee Government School	Rawle Roberts	Maxian John
P	Saint Patrick East	P04	New Testament Church, Morne Fendue	Hansen Raeburn	Alicia Patrick
_	Patrick East	P05(a)	St. Ann's Pre Primary School	Kenneth Charles	Malisha Thomas
		Р05(b)	St. Ann's Pre Primary School	Juliet John	Alisha Sylvan
		P06(a)	St. Patrick's Anglican School	Dominic Ricardo Nicholas	Johnny Noel
		Р06(b)	St. Patrick's Anglican School	Grace Mitchell	Audley Brown
		150(8)	Special Polling Station (Police)	SEASON SEASONANIAL	A SOUTH AND STATE
		10	Sauteurs Police Station	Miguel Toussaint	Prescod Cox

	Constituency	Polling Division	Location of Polling Station	Presiding Officer	Poll Clerk
		R01(a) R02(a)	Hermitage Medical Station Mt. Rich Pre-Primary School	Bernadette Francis Leslie Nicholas	Kisha Flanders Leranda Mc Intosh- Richardson
		R02(b)	Mt. Rich Pre-Primary School	Byran Scott	Rhonda Joseph
		R03(a)	TAMCC, St. Patrick Campus	Celia Robinson	Jossian John
		R03(b)	TAMCC, St. Patrick Campus	Devon Charles	Alice Mc Queen
		R04	St. Patrick R.C. School	Lystra Mark	Eamon Robinson
		R05(a)	Mc Donald College	Leah O'Neal	Jennifer Smith Hazel-Ann Samuel-
R	Saint Patrick West	R05(b)	Mc Donald College	Gloria Jones	Robinson
	Tuttion west	R06(a)	Fond Community Centre	Trevon Hutchinson	AnnMarie Jones
		R06(b)	Fond Community Centre	Theodora Edwards	Caroline Gilbert
		R07	Mt. Alexander Pentecostal Church, Prospect	Jervis DaBreo	Sonia Mc Queen
		R08(a)	Chantimelle R.C. School	Henzly Jeffery	Michelle Baptiste
		R08(b)	Chantimelle R.C. School	Cheryl-Ann Harley	Jennilyn Mitchell
		R09	Presbyterian Church Hall, Samaritan	Faith Philip	Kesi Logie
		14	Special Polling Station (Police) Hermitage Police Station	Judy-Ann Auld	Jenna Ferguson

Polling Divisions of the Electoral Constituencies

1. Constituency of Carriacou and Petite Martinique (A)

Polling Division No. A01

Area

Commencing from a point of the sea coast at the junction of the Beausejour/
Windward and along the Beausejour/
Windward to its junction with the
Eltham/ Orange Vale Road then in a
straight line up to high North in a
westerly direction across the ridge and
continuing in a straight line down to the
L'Anse La Roche Beach then along the
sea coast around Gun Point and back to
the starting point

Location of Station

Windward Medical Station

Polling Division No. A02

<u>Area</u>

Commencing from a point in the L'Anse La Roche beach up High North in an easterly direction from the ridge; thence along the ridge in a southerly direction to the Belvedere Cross Road and up to Beausejour/ Windward Road going towards Belair and along that road leading to Craigston Cross, then passing on to the left side of Craigston House to the beach unto the starting point at L'Anse La Roche

Location of Station

Bogles Community Centre

Area

Commencing from a point on the sea coast at the junction of Beausejour/Windward Road and the Island Road near Windward and long the Beausejour/Windward Road to its iunction with the Eltham-Orange Vale Road then in a straight line up High North in a westerly direction on the Belvedere crossroad and up to the Beausejour- Windward road going towards Belair to the Upper Belair road up to the old windmill near to the Belair House and down the Limlair road to its junction with the road at Bayaleau and then in a straight line back along the sea coast to the starting point near Windward

Location of Station

Dover Government School

Polling Division No. A04

<u>Area</u>

The area commencing from Kendace running along the ridge of the hill to the highest point and then in a straight line passing between La Resource and Top Hill on the one side and Grand Bay and Mt. Pleasant on the other to the mound on the eastern side of Ms. Maude McIntosh's house in a line keeping with Mr. Solomon Sylvester's House and then along the Limlair road to its junction with the Island road at Bayaleau and then to the beach on the left edge of the Limlair Cemetery and along the sea coast to the starting point at Kendace

Location of Station

Mt. Pleasant Community Centre

Area

Commencing from Kendace Point and running along the ridge of the hill to the highest point and then in a straight line, passing between La Resource and Top Hill to the one side and Grand Bay and Mt. Pleasant on the other side to the mound on the eastern side of Mrs. Maude McIntosh's home and then in a line keeping Mr. Solomon Sylvester's home and then in a line keeping Mr. Sylvester's home and then in a line keeping Mr. Sylvester's home and others in the valley on the right, to the windmill near Belair Park, then down the road to the Beausejour/Windmill road near Belair, Top Hill road to its junction with the Grand Bay, Brunswick Road and following the latter road towards Prospect Hall to a point near the cemetery and through the cemetery along the edge of the forest etc.

Location of Station

Top Hill Senior Citizens Home

Polling Division No. A06

<u>Area</u>

Commencing from a point on the beach of Hillsborough along Paterson street to the Beausejour road passing in front of Mr. Gifford Guadeloupe shop and so along that road to the junction with the Grand Bay-Brunswick road then following that road to its junction with the Belair/Top Hill road to its junction with Beausejour/Windward road and following the road to its junction with Coulesse road leading to the Craigston House to the starting point at Hillsborough

Location of Station

Hillsborough Government School

Area

Commencing from a point on the beach at Hillsborough along Paterson street to the Beasuejour road passing in front of Mr. Gifford Guadeloupe's shop, along the road to the Grand Bay-Brunswick road, then along the Mt. Desire Six Roads to a point near the house of Mr. John James and down the small track to Brunswick keeping the house of Mr. Ross on the right

Location of Station

Hillsborough Police Station

Polling Division No. A08

Area

From a point on the beach at Dumfries through Camoon along the road of the forest between La Resource and Mr. Desire to the cemetery and falling in the Grand Brunswick road thence along the Mt. Desire-Six Roads to a point near the house of Mr. John James and down the track to Brunswick keeping the hose of Mr. Enoe Moses on the right and on its meeting with the public road near the house of Mr. Wilfred Noel continuing to the Brunswick-Six Roads and along that road entering the other road near Mrs. Victoria John's house then to Lauriston road where it follows to the Island road and in a straight line on the left and along the road branching off into a road and track to the point of Belle Vue South then in a straight line keeping Mr. Freddie Stanislaus' house on the left to the Belle Vue South Beach and along the beach back to the starting point at Dumfries Beach.

Location of Station

T. A. Marryshow Community College Brunswick

<u>Area</u>

Commencing from a point on the Lauriston Beach running in a line to the junction of the Island road and the Lauriston road in a straight up to and down Chapeau Carre Hill to the Six Roads-Harvey Vale road keeping Mr. Edgar David's house on the

left and running to a point along the road to the L/Esterre Bartholomew road to Point and branching off to the left through Grand Anse Estate to the Grand Anse - Morne Jaloux road across the Island road to the beach and along the beach round Point Cistern and back to the starting point at Lauriston.

Location of Station

L'Esterre R.C. School

Polling Division No. A10

<u>Area</u>

Commencing from a point on the beach of Harvey Vale up the Grand Anse/Morne Jaloux in a straight line through the Grand Anse Estate to the L'Esterre/Bartholomew road across the Six Roads/Harvey Vale road at Bartholomew's Neck and along the road and track to the pond at Belle Vue South and in a straight lime keeping Mr. Freddy Stanislaus' house on the left to the Belle Vue South Beach and along the Coast around Hermitage back to the starting point at Harvey Vale beach

Location of Station

Harvey Vale Government School

Area The Island of Petite Martinique Location of Station Petite Martinique R.C School

2. Constituency of St. Andrew South East (B)

Polling Division No. B01

<u>Area</u>	St. And
From Paradise Bridge along the river	St. And
eastward to the sea, and travelling	

southwards along the Eastern Main road to Canal Junction and then to what is known as Telescope Estate, including that part of Grenville Town from Nutmeg to Wharf Lane

Location of Station

St. Andrew's Anglican Secondary School

Polling Division No. B02

<u>Area</u>

From Canal Junction travelling southwards to Victoria Street on both sides of the road, then along Victoria Street to its junction with Jubilee Street and thence from Jubilee street to its junction Sendall Street taking in both sides. Then, along Sendall Street to its Town on the Eastern side and Jubilee on the northern side to its junction with Gladstone road; Canal road with its junction with Hill road; and then along Hill Salisbury road and then along Salisbury Road on the eastern side to its junction with Gladstone road and/or the St. Andrew fist class road to include Wells and

Location of Station

St. Andrew's Anglican Primary School

Chapel roads, Seton Browne, Seton	
James, George V, George Paterson,	
Albert Street, Wharf and Griffin Lane	

<u>Area</u>

From the Grenville Town boundary and travelling southward along the Eastern Main Road to Battle Hill Road on the Eastern side and continues southwards on both sides of the road to the Union River Bridge, includes Soubise and Mt. Sealey.

Location of Station

R & J Sports Bar (formally known as Crampy's Bar), Soubise

Polling Division No. B04

<u>Area</u>

From the Union Bridge proceeding westward on both sides of the road passing through Union and Post Royal and Walker to Walker Bridge.

Location of Station

Post Royal Pre-School

Polling Division No. B05

<u>Area</u>

From the Union River bridge taking all the villages of Marquis to Marquis Bridge and thence to the village known as La Porterie enclosed therein to the sea.

Location of Station

Marquis Pre- School

<u>Area</u>

From Marquis Bridge travelling southwards on both sides of the road to Mt. Carmel junction, thence along the Eastern Main Road southward to Hope Bridge on both sides of the road including Mt. Fan and enclosed by the sea.

Location of Station

St. Giles Anglican School

Polling Division No. B07

Area

From the Hope River Bridge travelling southwards to Cuma junction, thence along the Eastern Main road to Amour River on both sides of the road from Cuma junction through Grand Bacolet to the Bacolet River the West with the sea on the eastern side.

Location of Station

Grenada Baptiste Church

Polling Division No. B08

<u>Area</u>

Crochu from Amour River travelling southwards along the Eastern Main Road to its junction with Felix Park Road, along a road which adjoins the main road to Café; all that is enclosed therein to the sea.

Location of Station

Crochu R. C School

<u>Area</u>

The Eastern Main Road from its junction with Felix Park road to the bridge which divides St. Andrew's Parish from St. David's and including Felix Park and the village therein.

Location of Station

Crochu Skills Training Centre

Polling Division No. B10

Area

Mamma Cannes from its boundary with Grand Bacolet including the village of Mamma Cannes to Poli and bounded by Felix Park.

Location of Station

Hansel Japal's Residence - Mamma Cannes

3. Constituency of St. Andrew South West(C)

Polling Division No. C01

<u>Area</u>

Lower Munich on both sides of the road, River to Ravine near to Lofus McMillan's house including (a) Bamboo and (b) Rose Hill.

Location of Station

Munich R. C. School (downstairs).

<u>Area</u>

Upper Munich on both sides of the Main Road from Ravine near to Loftus McMillan's house to the Munich River including (a) Tierre Hook, (b) Greenland (c) Plain.

Location of Station

Munich R.C. School (downstairs).

Polling Division No. C03

<u>Area</u>

From Munich River on both sides to the Main Road to Walker Bridge, (a) Tuilleries, (b) Mt. Carmel, (c) Hope. On both sides from the Medical Station onto the Eastern Main Road, along the right side of the Eastern Main road to St. Francis River up to its source at Lebanon.

Location of Station

Mt. Carmel Medical Station

Polling Division No. C04

<u>Area</u>

From Walker Bridge to De Blandeau Bridge including (a) Walker, (b) Plaissance, (c) De Blandeau (d) Part of Union South of De Blandeau River

Location of Station

Walker Church of God

<u>Area</u>

From the De Blandeau River to the La Digue River including (a) De Gras (b) Chritz (c) Richmond (d) Part of Union north of the De Blandeau River

Location of Station

Mr. Cuthbert Alexis Shop, Richmond

Polling Division No. C06

<u>Area</u>

Remainder of Union River, Battle Hill from its junction with the Eastern Main Road on both sides up to Union junction near Haynes Gay shop, now referred to as Adrian De Gale Shop

Location of Station

Union Community Center

Polling Division No. C07

Area

Soubise, The Villa and Cook Hill Road

Location of Station

Grenville Pre- Primary School, Cook Hill Road

Polling Division No. C08

Area

Upper Harford Village, Lower Harford Village including Tous Congo, L'Esterre, Mt. St. Ervans and Caruth

Location of Station

Harford Village Community Centre

<u>Area</u>	Location of Station
Grand Bras and St. Clouds	Grand Bras Health Centre

Polling Division No. C10

<u>Area</u>	Location of Station
Salisbury road, Ford, Hill Road, Telescope, along the Eastern Main Road on the left side up to the Great River Bridge	Forde Pre-Primary School

Polling Division No. C11

<u>Area</u>	Location of Station
Grenville, including Gladstone Road on both sides Jubilee Street, on both sides to its junction with Sendall Street, Sendall Street on the right side up to where it joins the Eastern Main Road in Soubise, Rivulet Lane on both sides; Villages Road, Durant Road up to its junction with Cook Hill Road	Grenville Secondary School

<u>Area</u>	Location of Station
La Digue, Belle Vue, De Quein	Holy Innocents Anglican School

Polling Division No. C13

<u>Area</u>	Location of Station
St. James, The Bocas, Upper Capital, Guapo	St. James Community Center

Polling Division No. C14

<u>Area</u>	Location of Station
Birchgrove, Lower Capital, Balthazar	Birchgrove Community Center

4. Constituency of St. Andrew North East (D)

Polling Division No. D01

<u>Area</u>	Location of Station
Lower Paradise - comprising the Cocoa and including St. Elmore, Airport and Simon	The Orchid Lodge/ Paradise Pre-Primary School

Polling Division No. D02

<u>Area</u>	<u>Location of Station</u>
Moyah, Hermon, Lower Conference, Lower Carriere, Belair	Belair Government School

<u>Area</u>	Location of Station
Pearls and part of Dunfermline	Pearls Community Centre

Polling Division No. D04

<u>Area</u>	Location of Station
Tivoli, Belmont, Upper Conference	Tivoli R. C. School

Polling Division No. D05

<u>Area</u>	Location of Station
La Poterie	La Poterie Community Center

Polling Division No. D06

<u>Area</u>	Location of Station
Upper and Lower St. John's Upper Carriere, Rose Hill	Upper St. John Community Center

Polling Division No. D07

<u>Area</u>	Location of Station
Paraclete, (North) Providence	Paraclete Medical Station

5. Constituency of St. Andrew North West (E) Polling Division No. E01

<u>Area</u>	Location of Station
	Paraclete Government School
All on the left side of the Paraclete River	
on to the Mt. Horne Bridge	

Polling Division No. E02

<u>Area</u>	Location of Station
Mt. Horne Bridge, Springs to Mirabeau Bridge on the right to La Fillette to Cardrona and Grand Bras	St. Mary's R. C. School, La Fillette

Polling Division No. E03

<u>Area</u>	Location of Station
The whole of Byelands, Columbia Pyreness, La Force etc.	St. Michael's R. C. School, Byelands

Polling Division No. E04

<u>Area</u>	Location of Station
Upper Paradise, Dunfermline, Nook, Boulogne	Paradise Medical Station

Polling Division No. E05

Area	<u>Location of Station</u> Mirabeau Agricultural Station
Mirabeau on the left side of the River including Princess Alice Hospital area, Mirabeau Agricultural Station, St. Cyr, San Souci, Balthazar, St. Cloud, Springs	

<u>Area</u>	Location of Station
Beauregard on the right side of the river	Sio's Bar, Birchgrove

Polling Division No. E07

<u>Area</u>	Location of Station
Adelphi, upper side of Beauregard on the right of the Grand Etang Road including Spring Garden	Paul's Bakery, Birchgrove

6. Constituency of St. David (F)

Polling Division No. F01

<u>Area</u>	Location of Station
Mardigras, Orange Hill, Bocage Morne	Perdmontemps Health Centre
Delice, Mt. Rose	

Polling Division No. F02

<u>Area</u>	Location of Station
Permontemps, Charlotte Vale, Eppin Forest, Apsley Hill	St. Dominic's R.C Church Centre

Polling Division No. F03

<u>Area</u>	<u>Location of Station</u>
St. Dominic's Lower Laura, Beaton, Penny Retreat, Windsor Castle	St. Dominic's R.C School

<u>Area</u>

Windsor Forest, Upper Laura, La Pastora, Steward Cottage, Argyle River, Argyle River to East Mergin River, Minorca and Vineyard

Location of Station

Windsor Forest Pre-School

Polling Division No. F05

Area

East Argyle, Champfleurs, Vincennes, Dudmar, Petit Etang, Providence (West of the River), Syracuse up to Gregory Hagley's sugar cane mill

Location of Station

St. Theresa's R. C School, Vincennes

Polling Division No. F06

<u>Area</u>

Bailles Bacolet (East of Red Gate), Petit Bacolet, La Pastora, La Sagesse, Corinth to Coals Gap junction

Location of Station

Corinth Government School

Polling Division No. F07

<u>Area</u>

Belle Vue above the road, Providence East of the river, Mon Repos, Thebaide, Mt. Annon

Location of Station

St. David's R.C School

<u>Area</u>

Maulty, Content, Belle Isle, Belle Vue (below the road), Petit Esperance Harmony Hall, Glebe Land

Location of Station

Magistrate's Court, St. David

Polling Division No. F09

Area

Requin, Fairflield, Marmount, St. Lucy's to River Johnson

Location of Station

Berean Pre-School, Marlmount

Polling Division No. F10

Area

ApresToute, Retreat, Belgeance, Pomme Rose, from River Johnson along Coals Gap junction through La Tante junction above the road to Fortune bridge

Location of Station

Pomme Rose R.C. School

Polling Division No. F11

<u>Area</u>

La Tante, from Fortune Bridge to Boundary with Lambert Bridge including Retreat, Nicholson and Quak

Location of Station

Melting Pot, La Tante

Polling Division No. F12

<u>Area</u>

Old Westerhall, New Westerhall, La Floretta, Petit Bocage from Westerhall to Red Gate

Location of Station

Westerhall Secondary School

7. Constituency of Town of St. George

(G)

Polling Division No. G01

<u>Area</u>

From the junction of Maloney Street with Melville Street, proceed down Church Street to its junction with Constitution or Market Hill and along Granby Street to its junction with Melville Street; turn right and proceed along Melville Street taking everything on the right.

From the junction of Granby and Melville Streets proceed along Granby Street up to Constitution or Market Hill to its junction with Church Street; turn right and proceed down Church Street up the Grand Etang Road past the Old Police Station to its junction with the road leading down to the western entrance of Sendall Tunnel. Proceed down the road leading to the tunnel to its junction with Melville Street back to its junction with Granby Street all on the right.

Location of Station

#3 Magistrate's Court

Polling Division No. G02

<u>Area</u>

From the Vicariate proceed along Church Street to Norton's Hall, (Cathedral Presbytery) turn left and proceed along Lucas Street to its junction with the Tempe Lowther's Lane road; turn left down Marrast Hill onto the Tempe road to its junction with the main road near to the bridge (Old Coke Factory); turn left proceed along the main road to the Mottley Hill road, turn up the Mottley Road taking everything on both sides of Observatory thence along the ridge to the Old Fort taking in Observatory and Old Fort buildings; thence in a straight line back to the Vicariate

Location of Station

St. George's Anglican Senior School, Church Street

Polling Division No. G03

<u>Area</u>

From the River Road junction with Cemetery Road, proceed along the northern boundary of the Town to Mortley Hill Road taking in River Road, Gretna Green and everything on both sides as far as Mrs. Laura Knights' residence and also including Darbeau and Queen's Park

Location of Station

National Stadium - River Road End

Polling Division No. G04

Area

From the junction of Herbert Blaize Street with Scott Street proceed along the length of Herbert Blaize Street turn right at junction with Wharf Road but including Port Authority, Grenada Postal Corporation, and other building on the left to Marine Villa. Tune right and proceed up the road leading to the Old Central Police Station then along Church Street to its junction with Lucas Street, to its junction with Herbert Blaize and Scott Streets

Location of Station

Marryshow House, H. A. Blaize Street

Polling Division No. G05

<u>Area</u>

From the junction of Maloney Street with Melville Street proceed up Maloney Street and St. Juilles Street to its junction with Church Street (opposite St. Joseph's Convent gate); turn left and proceed up Church Street through Upper and Middle Cemeteries, down to the junction with River Road, turn left and proceed along Melville Street back to its junction with Maloney Street on the left

Location of Station

St. Joseph's Convent, Upper Church Street

Polling Division No. G06

<u>Area</u>

From the junction of Woolwich Road with Lucas Street (near the New Testament Church) proceed up Lucas Street to its junction with Lowther's lane to its Junction with Tanteen Road near the gate of the Botanical Gardens turn right and proceed along the gate of the Anglican High School (take the Tanteen building on the left) turn right up to the main drain to "Long Gutter" to Woolwich road near the Old Guides Headquarters, turn right and proceed along Woolwich road back to its junction with Lucas Street (near the New Testament Church).

Location of Station

Berean Christian Academy, Upper Lucas Street

Polling Division No. G07

<u>Area</u>

From the junction of Woolwich Road with Lucas Street (near the New Testament Church proceed down Lucas Street to its junction with Cox Alley taking everything to its left. Proceed down Cox alley to it junction with Green Street, turn left along Green Street, to its junction with Bain Alley to its junction with Herbert Blaize Street, turn along Herbert Blaize Street and Tanteen Road up Long Gutter to Woolwich Road near the Old Guides Hut, thence along Woolwich Road back to its junction with Lucas Street, taking everything on the left.

From the junction of Lucas Street, with Cox Alley proceed down Lucas Street to its junction with Scott and Herbert Blaize Street to its junction with Green Street, thence along Green Street to its junction with Cox Alley back to its junction with

Location of Station

St. George's SDA School, Archibald Avenue

Lucas Street. All of Fort George including the Police Headquarters, together with the School of Nursing and the General Hospital	

8. Constituency of St. George North East (H)

Polling Division No. H01

<u>Area</u>	Location of Station
Vendomme, Black Forest, Azima, Grand Etang, Gravel Street, the left side of Upper Boca Road from its junction with Vendomme to the small Bridge near George Penny's house	Vendomme R. C. School

Polling Division No. H02

Area	<u>Location of Station</u>
New Hampshire on the East of the imaginary line which divides St. George North East from St. George North West, including all the areas on the right side of the public road form Grenville Vale boundary up to Mango-Granton Gap; also Annandale and Willis	New Hampshire Medical Station

Polling Division No. H03

Area Constantine, comprising the area from its boundary with Beaulieu and Mt. Cuma to its boundary with Annandale including Malfoot and its boundary with Vendomme and upper Boca on the right side of the road down to Washington Bridge	Constantine Methodist School
--	------------------------------

Location of Station

Polling Division No. H04

Area

Boca, from Powel Bridge in boundary with Beaulieu up to all of Boca and including Sancko

Location of Station

Boca Secondary School

Polling Division No. H05

Area

Comprising the area of Beaulieu including Mt. Cuma, Snug Corner, Melrose, Belle Vue, Bois-Neuf to the La Mode junction

Location of Station

Beaulieu R.C. School and Beaulieu R.C. Pre School Department

Polling Division No. H06

Area

La Mode, commencing at its junction with the Beaulieu Road and including St. George's Estate, Linck and Bon Accord

Location of Station

L. A. Purcell's Building, La Mode

Polling Division No. H07

<u>Area</u>

Comprising Mt. Gay from its junction with La Mode and including the Glen, Ravine and areas adjacent to the Mental Hospital and Ogilvie's Pasture; Black Street also form the roundabout adjoining the St. Paul's Road and including Jumbie and Marrast Hill and all of the Tempe Valley to the River Bend in Boundary with Mt. Parnassus

Location of Station

St. Mary's R.C School, Tempe

Polling Division No. H08

<u>Area</u>

Mt. Parnassus from the River Bend in Boundary with Tempe and including Radix, the Coconut and the area beyond Alpha School extending to the intersection with the St. Paul's Main Road

Location of Station

Alpha Junior School, Mt. Parnassus

Polling Division No. H09

<u>Area</u>

From the roundabout near Government Gate all along the left side of the St. Paul's public road proceeding to the boundary between St. George's and St. David's and including Parade, Fairmount and all of Mardigras

Location of Station

St. Paul's Government School

9. Constituency of St. George North West (J)

Polling Division No. J01

<u>Area</u>

Cherry Hill, from the Pumping Station at Queen's Park to the Breadfruit Corner on the Western Main Road and including all of Fontenoy

Location of Station

Fontenoy Community Centre

Polling Division No. J02

Area

Grand mal, starting at Breadfruit corner to Moliniere Bridge travelling northwards along the Western Main Road and including both sides of the Mt. Moritz Main Road form "One Time" housed to the junction with the Western Main Road

Location of Station

La Qua Building

Polling Division No. J03

Area

All of Mt. Moritz, starting form "One Time's" House and including Plateau

Location of Station

Mt. Moritz Anglican School

Polling Division No. J04

Area

Happy Hill to the bottom of the hill; boundaries start from the end of Moliniere land by the south and western sides of the end of Happy Hill adjoining the Beausejour land by the western and eastern sides

Location of Station

Happy Hill R. C. School

Polling Division No. J05

<u>Area</u>

Beausejour, starting from the bridge travelling northwards to include Brizan, Perserverance to the parish boundary in the North by the electoral district of St. John; on the East by Mt. D' Or and the West by the sea

Location of Station

Brizan Community Centre- upstairs

Polling Division No. J06

<u>Area</u>

Grenville Vale, from the boundary of the New Hampshire River Bridge travelling Southwards along Grenville Vale Road to the large silk cotton tree under the "kayear" and including Mt. D' Or and Richmond.

Location of Station

St. Luke's Anglican Church

Polling Division No. J07

Area

Grand mal, starting at Breadfruit corner to Moliniere Bridge travelling northwards along the Western Main Road and including both sides of the Mt. Moritz Main Road form "One Time" housed to the junction with the Western Main Road

Location of Station

Willis Community Centre

10. Constituency of St. George South East (K)

Polling Division No. K01

<u>Area</u>

The area comprising the houses on the left side of the road from White Gun through Lowther's Lane through Paddock to the Mt. Edgecombe Road and including those souses on the left side of the Mt. Edgecombe Road travelling in the direction from the Springs Main Road

Location of Station

Anglican High School (top)

Polling Division No. K02

<u>Area</u>

From Mt. Edgecombe Road including all houses on the right side of Mt. Edgecombe

Road thence travelling in a direction from the Springs Main Road to the Cliff at Woburn taking all on the left side of the road

Location of Station

Springs Open Bible Church

Polling Division No. K03

Area

Area including the houses on the left hand side of the public main road travelling from St. George's to Grenville from the Woburn Cliff to the Calivigny Bridge, (Chemin River) and including the area known as Confer

Location of Station

Calivigny Community Center

Polling Division No. K04

Area

The area including those houses on the left side of the road travelling from Grenville to St. George from the Park Bridge to Mardigras Gap including Corbeau Town, Morne Delice Road, Mt. Airy and Roebuck

Location of Station

- St. Paul's Anglican Church and
- St. Paul's Anglican Pre-School

Polling Division No. K05

<u>Area</u>

The area including the houses on the left hand side of the road form Mardigras Gap to White Gun including the area known as the Bocas

Location of Station

Bethel Methodist Church Hall

Polling Division No. K06

Area

The area between Confer and Morne Delice and Lower La Borie including Hope Vale

Location of Station

Mr. Stephen Gellineau's Shop, Hope Vale

Polling Division No. K07

<u>Area</u>

The area bounded by the St. Paul's Main Road to the North, Morne Jaloux (Ravine) to the West, Mt. Airy to the East and Hope Vale to the South, including La Borie

Location of Station

La Borie Community Centre

Polling Division No. K08

<u>Area</u>

The area bounded by Samuel Evelyn's Mill to the North, the Calivigny Gospel Hall and Cocoa Road to the South and Hope Vale and Confer to the East, including Marian

Location of Station

Marian Multipurpose Centre

Polling Division No. K09

<u>Area</u>

Richmond Hill Government Institutions including the Prison, the Richmond Home and the quarters of all Government Officers in this area whether or not connected with the said Institution and including also Creighton and all other residences erected in the area since the last division

Location of Station

NADMA Building, Richmond Hill

Polling Division No. K10

<u>Area</u>

Morne Jaloux along the Morne Jaloux ridge from Richmond Hill to the Woburn Cliff on both sides of the road to include all the houses above Samuel Evelyn's Mill

Location of Station

Morne Jaloux R.C. School

11. Constituency of St. George South (L)

Polling Division No. L01

Area

All of Paddock on the right from the Reno Cinema and continuing along the Springs main road taking all the houses on the right up to Mt. Edgecombe junction (Spring Hill) then along the Chichester road into Dixie and then on to Jean Anglais, then on the Belmont onto the Old Islander Gap, (by the Traffic Lights). Then on to the Lagoon road and back to Reno Cinema.

Location of Station

South St. George Government School, St. George

Polling Division No. L02

<u>Area</u>

All on the right of Springs road form Mt. Edgecombe junction (Spring Hill) to the junction of the road leading to Café road taking in all the houses on both sides of the Café road right up to the ridge in boundary with Golf lands

Location of Station

Springs Child Development Centre

Polling Division No. L03

<u>Area</u>

From Café junction to the Cliff taking in all on the right, including the Woodlands Villages and all of Lower Woburn

Location of Station

Woburn Community Centre

Polling Division No. L04

<u>Area</u>

From the Cliff, the whole of Upper Woburn, including Welcome, and all along the right of the Calivigny road to the boundary with St. David's to include all of Calivigny, Fort Jeudy, Hill Top, Samuel's Avenue and Mauchette

Location of Station

Woburn Methodist Church

Polling Division No. L05

Area

From the Old Islander Hotel Gap on both sides of the Belmont/Grand Anse; main road right on to Golf Course Gap; thence up the Golf Course road taking in all on the left up to that part of Golf Lands right on to the boundary with Jean Anglais

Location of Station

The Church of Jesus Christ of Latter Day Saints

Polling Division No. L06

<u>Area</u>

All the houses on the right of the Golf Courses road and that part of Golf Lands; from Golf Course Gap on both sides continuing along the Grand Anse main road right on to the Old Sugar Mill to include the areas of Mont Toute on the Food Fair side, all of Morne Rouge, Quarantine and the Limes

Location of Station

School for Special Education, The Limes

Polling Division No. L07

Area

All of Grand Anse Valley form the Old Sugar Mill going towards Woodlands right on to the bridge by the water pump; and including Mr. Hartman, Grand Anse Valley, Mont Toute (on the Old Sugar Mill side) and the whole of Lance Aux Epines

Location of Station

Sandino Block Plant

Polling Division No. L08

All of the Grand Anse Housing Scheme, Frequente, True Blue, Calliste and Point Salines

Location of Station

Calliste Government School

12. Constituency of St. John Polling Division No. M01

(M)

<u>Area</u>

The portion of the town of Gouyave (known as Charlotte Town) lying on the South of the Gouyave River and extending to Cornet's Walk and the southern town boundary excluding Douglaston Estate

Location of Station

St. John's Anglican School

Polling Division No. M02

<u>Area</u>

That portion of the town of Gouyave (known as Duncan's Town) lying to the North of Gouyave River and extending to the South of Chapel Lane and embracing that part of the town of Ottley Lane

Location of Station

St. John's R.C School, Pre-School Dept.

Polling Division No. M03

<u>Area</u>

The remainder of Duncan's Town North of Chapel Lane West of Ottley Land and including part of Maran and Gouyave Estate

Location of Station

Gouyave Methodist Church

Polling Division No. M04

<u>Area</u>

The area comprising the whole of Mon Plaisir and all that portion of Grand Roy lying to the South of the Grand Roy River extending North to La Poterie and Palmiste Estate and extending South to the Marigot Dry River (North of the rock known as two sisters)

Location of Station

Grand Roy Government School

Polling Division No. M05

<u>Area</u>

Black Bay Estate with the portion of Concord Byway Section I. That portion of Concord lying east of the main road from Concord Byway Section, Belvoir and Woodford Estate also east of the main road and extending to the southern parish boundary. That portion of Concord lying south of Concord River and West of the main road with Cotton Baillie and portion of Woodford Estate west of the main road extending to the southern parish boundary

Location of Station

Concord Government School

Polling Division No. M06

Location of Station
Florida Medical Station

Polling Division No. M07

<u>Area</u>	<u>Location of Station</u>
All of Brothers' Estate, Gouyave Estate, lying to the south of the Gouyave River with Loretto, Waterloo, the Cottage and Rosemount	Cocoa Grove Community Centre

Polling Division No. M08

<u>Area</u>	Location of Station
All of Mt. Granby, Mt. Nesbit and	
Douglaston	Mt. Nesbit Community Centre

Polling Division No. M09

Area	Location of Station
Ellington (otherwise called Reneton) Mt. Elson, St. Mary's, Paradise, Chadeau, and Belvedere Estate to the eastern parish boundary	Clozier Community Centre

13. Constituency of St. Mark (N)

Polling Division No. N01

Area

From the adjoining portion of land in the Parish of St. John which begins from the mouth of the Sarah Hall River (Lyvre Curk River) along its south banks by an imaginary line to the stone pillar on Mt. Cenis Mountains and part of the Cenis range on the East. On the West bounded by the sea continuing up North as far as Gross Point including Maran Village, Maran River and the Lower Section of parish of St. Mark

Location of Station

Maran Community Centre

Polling Division No. N02

Area

Bounded by the sea on the West and by an imaginary line through Gross Point and continuing along the North boundary of polling District No. 1, the mountain range on the east, marks the southern boundary. From the south boundary to north through Nettle Point, Belview, L'Esperance, Mt. Edge Combe and to the mountain range including part of Mt. St. Catherine on East and to the North boundary by Diamond Street. The Diamond Street boundary extends to the East by an imaginary line to the source of the Saumache River and beyond to the mountain range. The sea forms the West boundary from Gross Point up to Diamond Street and includes Lower Victoria, Tufton Hall, Diamond Estate, the Villa, Bonair Village, Bocage, Phillipines and La Resource Village

Location of Station

Victoria Pre-Primary School, Bonair

Polling Division No. N03

Area

From the Northern section of Diamond Street boundary of No. 2 through the upper section of Victoria from Diamond Street on the South to the town boundary mark at the South beginning of Coast Guard Village. From the sea on the West through upper Victoria, Fair Field, New Gardens, part of Diamond Estate, Belair Estate, Mt. Nelson to the St. Mark mountain range, on the East.

Location of Station

Victoria Hotel

Polling Division No. N04

<u>Area</u>

From the sea on the West through the lower section of Coast Guard Village from the town boundary with No. 3, by an imaginary line eastward through Belmont Estate, Mt. Stanhope to the St. Mark's mountain range on the east. From the boundary mark with Coast Guard Village and including Coast Guard, River Salle, Bamboo, Waltham, Waltham Village, Waltham Estate, to Crayfish Bay on the North, along Little Crayfish River to its source on the Mark's mountain range on the East

Location of Station

St. Mark's Secondary School

Polling Division No. N05

<u>Area</u>

From the sea and Crayfish Bay on the West through Little Crayfish River and its source at the South and the North Boundary of No. 4 and proceeding North to Duquesne River through Non Pariel, Duquesne Point, Duquesne Bay, Industry, Duquesne by imaginary line from Duquesne bounding Diego Piece and Union on the East and South East and to a part of Little Crayfish River on the So

Location of Station

Mrs. Nella De Allie's Residence, Duquesne

Polling Division No. N06

<u>Area</u>

From the imaginary line separating District No. 5 on the East and proceeding North to Duquesne River and bounding part of Union, part of Samaritan, Diego piece, Fountain to Castle Hill and the St. Mark's mountains on South together with the source of Little Crayfish River and bounded on the East by that part of Duquesne River at its source in the St. Mark's mountains

Location of Station

Samaritan Presbyterian School

14. Constituency of St. Patrick East (P)

Polling Division No. P01

Area

From the junction of the Poyntzfield/Belmont Estate proceed westward along the parish boundary with St. Andrew to the St. John Bridge; continue along the lower Peggy's Whim road (near the St. Mary's Anglican Church). Take the Belmont/Morne Fendue main road and continue to its junction with the St. Patrick's third class road, turn right and proceed to a point where the Belmont Estate adjoins the Mt. Rose Estate, turn right and proceed in an imaginary straight line through Observatory to the point of commencement taking everything on the right

Location of Station

Hermitage Government School

Polling Division No. P02

<u>Area</u>

Commence at the mouth of the River Antoine and proceed westward along the parish boundary to the point where Poyntzfield Estate adjoins Belmont Estate. Turn right taking an imaginary line up to the St. Patrick's third class road; turn right into Mt. Rose. Take Mt. Rose to its Boundary with the River Salle Land Settlement

Location of Station

Mt. Rose SDA School

Polling Division No. P03

Area Location of Station La Taste, River Salle and Chambord including part of Plains -South of the Plains Bridge Location of Station River Sallee Government School

Polling Division No. P04

<u>Area</u>

Commencing at the junction of the St. Patrick third class road leading into Mt. Rose, turn right and continue along the Belmont/Morne Fendue main road to the junction near the Morne Fendue bridge. Taking all on the right to include part of Morne Fendue south of the bridge, Snell Hall, Belvedere and High Gate.

Location of Station

New Testament Church, Morne Fendue

Polling Division No. P05

<u>Area</u>

Commencing at the Morne Fendue bridge proceed north to the Madeys bridge; take all on the right including Rose Hill, Cedars, Morne Fendue, (north of the bridge), and Plains (north of the Plains bridge)

Location of Station

St. Ann's Pre-Primary School

Polling Division No. P06

<u>Area</u>

Starting at the Madeys bridge proceed along the St. Patrick's main road through Sauteurs Town to Marli thence along Mt.Rodney third class road to the Mt. Craven Bridge where the little St. Patrick's river intersects the said road, and thence northwards along the said river to the sea in Sauteurs Bay. This constituency includes the Islets adjacent to the coast of the Parish of St. Patrick including Isle de Ronde

Location of Station

St. Patrick's Anglican School

15. Constituency of St. Patrick West (R)

Polling Division No. R01

<u>Area</u>

All on the left of the main road from St. John's Bridge northwards to the top of GruGru Bailey Hill near to the Mt. Rich Waterworks including Peggy's Whim and Upper Hermitage

Location of Station

Hermitage Medical Station

Polling Division No. R02

<u>Area</u>

From GruGru Bailey to Snell Hall junction including Mt. Reuil. Mt. Rich, Blair Athol and part of Snell Hall form Snell Hall junction

Location of Station

Mt. Rich Pre-Primary School

Polling Division No. R03

<u>Area</u>

From Snell Hall junction along the main road to the La Fortune bridge all on the left including the lower part of Snell Hall and part of Madeys up La Mode, Celeste and Upper Marli

Location of Station

T.A. Marryshow Community College, Sauteurs

Polling Division No. R04

Area

From the La Fortune bridge northwards to the end of the Eastern boundary of the constituency taking all on the left including part of Sauteurs Town up to Upper Marli

Location of Station

St. Patrick R. C. School

Polling Division No. R05

Area	Location of Station
Upper Marli, La Mode and Celeste	
	Mac Donald College

Polling Division No. R06

<u>Area</u>	Location of Station
Mt. Rodney and Mt. Craven	Fond Community Centre

Polling Division No. R07

<u>Area</u>	Location of Station
Prospect, Mt. Williams, De Silles, Darvey and Mt. Alexander	Mt. Alexander Pentecostal Church, Prospect

Polling Division No. R08

Area Chantimelle and Duquesne lands east of the junction of Chantimelle fourth class road with Duquesne second class road on Duquesne land Location of Station Chantimelle R.C School

Polling Division No. R09

<u>Area</u>	Location of Station
Duquesne land west of the junction of the Chantimelle fourth class road with Duquesne second class road on Duquesne land and Samaritan; also Red Mud, Malignon, Mormon Hill and Ellington	Presbyterian Church Hall, Samaritan

Appendix D

Nomination Report

·		
Constituency	Candidates	Party
Carriacou and Petite Martinique	Tevin Camilloh Andrews Kindra Maturine-Stewart Kerry Velon Simmons	NDC NNP TPP
St. Andrew South East	Patrick E. Simmons Emmalin Pierre	NDC NNP
St. Andrew South West	John Richard Arnold Fletcher Sylvester Quarless Yolande Bain-Horsford	Independent NDC NNP
St. Andrew North East	Terry Glenroy Hillaire Kate Skeeter Lewis	NDC NNP
St. Andrew North West	Phillip Reginald Alexander Delma Cherry-Ann Thomas	NDC NNP
St. David	Adrian Augustine Thomas Oliver Thomas Joseph Junior M. Francis Joslyn Raphael Whiteman	NDC NNP GRP Independent
Town of St. George	Claudette Joseph Peter David Venescia Christine Francis- Banfield	NDC NNP TLP
St. George North East	V. Nazim Burke Tobias Clement Earl Joseph Maitland Martin Washington Edwards Basil Williams	NDC NNP GEM GRP TPP
St. George North West	Ali Anthony Brian Dowden Keith Claudius Mitchell Oswald Roger Peter	NDC NNP GUPM
St. George South East	Franka E. R. Alexis-Bernardine Gregory Clarence Bowen Rosemarie Rohilia Rajwant Dennyka Checkley Kevin Marlon B. Peterkin	NDC NNP GEM GRP TPP

St. George South	Philip Raymond Roberts Nickolas Tang Conway Steele Terrance A. C. Forrester Nyasha A. R. Paul	NDC NNP GPM GRP
St. John	George Anthony Edward Vincent Alvin Martin DaBreo	NDC NNP
St. Patrick East	Cecilia Ann John Pamela Moses Oral James Roberts	NDC NNP GRP
St. Patrick West	Joseph Andall Anthony Boatswain	NDC NNP

After the close of nomination today, forty-five (45) persons were nominated as candidates for the Elections of March 13, 2018 in Grenada Carriacou and Petite Martinique.

The National Democratic Congress (NDC) and the New National Party (NNP) nominated fifteen (15) candidates each.

Grenada Renaissance Party (GRP) nominated five (5) candidates.

The Progressive Party (TPP) nominated three (3) candidates.

Grenada Empowerment Movement (GEM) nominated two (2) candidates.

Grenada United Patriotic Movement (GUPM), The Liberal Party (TLP) and Grenada Progressive Movement (GPM) nominated one (1) candidate each.

While there were two (2) independent candidates.

Appendix E: Expenditure Report 2018

ELECTION OFFICERS	PERSONNEL	TOTAL
Returning Officers (Allowance)	15	13,500.00
Presiding Officers (Honorarium)	254	203,200.00
Poll Clerks (Honorarium)	254	152,400.00
Special Presiding Officers (Honorarium)	15	12,000.00
Special Poll Clerks (Police Voting) (Honorarium)	15	6,750.00
Marshals (Honorarium)	94	33,840.00
Election Clerks (Honorarium)	18	10,800.00
Data Entry Clerk	4	1,000.00
Overtime (Administrative Staff)	12	9,533.24
		443,023.24
Travel to Carriacou		
Accommodation		258.11
Meals		543.40
Tickets (Osprey Liines)		1,730.00
Supplies and Materials		
Office Supplies		21,352.77
Brokerage fee		75.00
Food		1,717.00
Communication Expenses		
Mobile Phone Charges		5,860.00
Postage		547.00
Rental Expenses		
Rental of Residential Property		6,930.00
Rental of Vehicles		4,180.00
Outsourcing and Other Services		
Outsourced services		20,468.13
Advertisement		26,284.51
GRAND TOTAL		\$532,969.1